



US00D466629S

(12) **United States Design Patent**
Phillips

(10) **Patent No.:** **US D466,629 S**

(45) **Date of Patent:** **** Dec. 3, 2002**

(54) **SHINGLE**

(75) Inventor: **John D. Phillips**, Pataskala, OH (US)

(73) Assignee: **Owens Corning Fiberglas Technology, Inc.**, Summit, IL (US)

(**) Term: **14 Years**

(21) Appl. No.: **29/121,010**

(22) Filed: **Mar. 30, 2000**

Related U.S. Application Data

(62) Division of application No. 29/092,956, filed on Aug. 31, 1998, now Pat. No. Des. 435,671.

(51) **LOC (7) Cl.** **25-01**

(52) **U.S. Cl.** **D25/139**

(58) **Field of Search** D25/139; 52/518, 52/554, 557, 559

(56) **References Cited**

U.S. PATENT DOCUMENTS

1,256,508 A	2/1918	Becker
1,295,360 A	2/1919	Overbury
1,345,627 A	7/1920	Overbury
1,898,989 A	2/1933	Harshberger
1,911,014 A	5/1933	Cowan
2,196,847 A	4/1940	Austin
3,407,357 A	10/1968	Shaw
3,919,823 A	11/1975	Bradley
4,274,243 A	6/1981	Corbin et al.
D300,257 S	3/1989	Stahl
D309,027 S	7/1990	Noone et al.
D313,278 S	12/1990	Noone
5,195,290 A	3/1993	Hulett

(List continued on next page.)

FOREIGN PATENT DOCUMENTS

CA	66183	6/1990
CA	38260	3/1991
CA	68259	3/1991

Primary Examiner—Doris Clark

(74) *Attorney, Agent, or Firm*—Inger H. Eckert; James J. Dottavio

(57) **CLAIM**

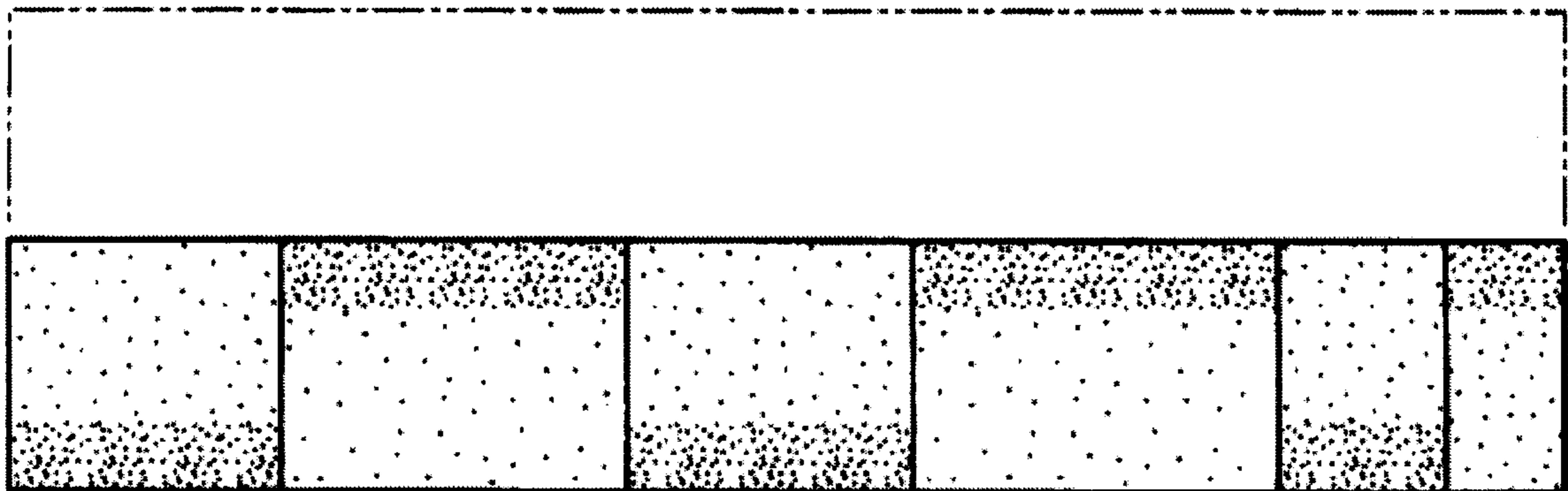
The ornamental design for a shingle, as shown and described.

DESCRIPTION

FIG. 1 is a front view of a laminated shingle of the invention; FIG. 2 is a front view of a second embodiment of a laminated shingle of the invention; FIG. 3 is a front view of a third embodiment of a laminated shingle of the invention; FIG. 4 is a front view of a fourth embodiment of a laminated shingle of the invention; FIG. 5 is a front view of a fifth embodiment of a laminated shingle of the invention; FIG. 6 is a front view of a sixth embodiment of a laminated shingle of the invention; FIG. 7 is a front view of a seventh embodiment of a laminated shingle of the invention; FIG. 8 is a front view of an eighth embodiment of a laminated shingle of the invention; FIG. 9 is a front view of a ninth embodiment of a laminated shingle of the invention; FIG. 10 is a front view of a tenth embodiment of a laminated shingle of the invention; FIG. 11 is a front view of an eleventh embodiment of a laminated shingle of the invention; FIG. 12 is a front view of a twelfth embodiment of a laminated shingle of the invention; FIG. 13 is an end view of the laminated shingle of FIGS. 1 through 12 with the other end view being a mirror image thereof and the top and bottom edges being substantially non-ornamental in design; and, FIG. 14 is a rear view of the laminated shingle of FIGS. 1 through 12.

The broken line in the figures showing the headlap section of the shingle is for illustrative purposes only and forms no part of the claimed design.

1 Claim, 7 Drawing Sheets



US D466,629 S

Page 2

U.S. PATENT DOCUMENTS

D336,347 S	6/1993	Hannah et al.	D369,421 S	4/1996	Kiik et al.
D340,294 S	10/1993	Hannah et al.	D375,563 S	11/1996	Hannah et al.
D343,911 S	2/1994	Hulett	D376,660 S	12/1996	Hannah et al.
5,375,387 A	12/1994	Davenport	5,611,186 A	3/1997	Weaver
5,405,647 A	4/1995	Grubka et al.	5,624,522 A	4/1997	Belt et al.
5,426,902 A	6/1995	Stahl et al.	D379,672 S	6/1997	Lamb et al.
5,488,807 A	2/1996	Terrenzio et al.	5,660,014 A	8/1997	Stahl et al.
			5,664,385 A	9/1997	Koschitzky
			5,666,776 A	9/1997	Weaver et al.

FIG. 1

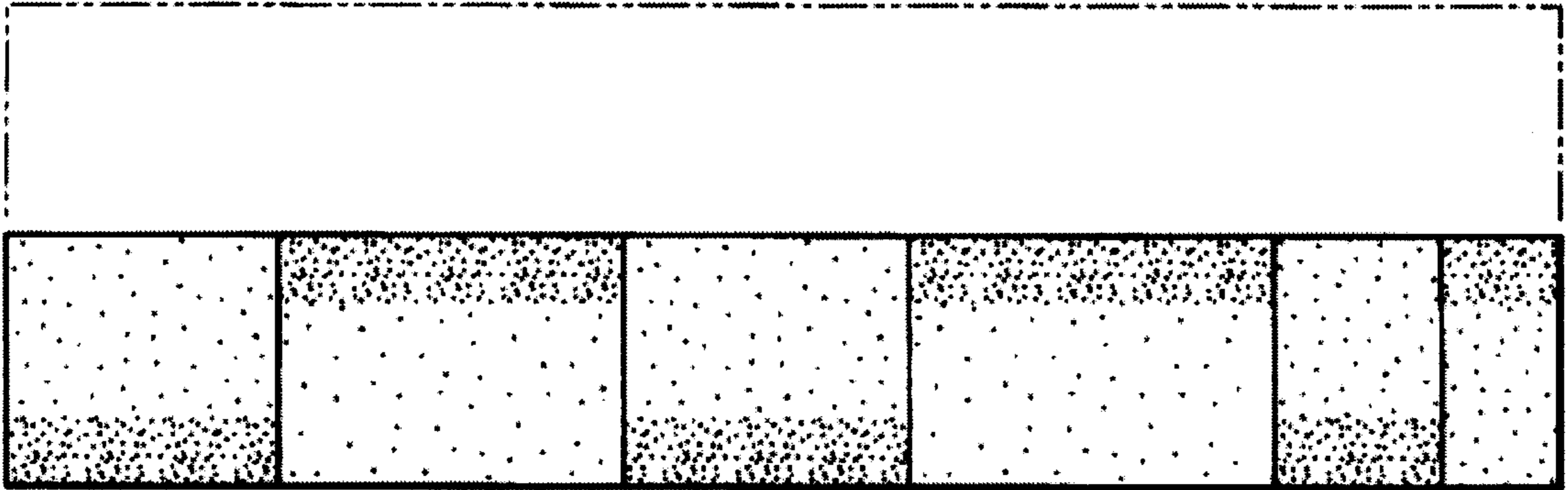


FIG. 2




FIG. 3




FIG. 4




FIG. 5




FIG. 6




FIG. 7

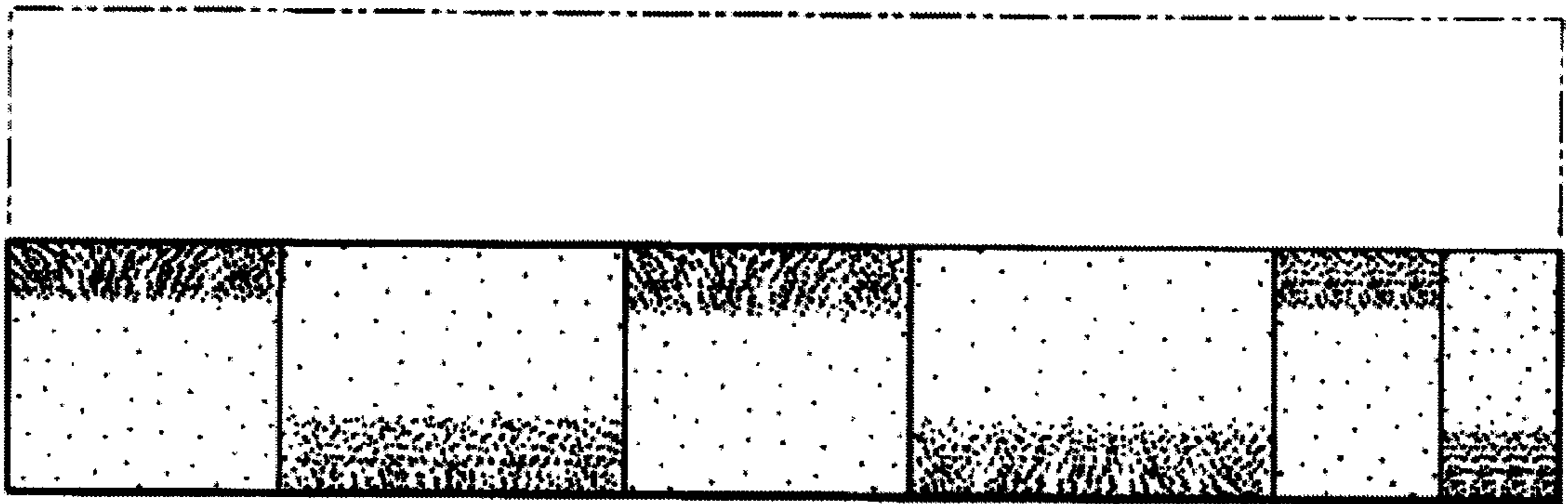


FIG. 8




FIG. 9




FIG. 10

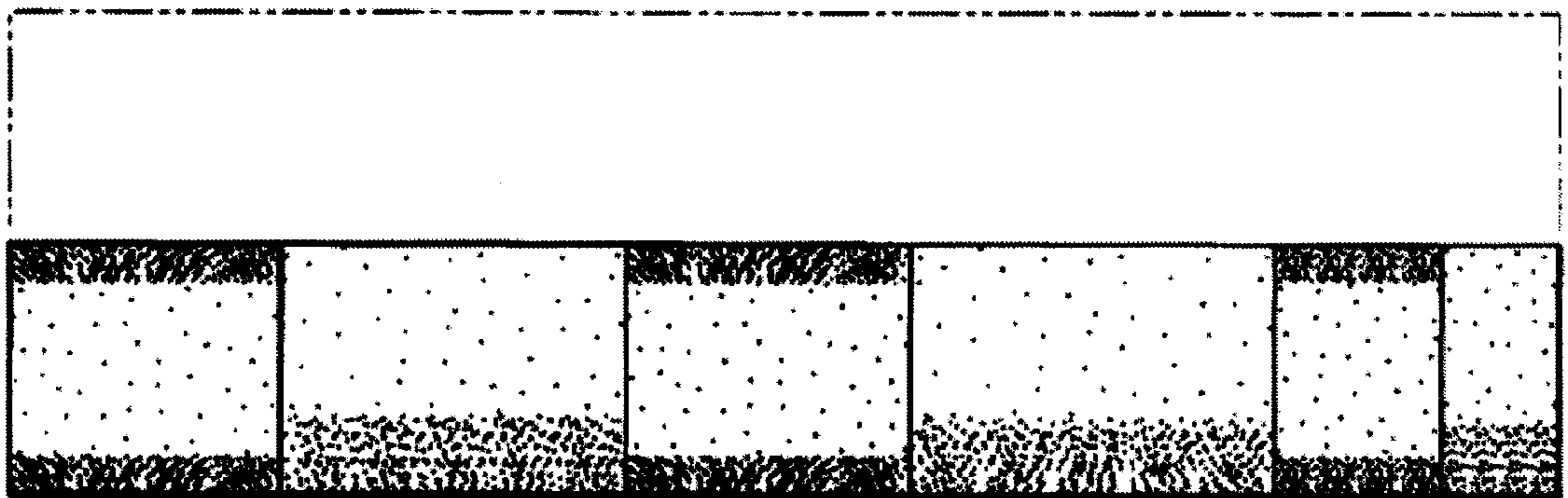


FIG. 11

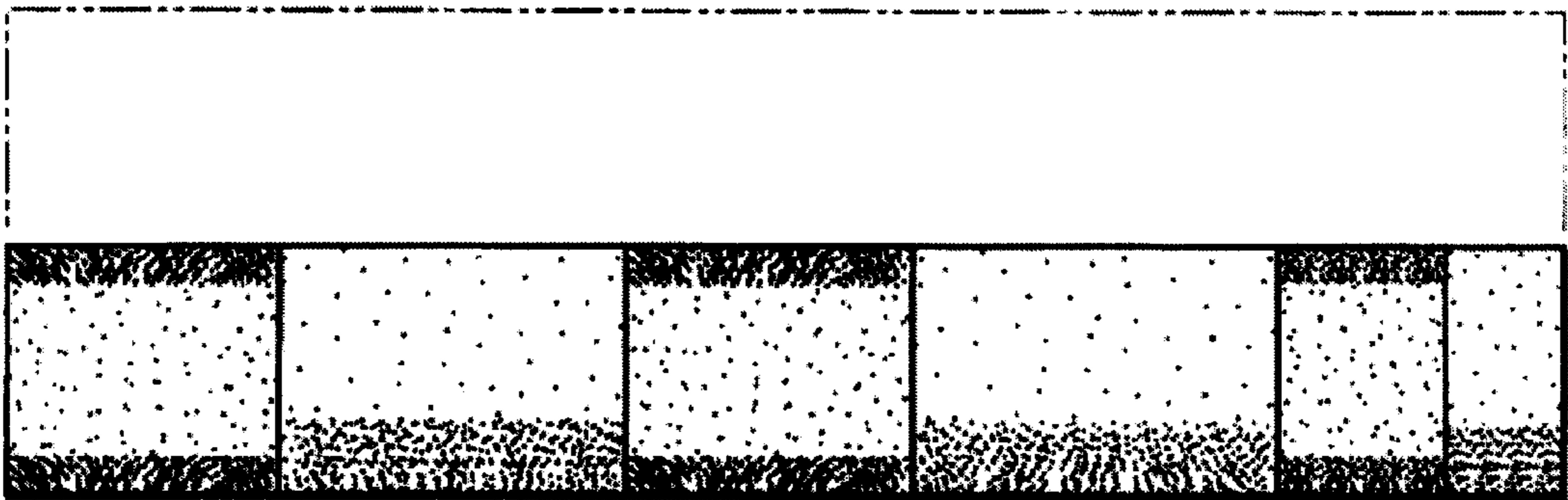


FIG. 12

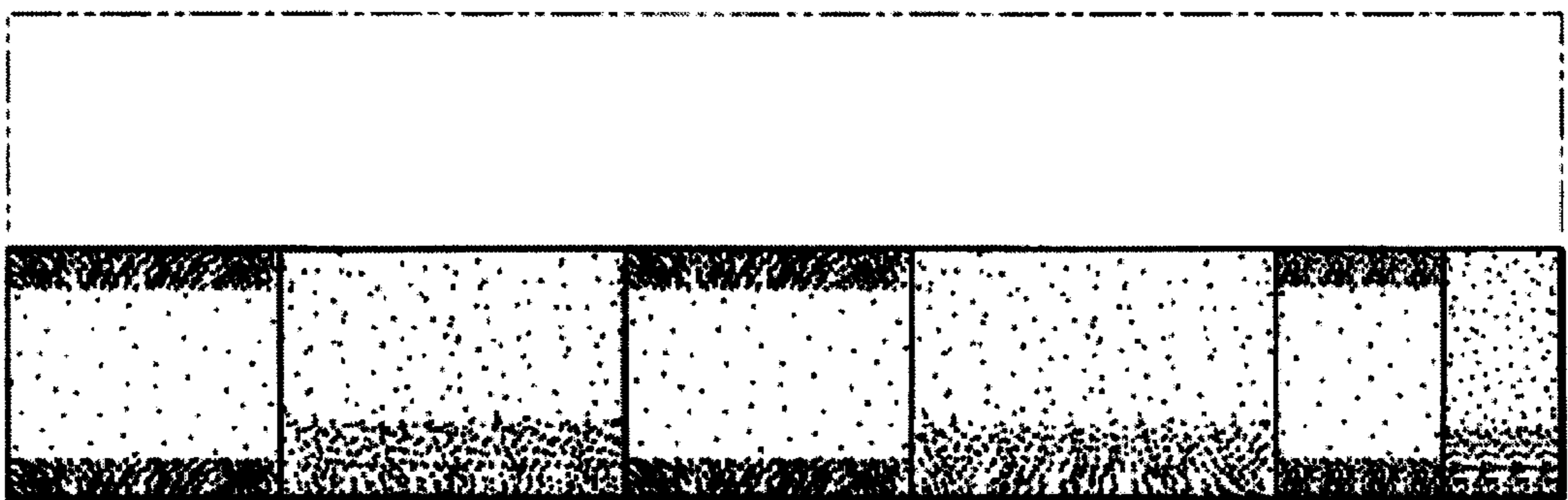



FIG. 13



FIG. 14



UNITED STATES PATENT AND TRADEMARK OFFICE
CERTIFICATE OF CORRECTION

PATENT NO. : Des. 466,629 S
DATED : December 3, 2002
INVENTOR(S) : Phillips, John D.

Page 1 of 1


It is certified that error appears in the above-identified patent and that said Letters Patent is hereby corrected as shown below:

Title page,

Item [54], should read -- **TAB PORTION OF A SHINGLE** -- instead of “**SHINGLE**”

Signed and Sealed this

Twenty-sixth Day of August, 2003

A handwritten signature in black ink, appearing to read "James E. Rogan", with a horizontal line drawn underneath it.

JAMES E. ROGAN
Director of the United States Patent and Trademark Office