



US00D465607S

(12) **United States Design Patent** (10) **Patent No.:** **US D465,607 S**
De'Armond et al. (45) **Date of Patent:** **** Nov. 12, 2002**

(54) **LIGHTING FIXTURE BACKPLATE**

(75) Inventors: **Robert De'Armond**, Temecula, CA (US); **Rolando Hidalgo**, Orange, CA (US)

(73) Assignee: **Minka Lighting, Inc.**, Corona, CA (US)

(**) Term: **14 Years**

(21) Appl. No.: **29/140,745**

(22) Filed: **Apr. 23, 2001**

(51) **LOC (7) Cl.** **26-99**

(52) **U.S. Cl.** **D26/142**

(58) **Field of Search** D26/80-92, 138, D26/142, 155; D6/350; 362/147, 382, 404, 457

(56) **References Cited**

U.S. PATENT DOCUMENTS

D427,715 S * 7/2000 Miranda D26/142

OTHER PUBLICATIONS

Item BC, Taiwan Lighting, p. 322, Aug. 1997.*

U.S. patent application Ser. No 29/140,747, Robert De'Armond et al., filed Apr. 2001.

U.S. patent application Ser. No. 29/140,770, Robert De'Armond et al., filed Apr. 2001.

Minka Lighting, Inc.; The Great Outdoors by Minka-Lavery Two Thousand; Jun. 21, 2000; pp. 10-11, 36-37, 46-47; Published in U.S.A.

Minka-Lighting, Inc.; The Great Outdoors collection of Outdoor Lighting Minka-Lavery; Jan. 29, 1999; p. 31; Published in U.S.A.

* cited by examiner

Primary Examiner—Jennifer Rivard

(74) *Attorney, Agent, or Firm*—Jenkins & Gilchrist, P.C.

(57) **CLAIM**

The ornamental design for the lighting fixture backplate, as shown and described.

DESCRIPTION

FIG. 1 is a side elevation view of the lighting fixture backplate in accordance with our design, illustrating the environment for the backplate;

FIG. 2 is a front elevation view of the lighting fixture backplate in accordance with our design;

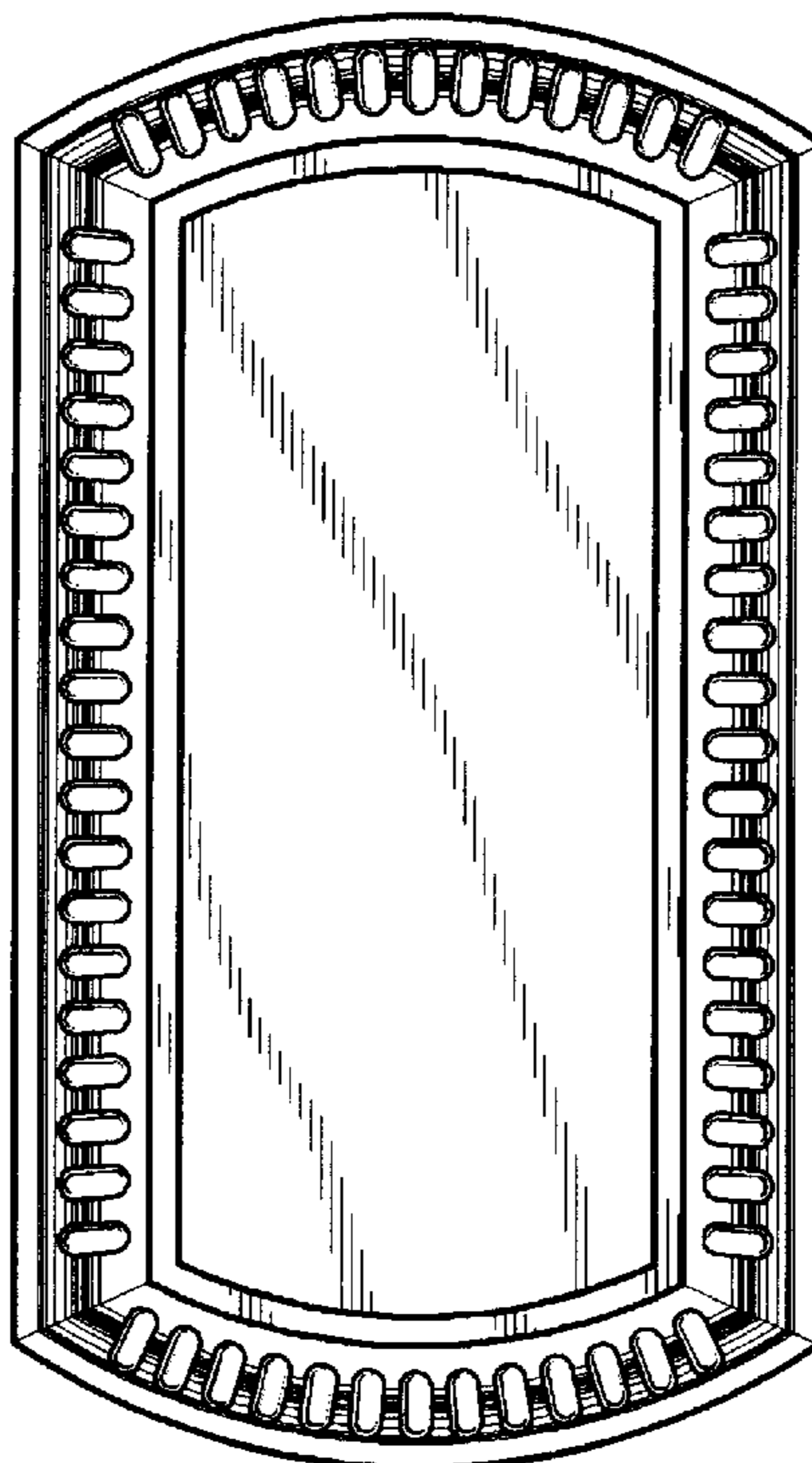
FIG. 3 is a side elevation view of the lighting fixture backplate in accordance with our design; and,

FIG. 4 illustrates the top plan view of the lighting fixture backplate in accordance with our design.

The right and left elevation views are symmetrical. the top and bottom plan views are symmetrical. The rear elevation view is unornamented and follows the contours of FIGS. 2, 3 and 4.

The broken line environmental showing is for illustrative purposes only and forms no part of the claimed design.

1 Claim, 2 Drawing Sheets



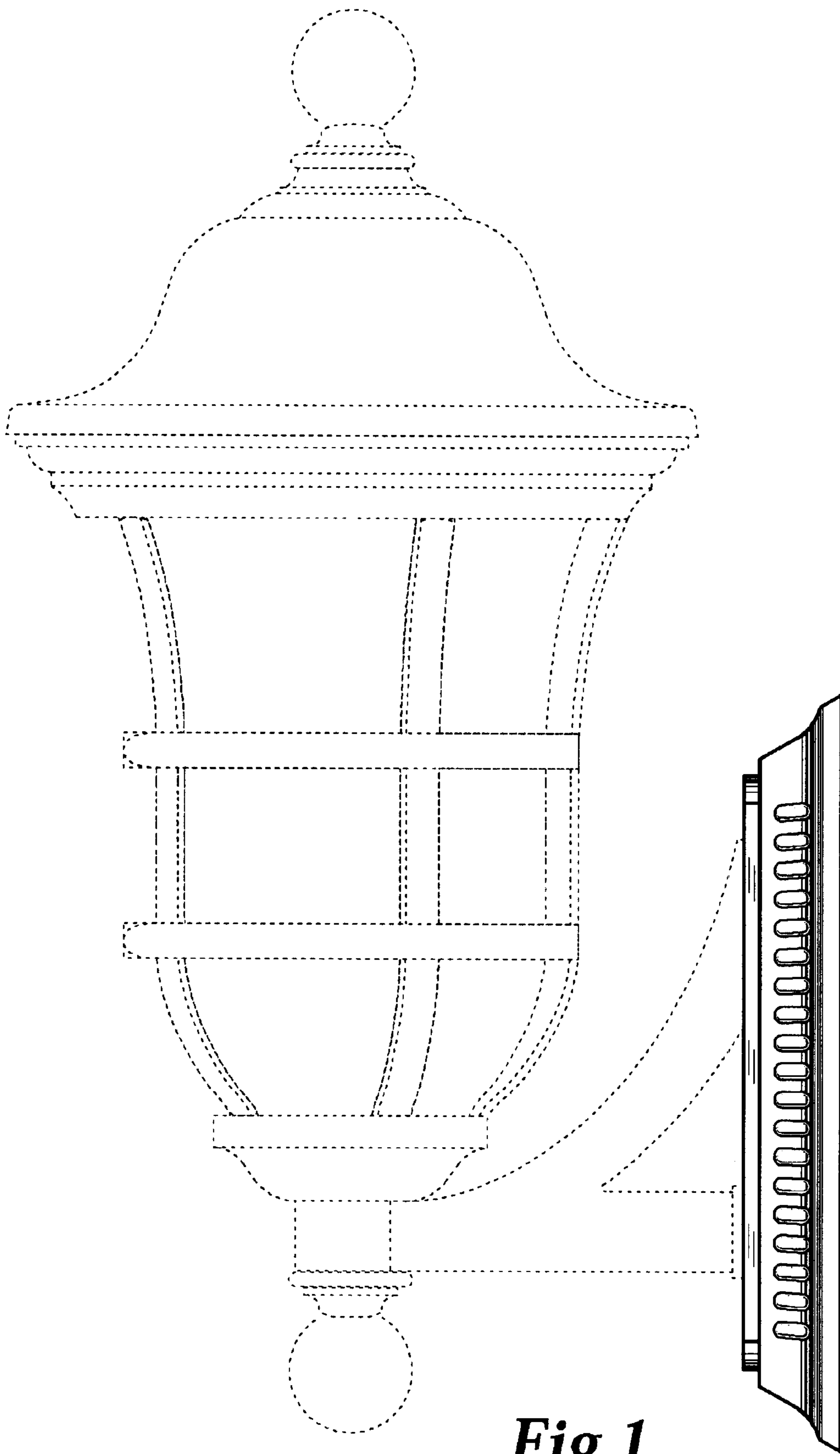


Fig. 1

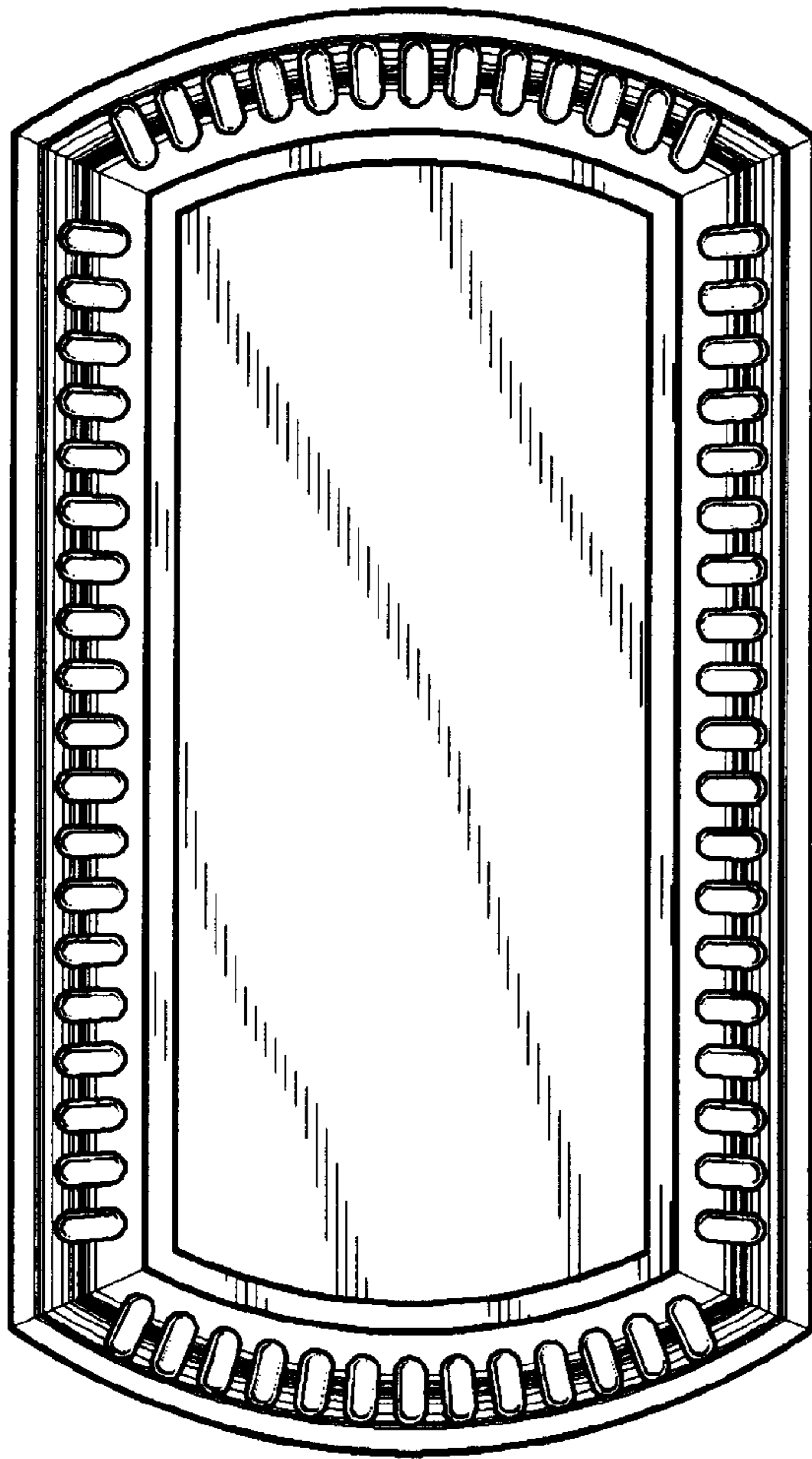


Fig. 2

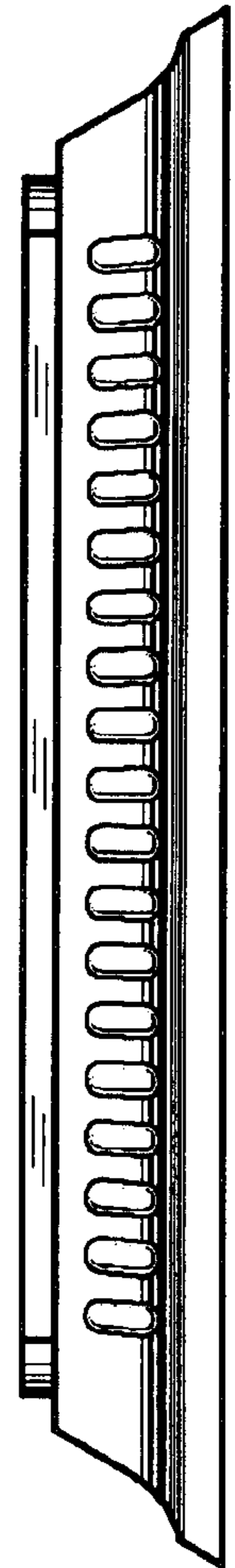


Fig. 3

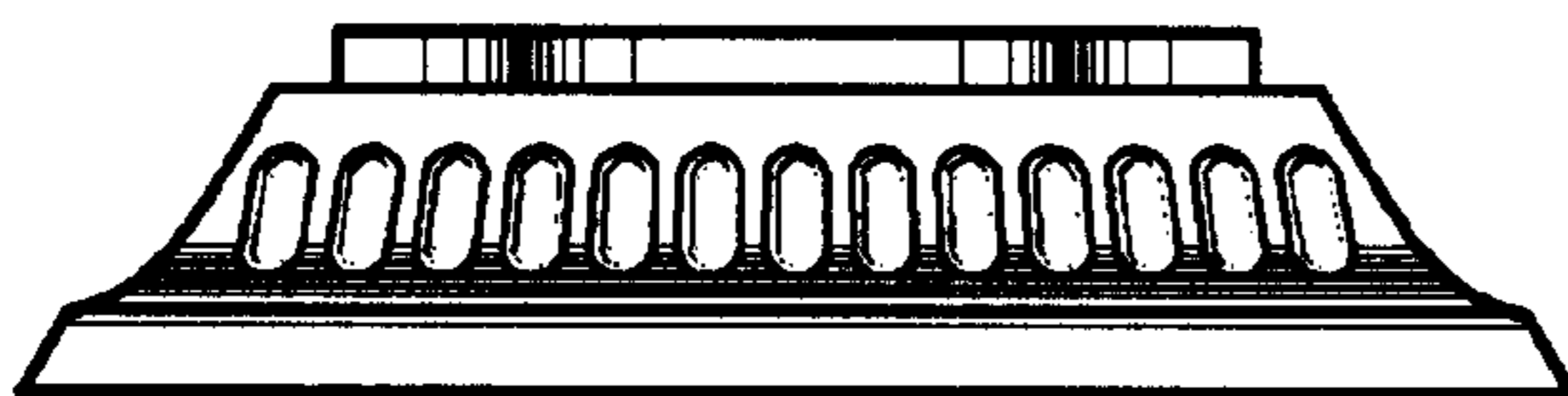


Fig. 4