



US00D464030S

(12) **United States Design Patent**
Fujimaki

(10) **Patent No.:** **US D464,030 S**

(45) **Date of Patent:** **** Oct. 8, 2002**

(54) **CONTROLLER FOR A HANDPIECE**

D429,220 S 8/2000 Fujimaki

D453,743 S * 2/2002 Ono D13/168

(75) Inventor: **Tetsuya Fujimaki, Saitama-ken (JP)**

FOREIGN PATENT DOCUMENTS

(73) Assignee: **Urawa Kogyo, Co., Ltd. (JP)**

JP 875918 5/1993

(**) Term: **14 Years**

* cited by examiner

(21) Appl. No.: **29/147,821**

Primary Examiner—Antoine Duval Davis

(22) Filed: **Sep. 6, 2001**

(74) *Attorney, Agent, or Firm*—Leydig, Voit & Mayer, Ltd.

(30) **Foreign Application Priority Data**

(57) **CLAIM**

May 25, 2001 (JP) 2001-015042

The ornamental design for a controller for a handpiece, as described and shown.

(51) **LOC (7) Cl.** **13-03**

DESCRIPTION

(52) **U.S. Cl.** **D13/168**

(58) **Field of Search** D13/168, 158,
D13/169, 170, 171, 174; 200/5 R-5 F,
61.27, 61.39, 61.46, 293-297, 302.1-302.3;
338/184, 197, 198, 200, 226

FIG. 1 is a front elevation view of a controller for a handpiece, showing my claimed design;
FIG. 2 is a rear elevation view thereof;
FIG. 3 is a left side elevation view thereof;
FIG. 4 is a right side elevation view thereof;
FIG. 5 is a plan view thereof; and,
FIG. 6 is a base view thereof.

(56) **References Cited**

U.S. PATENT DOCUMENTS

D428,856 S 8/2000 Fujimaki

1 Claim, 3 Drawing Sheets

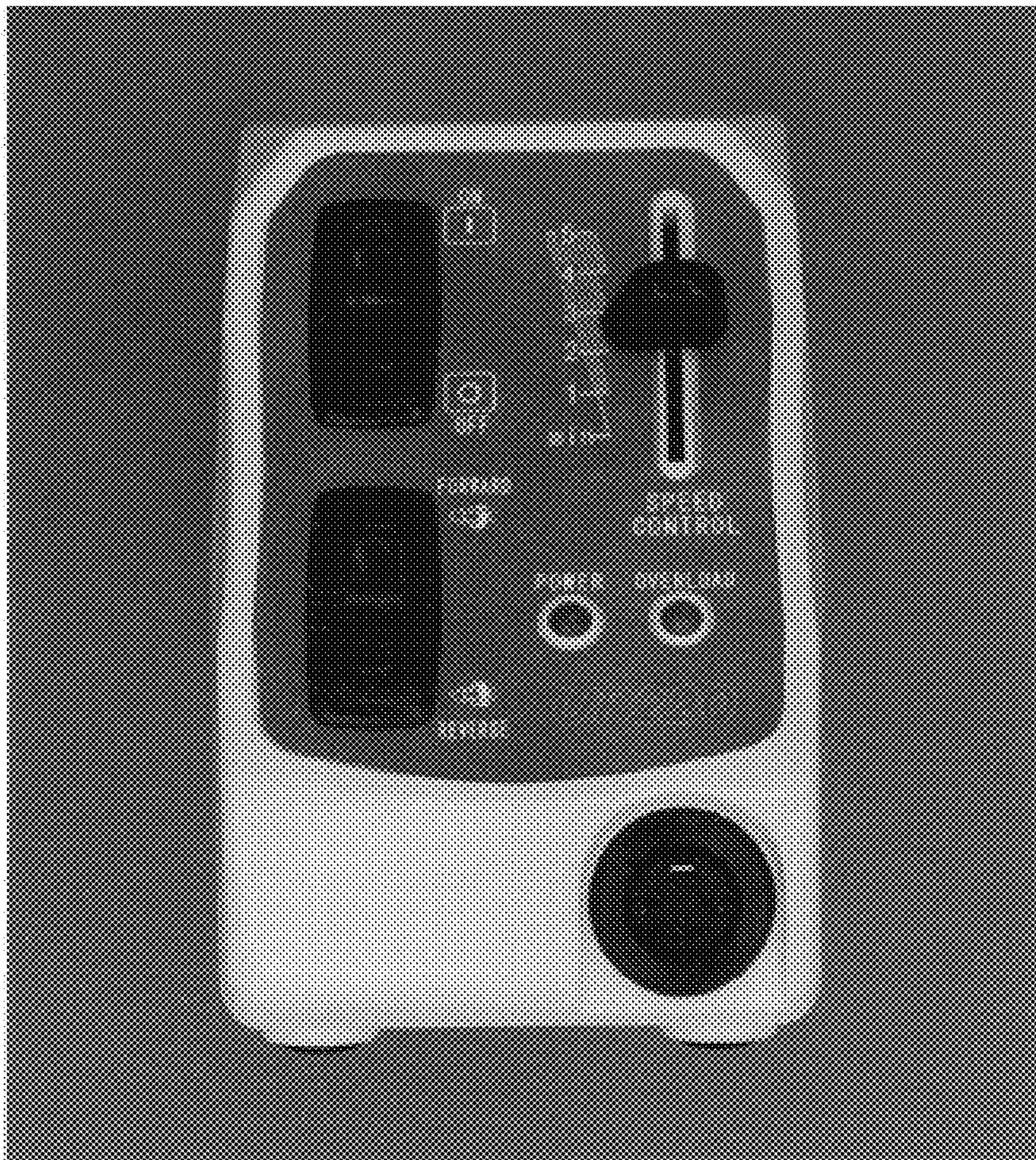


FIG.1

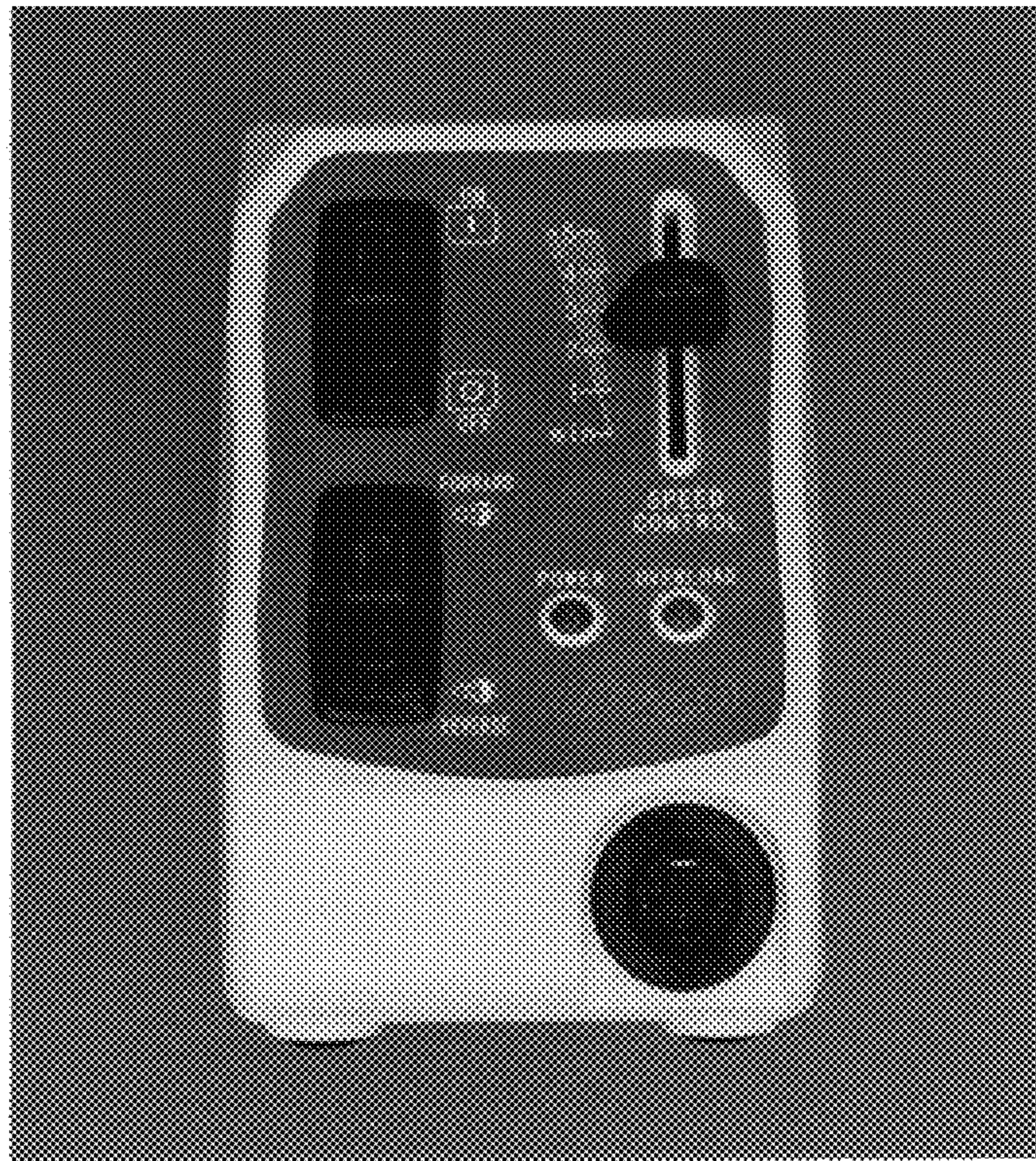


FIG.2




FIG.3




FIG.4




FIG.5

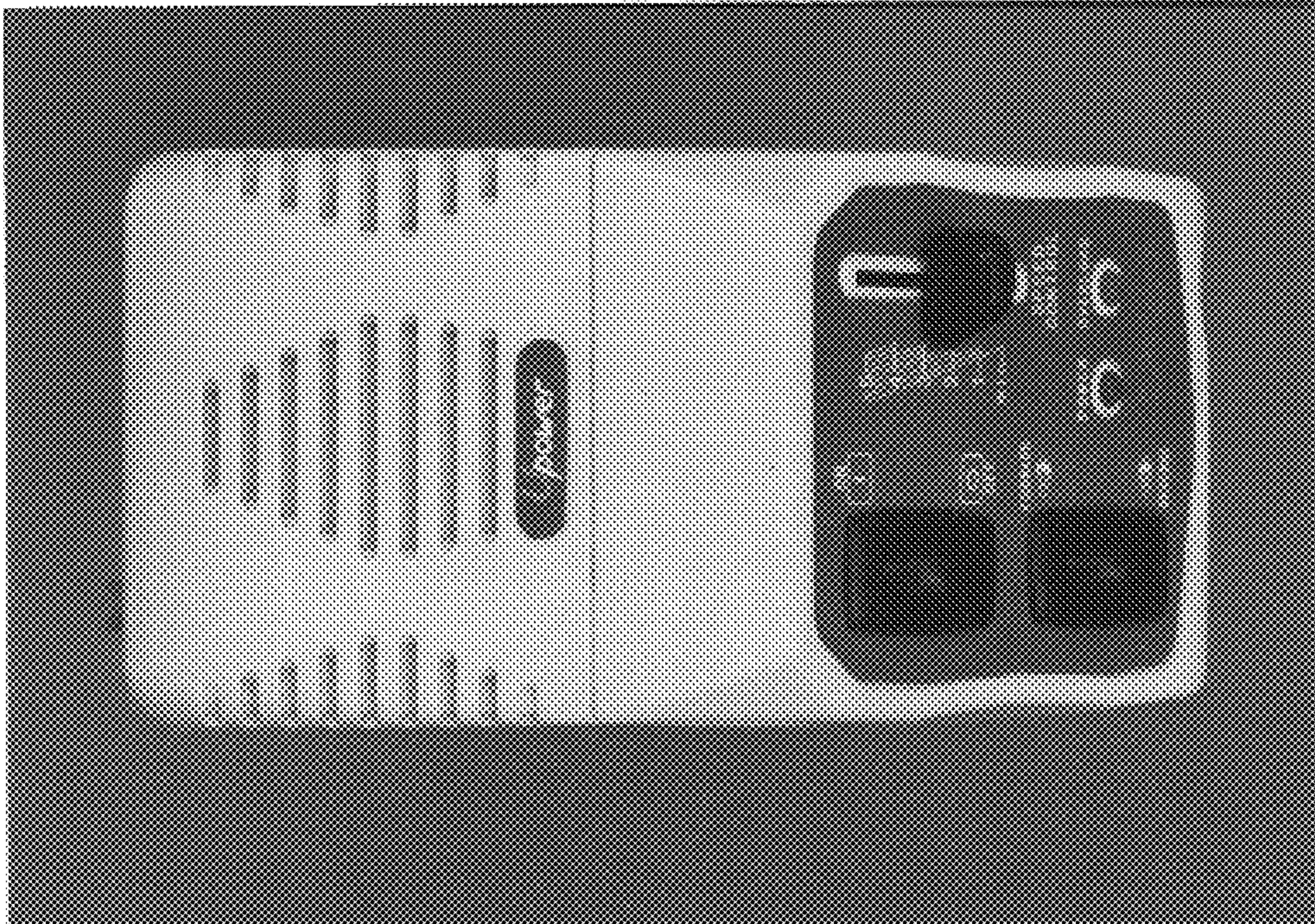


FIG.6

