



US00D463872S

(12) **United States Design Patent**
Frasher et al.

(10) **Patent No.:** **US D463,872 S**

(45) **Date of Patent:** **** Oct. 1, 2002**

(54) **LOWER TAILLIGHT TO AN AUTOMOBILE**

(75) Inventors: **Doug Frasher**, Newbury Park, CA (US); **Peter Horbury**, Göteborg (SE); **Carl-Inge Magnusson**, Surte (SE); **Andreas Nilsson**, Kungälv (SE)

(73) Assignee: **Ford Global Technologies, Inc.**, Dearborn, MI (US)

(**) Term: **14 Years**

(21) Appl. No.: **29/152,242**

(22) Filed: **Dec. 19, 2001**

(30) **Foreign Application Priority Data**

Jul. 4, 2001 (SE) 01-1116

(51) **LOC (7) Cl.** **26-06**

(52) **U.S. Cl.** **D26/28**

(58) **Field of Search** D26/28-36; 362/61, 362/80, 81, 82, 83, 83.4, 330-340

(56) **References Cited**

U.S. PATENT DOCUMENTS

D416,638 S * 11/1999 Horbury et al. D26/28

D450,141 S * 11/2001 Sacco et al. D26/28

D452,925 S * 1/2002 Papke et al. D26/28

D455,508 S * 4/2002 Sinkwitz D26/28

* cited by examiner

Primary Examiner—Marcus A. Jackson

(74) *Attorney, Agent, or Firm*—Young & Thompson

(57) **CLAIM**

The ornamental design for a lower taillight to an automobile, as shown.

DESCRIPTION

FIG. 1 is a front and left side perspective view of a lower taillight to an automobile, showing our new design;


FIG. 2 is a front and right side perspective view thereof;

FIG. 3 is a rear elevational view thereof;

FIG. 4 is a right side elevational view thereof; and,

FIG. 5 is a left side elevational view thereof.

1 Claim, 5 Drawing Sheets






FIG. 1

FIG. 2




FIG. 3




FIG. 4




FIG. 5

