



US00D462091S

(12) **United States Design Patent**
Lowder

(10) **Patent No.:** **US D462,091 S**

(45) **Date of Patent:** **** Aug. 27, 2002**

(54) **HOME PLATE MAGNET**

(75) **Inventor:** **Robert E. Lowder**, Zionsville, IN (US)

(73) **Assignee:** **Home Plate Designs, Inc.**, Zionsville, IN (US)

(**) **Term:** **14 Years**

(21) **Appl. No.:** **29/151,642**

(22) **Filed:** **Nov. 13, 2001**

(51) **LOC (7) Cl.** **19-02**

(52) **U.S. Cl.** **D19/90; D19/86**

(58) **Field of Search** D21/780; D8/349, D8/373, 382; D13/183; D19/65, 86, 90, 95, 91, 97, 100; 24/303; 248/206.5, 309.4, 683, 205.1, 467; 335/209, 285, 296, 302, 303; 473/499

(56) **References Cited**

U.S. PATENT DOCUMENTS

- 949,342 A * 2/1910 Pisel 473/499
- 2,122,266 A * 6/1938 Seys 473/499
- 3,124,501 A * 3/1964 Wist 335/285 X

- D199,128 S * 9/1964 Madsen D21/780
- 3,341,199 A * 9/1967 Madsen 473/499
- D290,471 S * 6/1987 Irie D19/90
- D343,166 S * 1/1994 Nanji D13/183
- D373,303 S * 9/1996 Bailey D8/373
- 6,016,910 A * 1/2000 Rodearmel 206/315.9
- 6,302,363 B1 * 10/2001 Olson et al. 248/206.5

* cited by examiner

Primary Examiner—Martie K. Holtje

(74) *Attorney, Agent, or Firm*—Brian T. Ster; Ice Miller

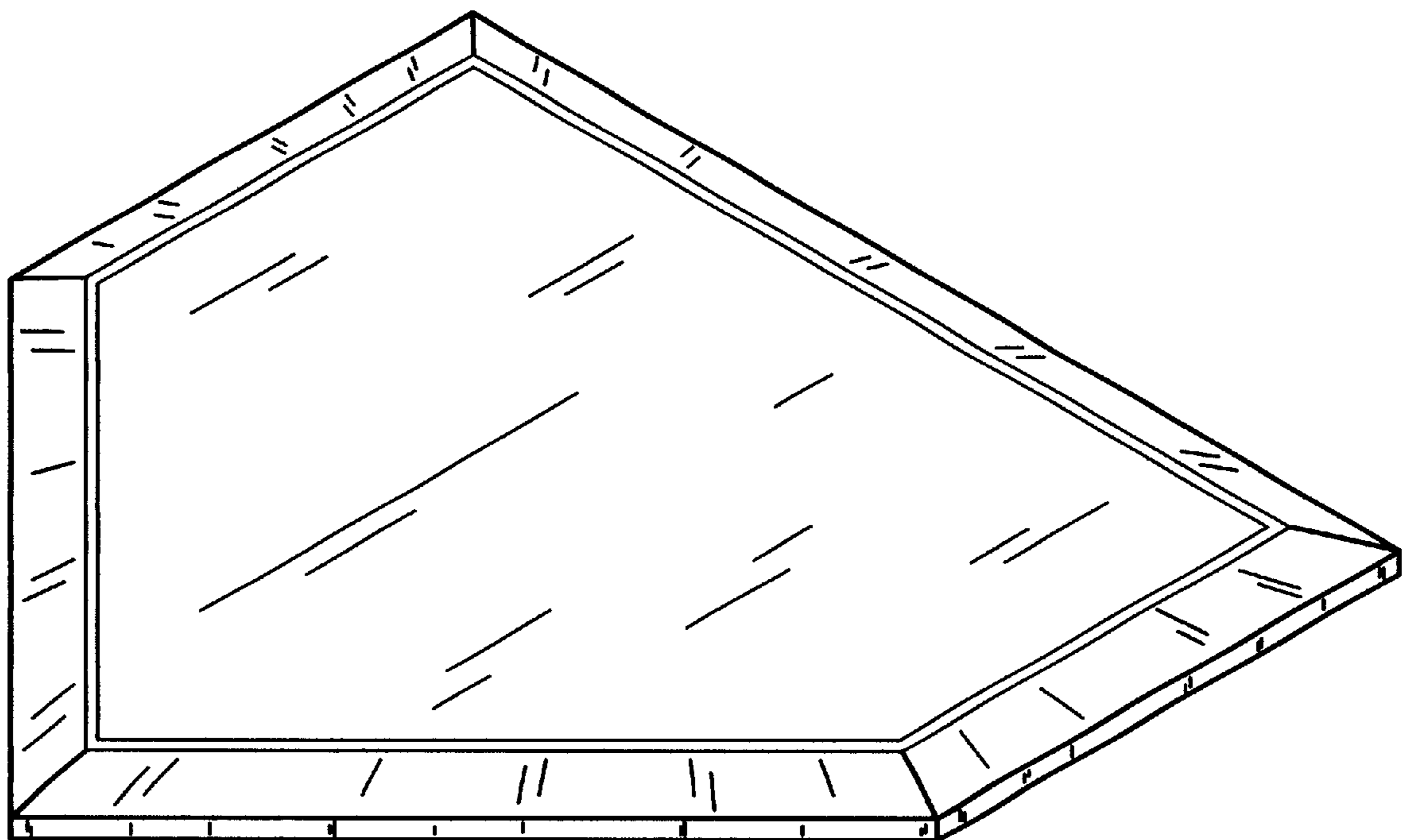
(57) **CLAIM**

The ornamental design for a home plate magnet, as shown and described.

DESCRIPTION

FIG. 1 is a front perspective view of a home plate magnet; FIG. 2 is a top view thereof; FIG. 3 is a bottom view thereof; FIG. 4 is a rear view thereof; and, FIG. 5 is a left side view thereof; the view from the opposite side being a mirror image.

1 Claim, 2 Drawing Sheets



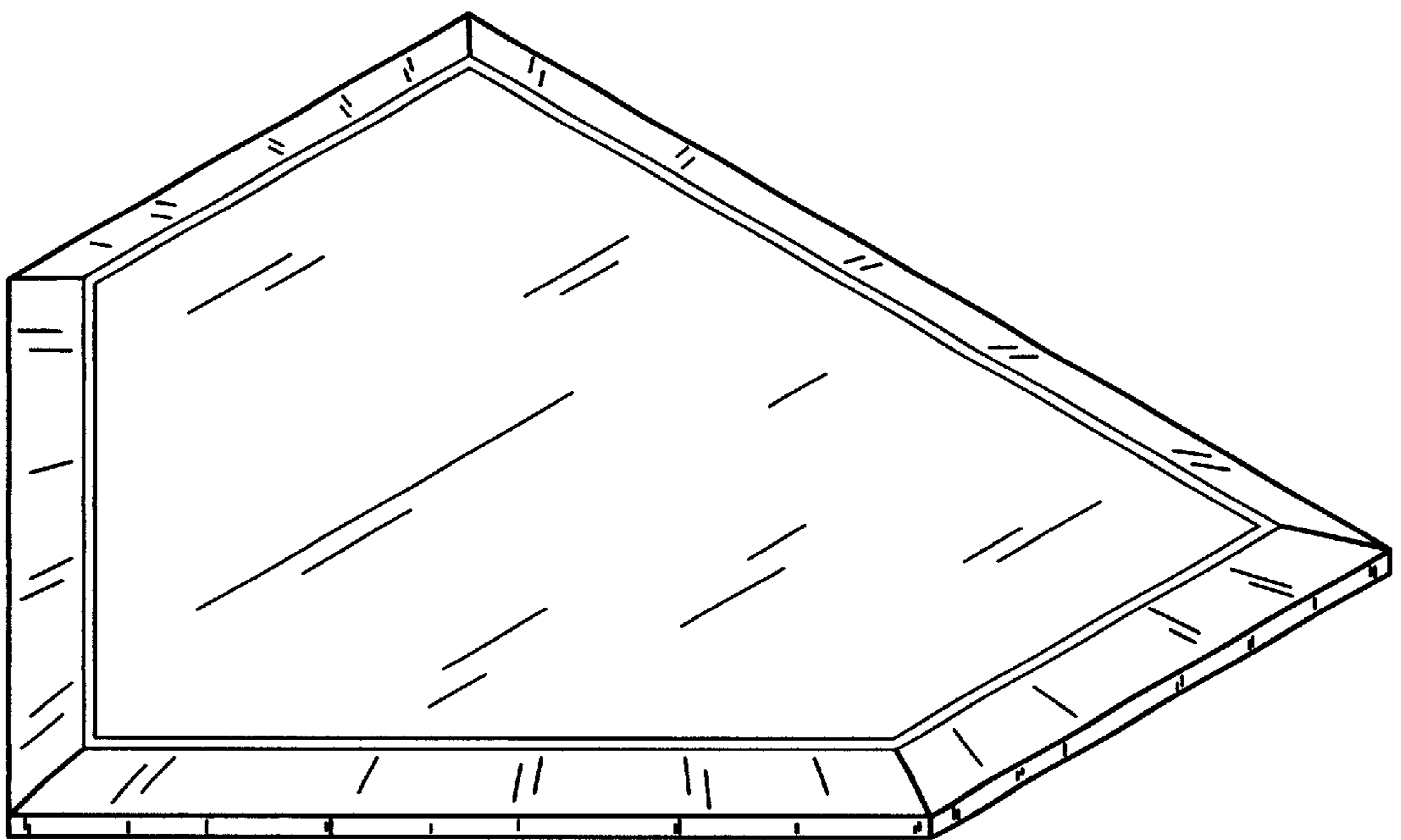


FIG. 1

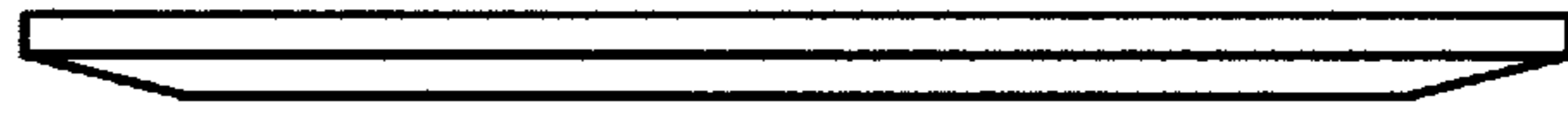


FIG. 2




FIG. 3

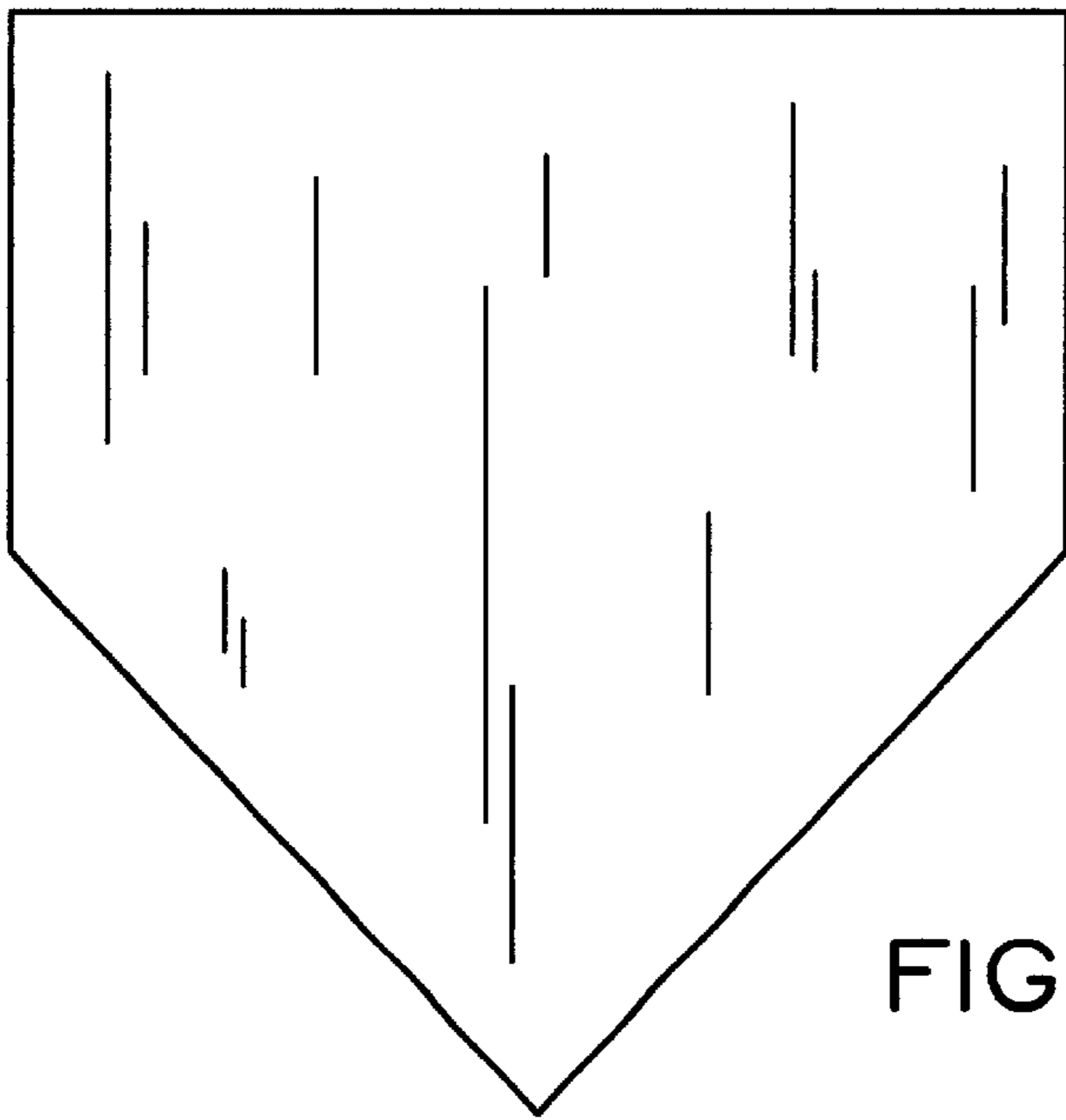


FIG. 4



FIG. 5