



US00D460700S

(12) **United States Design Patent**
Marletta

(10) **Patent No.:** **US D460,700 S**

(45) **Date of Patent:** **** Jul. 23, 2002**

(54) **SQUARE LEVEL**

(76) Inventor: **Dean J. Marletta**, 11 W. Buena Vista Way, Bloomington, NJ (US) 07403

(**) Term: **14 Years**

(21) Appl. No.: **29/132,309**

(22) Filed: **Nov. 7, 2000**

(51) **LOC (7) Cl.** **10-04**

(52) **U.S. Cl.** **D10/69**

(58) **Field of Search** D10/69; 33/360-390

(56) **References Cited**

U.S. PATENT DOCUMENTS

2,770,889 A * 11/1956 Allegretti et al. 33/385

4,910,876 A * 3/1990 Channell 33/374

* cited by examiner

Primary Examiner—Antoine Duval Davis
(74) *Attorney, Agent, or Firm*—Siegmar Silber

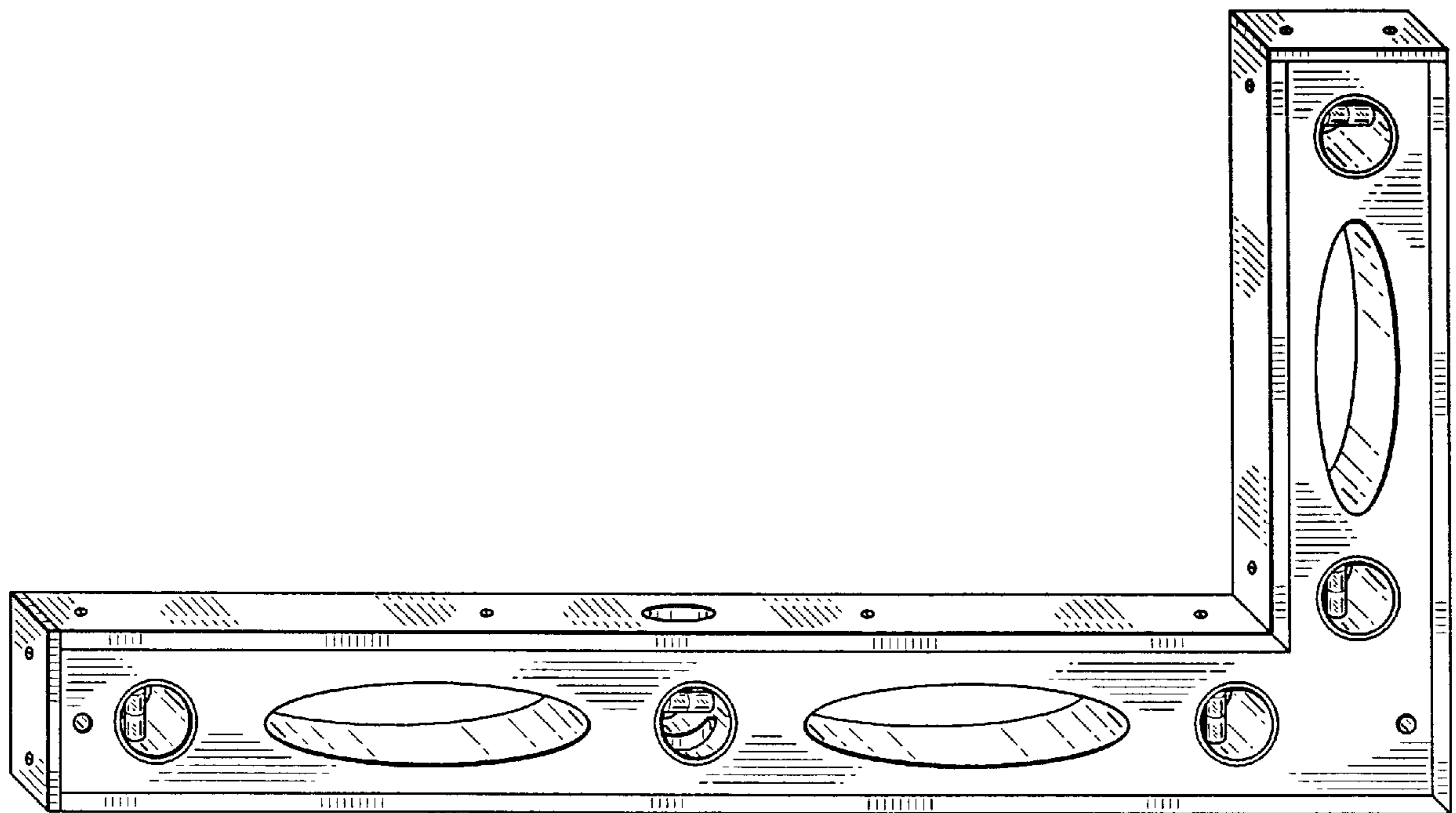
(57) **CLAIM**

The ornamental design for a square level, as shown and described.

DESCRIPTION

FIG. 1 is a perspective view of a square level;
FIG. 2 is a left side elevational view of FIG. 1, and as the left side and right side elevational views are substantially mirror images of one another only the left side elevational view is shown;
FIG. 3 is a top plan view of FIG. 1;
FIG. 4 is a front elevational view of FIG. 1;
FIG. 5 is a rear elevational view of FIG. 1; and,
FIG. 6 is a bottom plan view of FIG. 1.

1 Claim, 2 Drawing Sheets



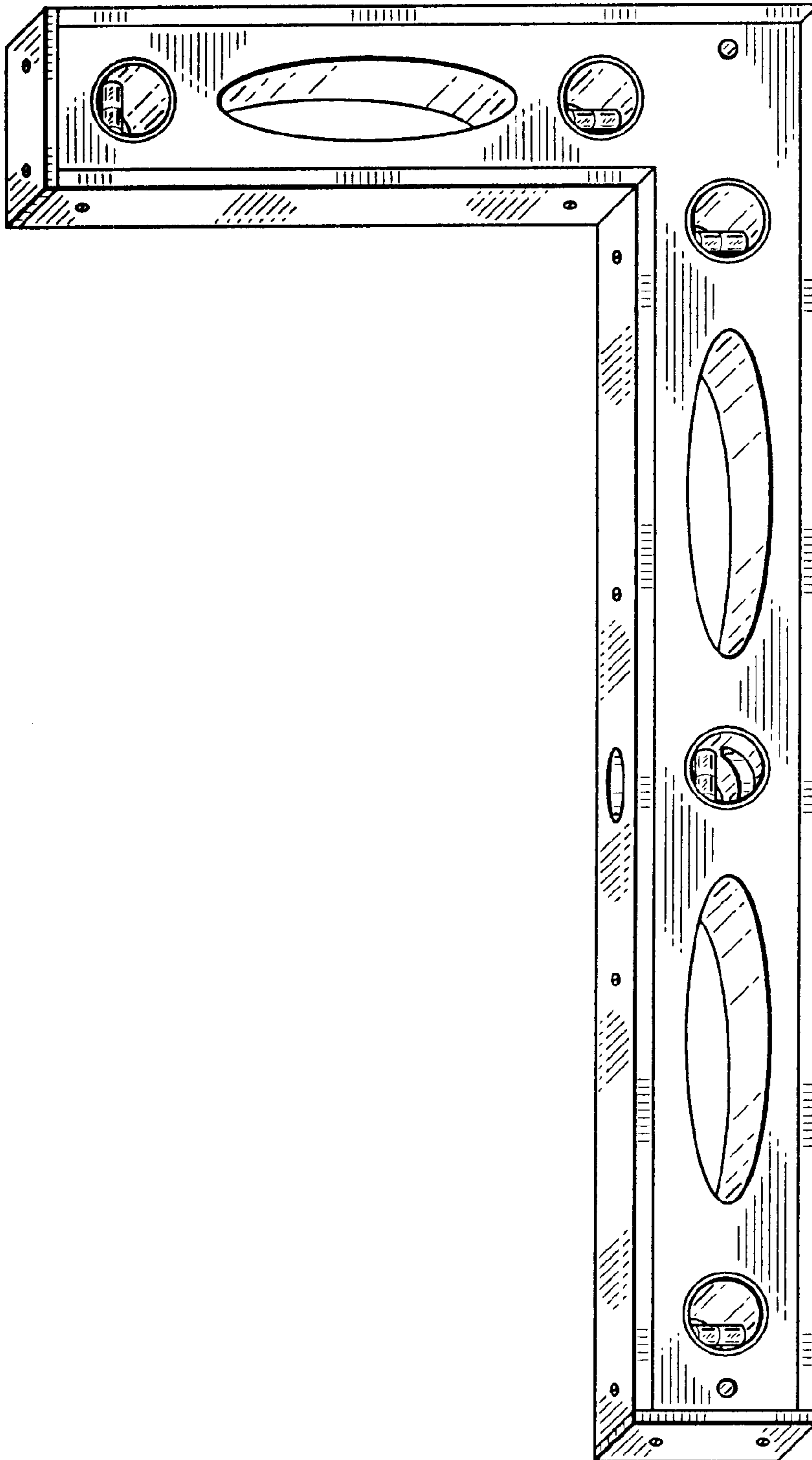


FIG. 1




FIG. 3

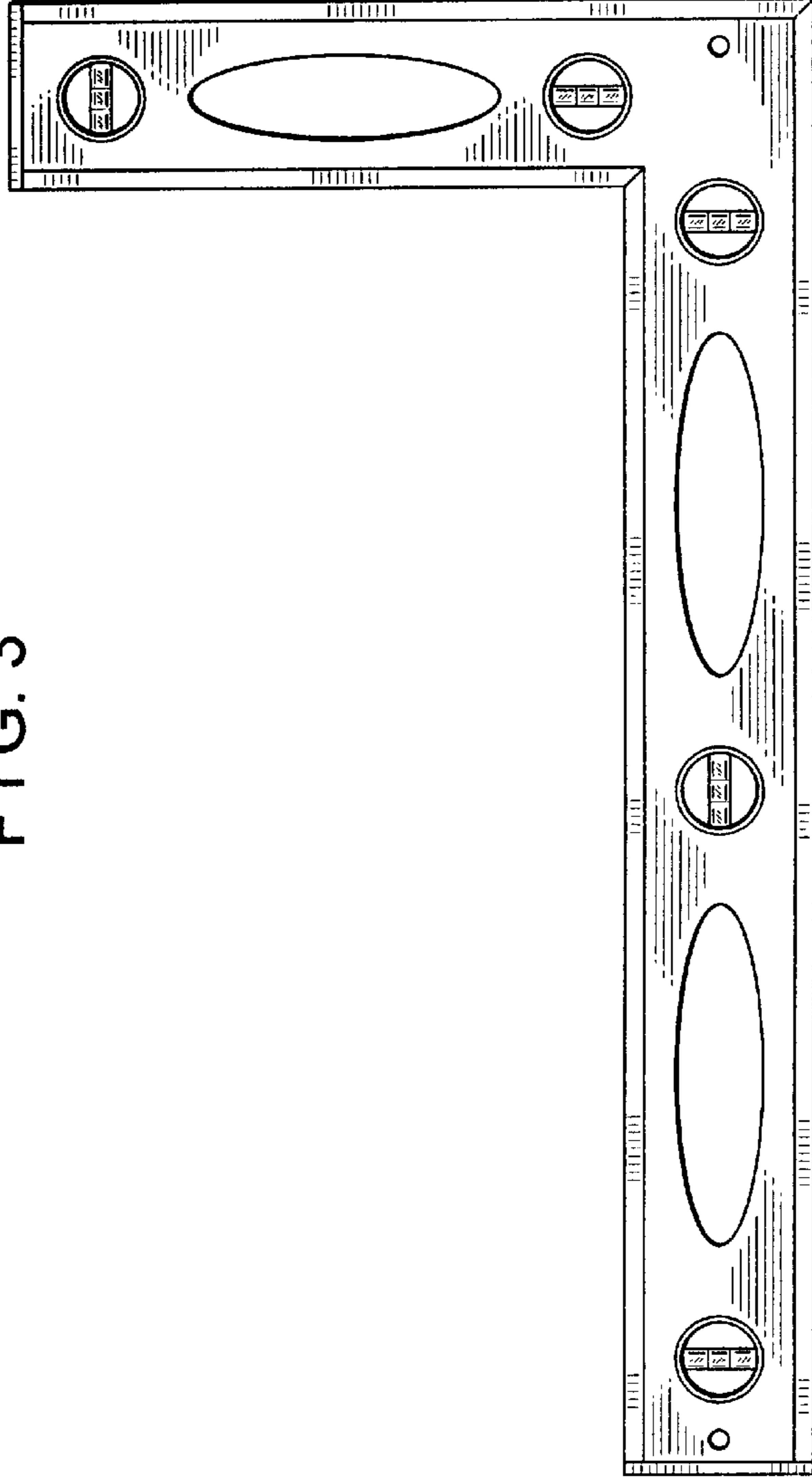


FIG. 2



FIG. 4

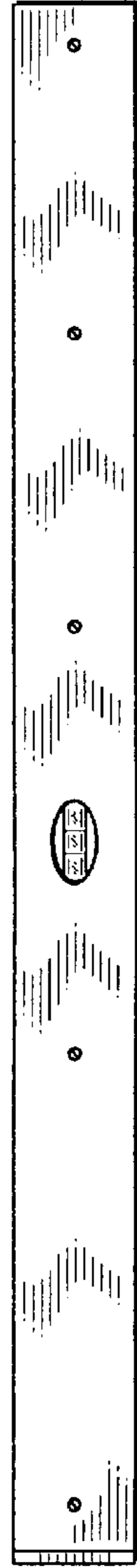


FIG. 6