



US00D456222S

(12) **United States Design Patent**
Rowe et al.

(10) **Patent No.:** **US D456,222 S**

(45) **Date of Patent:** **** Apr. 30, 2002**

(54) **FORK WITH ERGONOMIC HANDLE**

D392,848 S * 3/1998 Zeller D7/683

(75) Inventors: **Mike Rowe**, Dayton, OH (US); **Alan Cummins**, Opelika, AL (US)

* cited by examiner

(73) Assignee: **W. C. Bradley Company**, Columbus, GA (US)

Primary Examiner—Terry A. Wallace

(74) *Attorney, Agent, or Firm*—James W. Kayden; Thomas, Kayden, Horstemeyer & Risley

(**) Term: **14 Years**

(57) **CLAIM**

(21) Appl. No.: **29/142,324**

The ornamental design of fork with ergonomic handle, as shown and described.

(22) Filed: **May 23, 2001**

DESCRIPTION

(51) **LOC (7) Cl.** **07-02**

FIG. 1 is a perspective view of our new fork with ergonomic handle;

(52) **U.S. Cl.** **D7/683**

FIG. 2 is a right side elevational view thereof, the left side being a mirror image thereof;

(58) **Field of Search** D7/683, 653; 30/129,

FIG. 3 is a top plan view thereof;

30/142, 147, 150, 322, 323; 294/55.5, 61;

FIG. 4 is a bottom plan view thereof;

16/110.1, 430, 431

FIG. 5 is a front elevational view thereof; and,

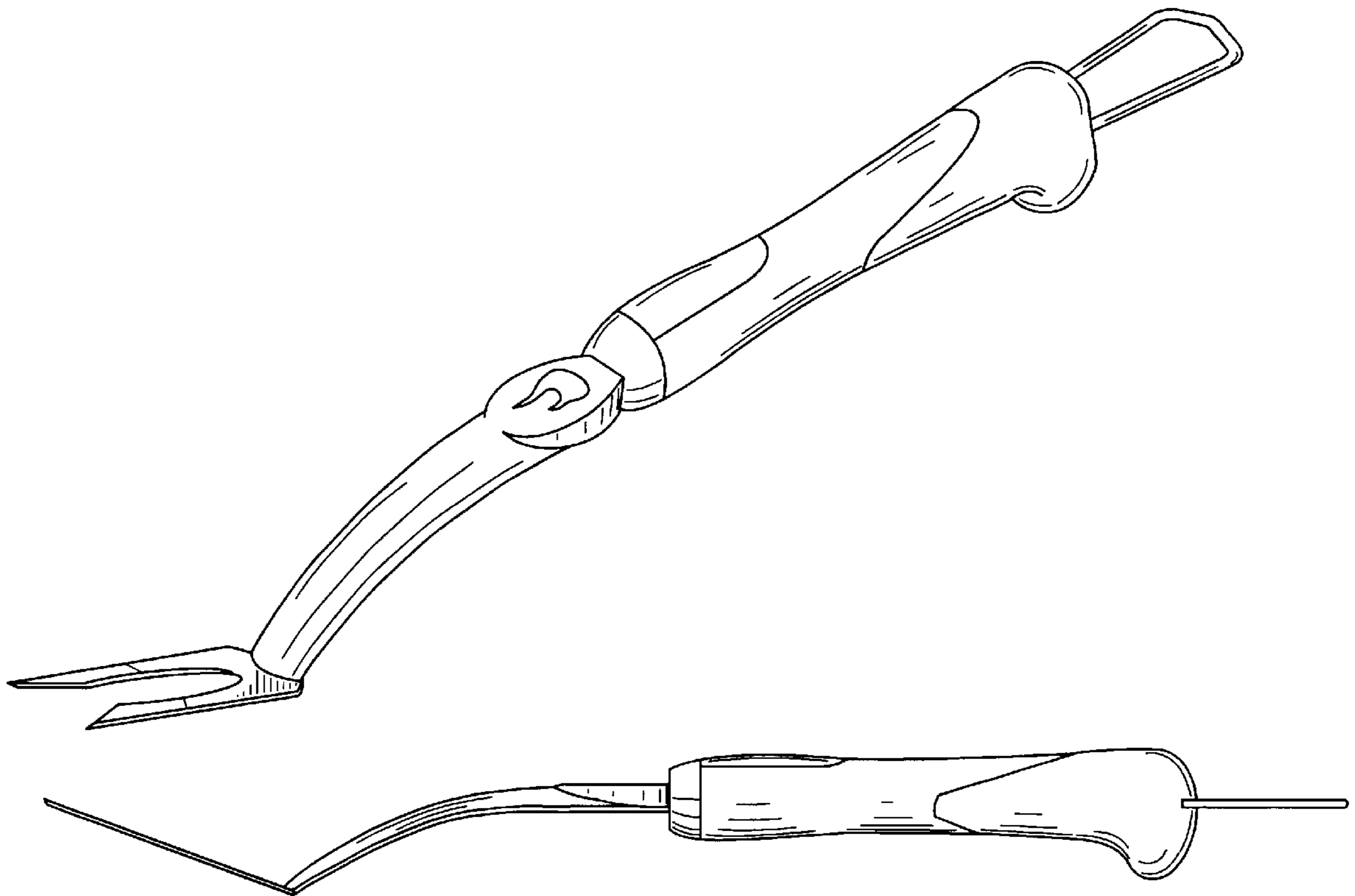
FIG. 6 is a rear elevational view thereof.

(56) **References Cited**

U.S. PATENT DOCUMENTS

D351,092 S * 10/1994 Weber D7/683

1 Claim, 2 Drawing Sheets



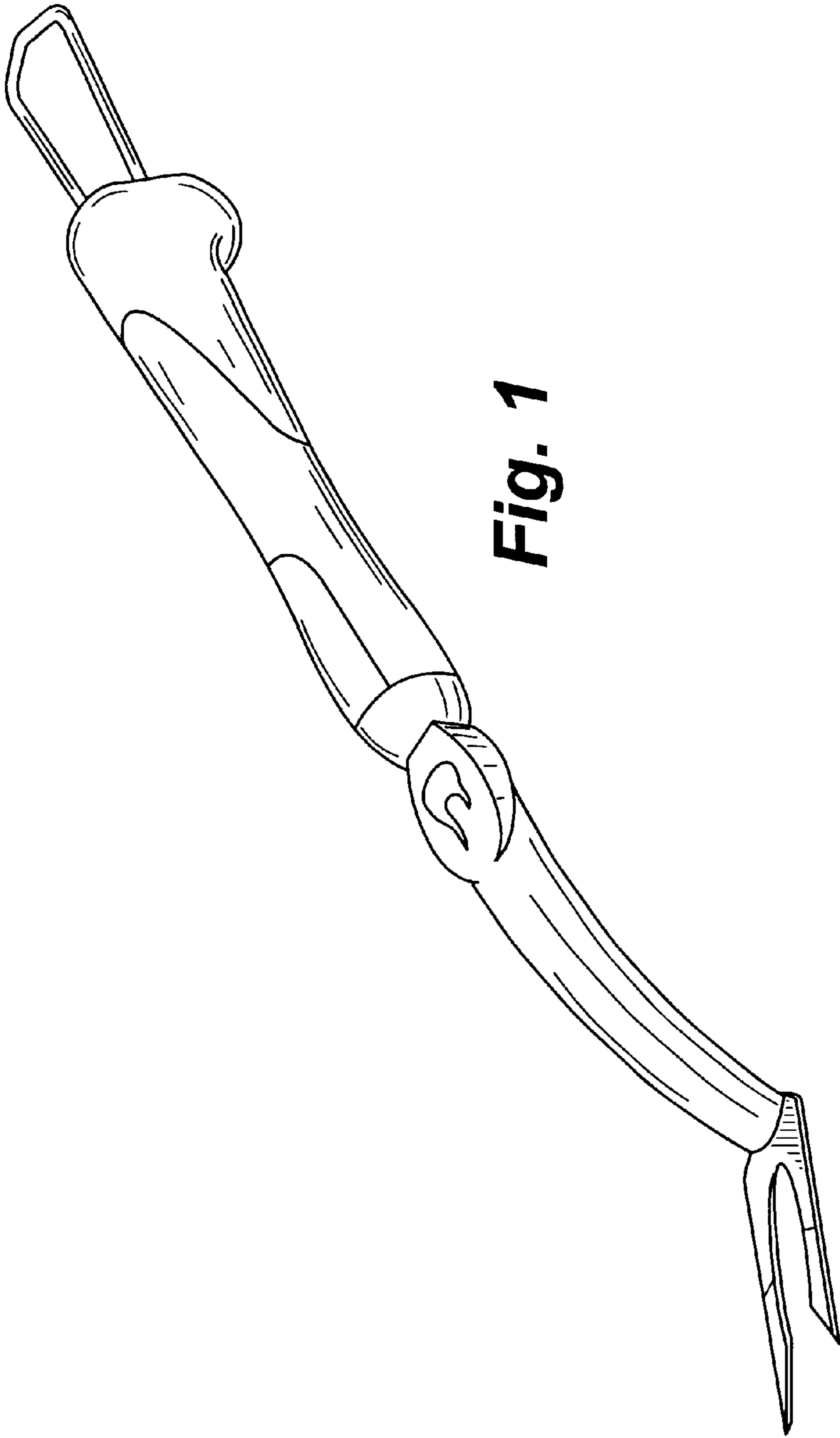


Fig. 1




Fig. 2

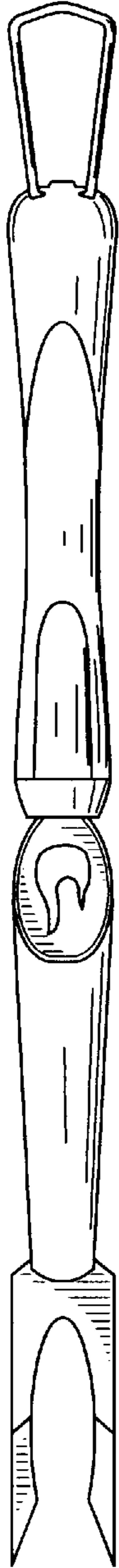


Fig. 3

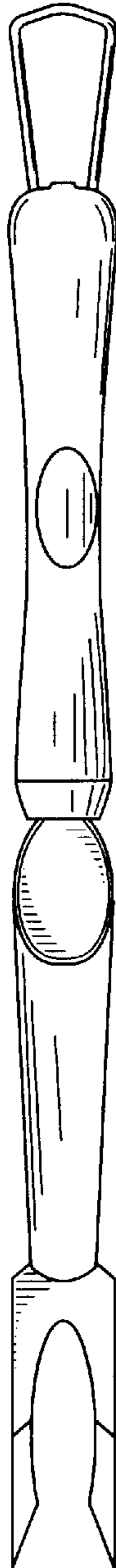


Fig. 4

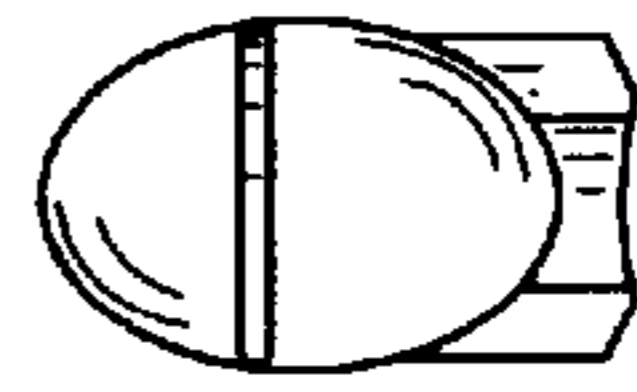


Fig. 5

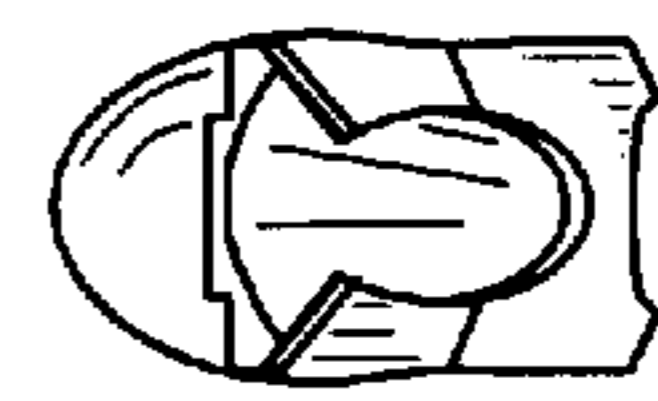


Fig. 6