



US00D453086S

(12) **United States Design Patent**  
**Ratia**

(10) **Patent No.:** **US D453,086 S**

(45) **Date of Patent:** **\*\* Jan. 29, 2002**

(54) **WALL RACK**

(75) Inventor: **Ristomatti Ratia**, Helsinki (FI)

(73) Assignee: **OPA Oy**, Mikkeli (FI)

(\*\*) Term: **14 Years**

(21) Appl. No.: **29/138,150**

(22) Filed: **Mar. 7, 2001**

**Related U.S. Application Data**

(63) Continuation of application No. 29/138,007, filed on Mar. 2, 2001.

(30) **Foreign Application Priority Data**

Sep. 4, 2000 (FI) ..... M20000634

(51) **LOC (7) Cl.** ..... **06-04**

(52) **U.S. Cl.** ..... **D6/570**

(58) **Field of Search** ..... D6/512-514, 553,  
D6/567, 569, 570, 572, 323; D8/367, 373,  
354, 349; 211/13.1, 86.01, 87.01; 248/304,  
305, 309.1, 317, 339

(56) **References Cited**

**U.S. PATENT DOCUMENTS**

436,600 A \* 9/1890 Hartman ..... D6/567 X

D228,737 S \* 10/1973 Matthews ..... D6/567 X  
D257,709 S \* 12/1980 Lewis ..... D8/381  
4,573,590 A \* 3/1986 Ellis ..... D6/570 X  
D297,412 S \* 8/1988 Allen ..... D8/373  
D367,574 S \* 3/1996 Werner ..... D6/514

\* cited by examiner

*Primary Examiner*—Brian N. Vinson

(74) *Attorney, Agent, or Firm*—Ladas & Parry

(57) **CLAIM**

The ornamental design for a wall rack, as shown and described.

**DESCRIPTION**

FIG. 1 is a front view showing my new design;


FIG. 2 is a right side view thereof, the other side being a mirror image;

FIG. 3 is a rear view thereof;

FIG. 4 is a top view thereof; and,

FIG. 5 is a bottom view thereof.

**1 Claim, 5 Drawing Sheets**






FIG. 1

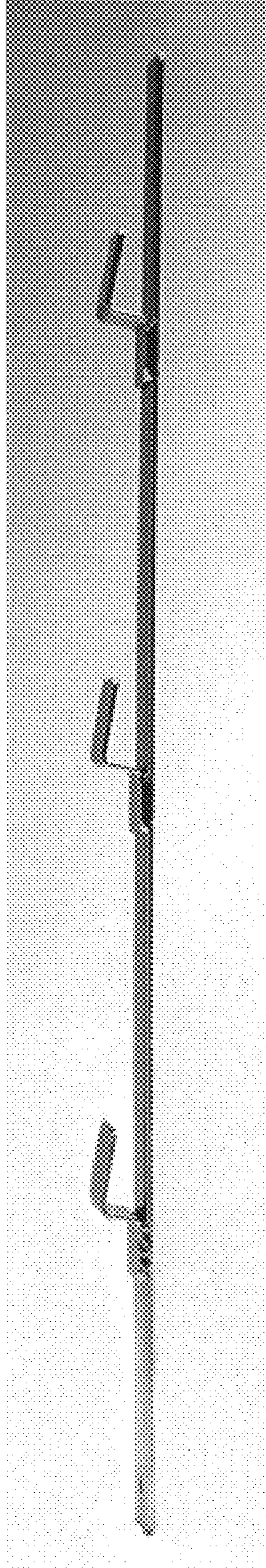


FIG. 2






FIG. 3



FIG. 4




FIG. 5