



US00D452511B1

(12) **United States Design Patent**
Benedetto et al.

(10) **Patent No.:** **US D452,511 S**

(45) **Date of Patent:** **** Dec. 25, 2001**

(54) **PRINTER ASSOCIATED WITH A TELEPHONE**

(75) Inventors: **Francesco Benedetto, Caluso; Maria Rdzanek, Ivera, both of (IT)**

(73) Assignee: **Olivetti Tecnost S.p.A., Ivrea (IT)**

(**) Term: **14 Years**

(21) Appl. No.: **29/143,392**

(22) Filed: **Jun. 14, 2001**

Related U.S. Application Data

(62) Division of application No. 29/126,499, filed on Jul. 19, 2000.

(30) **Foreign Application Priority Data**

Feb. 14, 2000 (IT) TO0000035

(51) **LOC (7) Cl.** **16-03**

(52) **U.S. Cl.** **D14/467**

(58) **Field of Search** D14/462-471,
D14/496, 332, 331, 140, 144, 151; D18/36,
37; 358/400, 401; 379/90.1, 93.17, 433,
428, 440; 345/902

(56) **References Cited**

U.S. PATENT DOCUMENTS

D. 376,793 * 12/1996 Satoh et al. D14/467

D. 397,112	*	8/1998	Locklin et al.	D14/151
D. 404,393	*	1/1999	Russman	D14/330
D. 410,229	*	5/1999	Chiocchi	D14/331
D. 427,161	*	6/2000	Oh	D14/467
5,183,431	*	2/1993	Todokoro	358/400
5,199,063	*	3/1993	Erickson et al.	358/400
5,499,108	*	3/1996	Cotte et al.	358/400
5,798,848	*	8/1998	Ouchi	358/400
5,905,782	*	5/1999	Lee et al.	358/400

* cited by examiner

Primary Examiner—Prabhakar Deshmukh

(74) *Attorney, Agent, or Firm*—Banner & Witcoff, Ltd.

(57) **CLAIM**

The ornamental design for a printer associated with a telephone, as shown and described.

DESCRIPTION

FIG. 1 is a top rear and right side perspective view of a printer, associated with a telephone, having the design of the invention;

FIG. 2 is a top front and left side perspective view of the printer shown in FIG. 1;

FIG. 3 is a top rear and left side perspective view thereof;

FIG. 4 is a top plan view thereof;

FIG. 5 is a front elevational view thereof;

FIG. 6 is a left side elevational view thereof; and,

FIG. 7 is a rear side elevational view thereof.

1 Claim, 7 Drawing Sheets




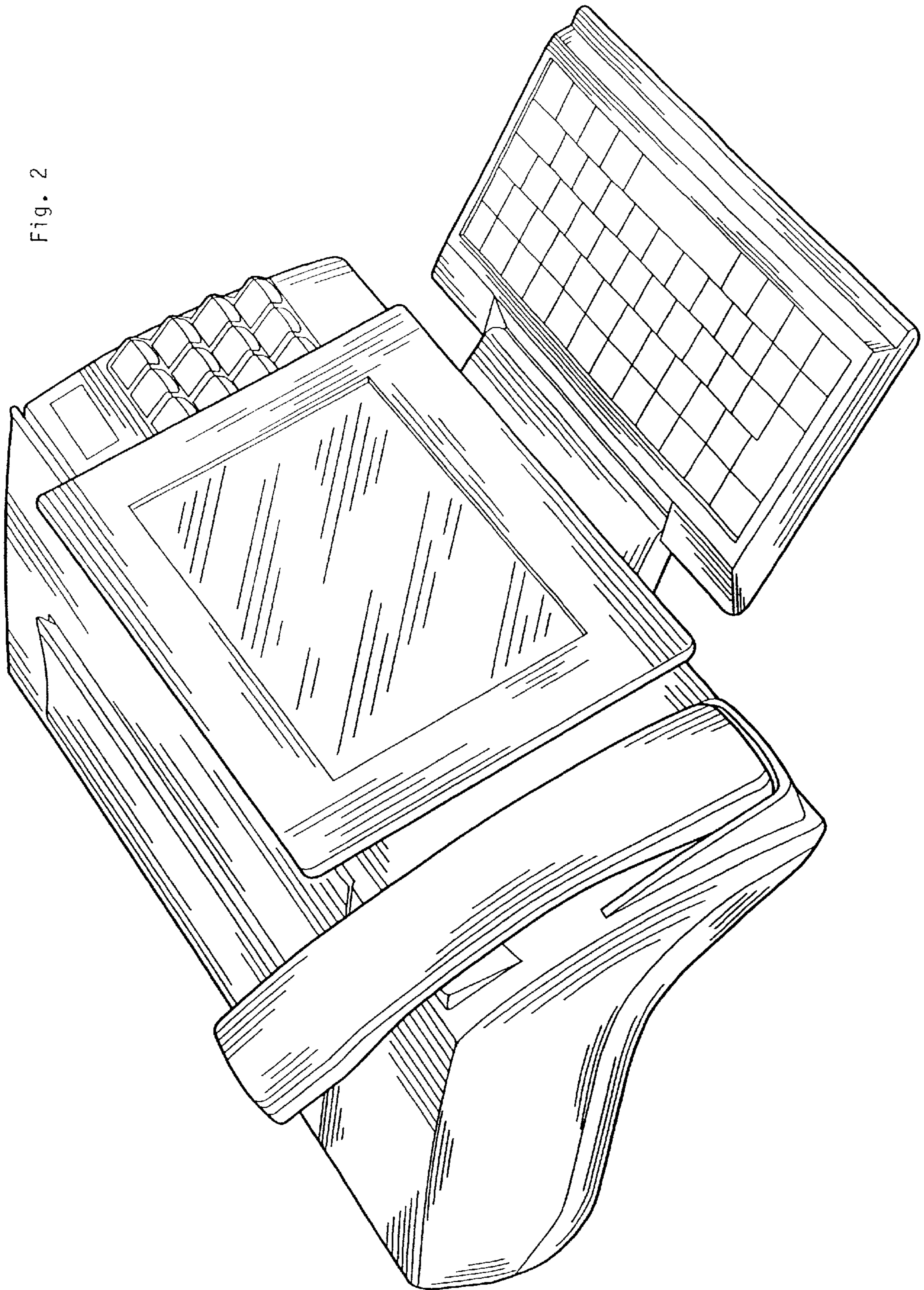


Fig. 1

Fig. 2



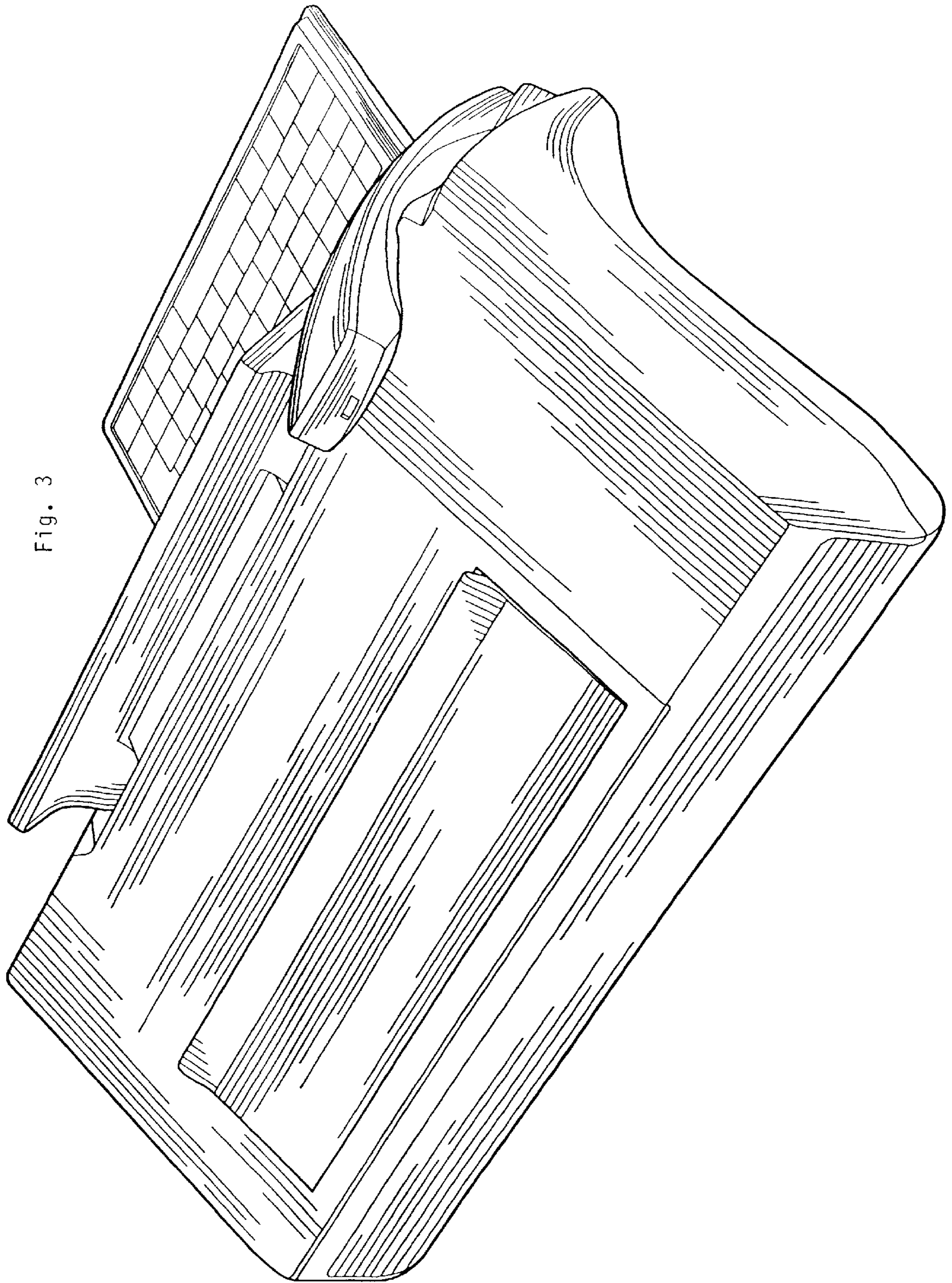


Fig. 3

Fig. 4.




Fig. 5



Fig. 6

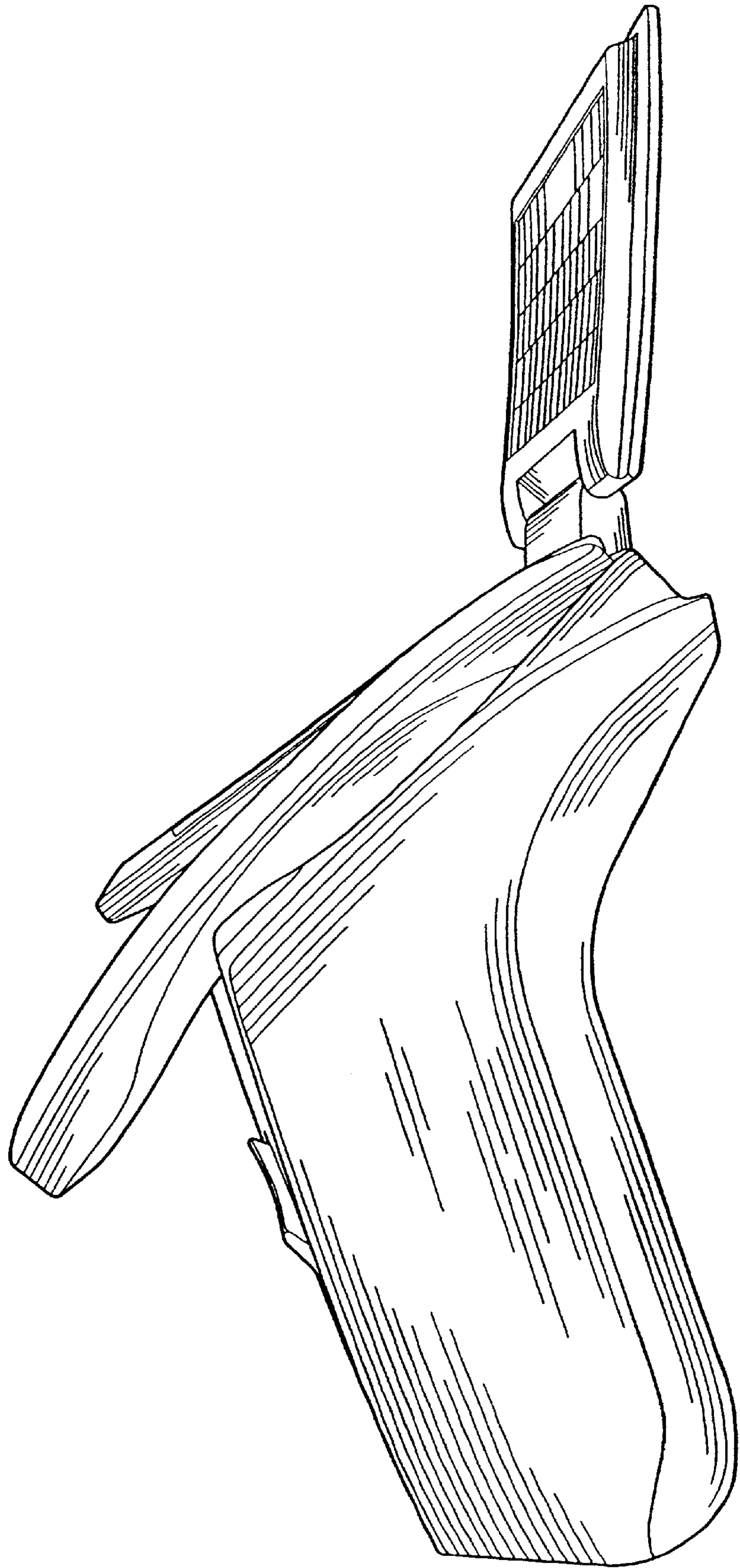


Fig. 7

