



US00D450749B2

(12) **United States Design Patent**  
**Faber**

(10) **Patent No.:** **US D450,749 S**

(45) **Date of Patent:** **\*\* Nov. 20, 2001**

(54) **POCKET STAMP ARRANGEMENT**

(74) *Attorney, Agent, or Firm*—Baker Botts L.L.P.

(75) **Inventor:** Ernst Faber, Wels (AT)

(57) **CLAIM**

(73) **Assignee:** Colop Stempelerzeugung Skopek GmbH & Co. (AT)

The ornamental design of a pocket stamp arrangement, as shown and described.

(\*\*) **Term:** 14 Years

**DESCRIPTION**

(21) **Appl. No.:** 29/131,234

FIG. 1 is a perspective view of a first embodiment of a pocket stamp arrangement;

(22) **Filed:** Oct. 17, 2000

FIG. 2 is a top view of the pocket stamp arrangement of FIG. 1;

(30) **Foreign Application Priority Data**

FIG. 3 is a bottom view of the pocket stamp arrangement of FIG. 1;

Apr. 18, 2000 (AT) ..... MU 1546/00

FIG. 4 is a rear view of the pocket stamp arrangement of FIG. 1;

(51) **LOC (7) Cl.** ..... 19-02

(52) **U.S. Cl.** ..... D18/15

(58) **Field of Search** ..... D18/14-18; D19/70, D19/9, 12, 36; 118/264, 268; 101/103, 125, 327, 333, 334, 368, 371-373, 376, 405, 406

FIG. 5 is a right side view of the pocket stamp arrangement of FIG. 1;

FIG. 6 is a left side view of the pocket stamp arrangement of FIG. 1;

(56) **References Cited**

FIG. 7 is a perspective view of a second embodiment of the pocket stamp arrangement;

**FOREIGN PATENT DOCUMENTS**

FIG. 8 is a top view of the pocket stamp arrangement of FIG. 7;

406032 1/2000 (AT) .

2028611 3/1992 (CA) .

30503 3/1885 (DE) .

3243970 6/1983 (DE) .

FIG. 9 is a bottom view of the pocket stamp arrangement of FIG. 7;

FIG. 10 is a rear view of the pocket stamp arrangement of FIG. 7;

**OTHER PUBLICATIONS**

An on-line advertisement print-out for “just one mouseclick away”, dated Dec. 1999.

Austrian Abstract for AT 406 032.

Canadian Abstract for CA 2,028,611.

German Abstract for DE 3 243 970.

FIG. 11 is a right side view of the pocket stamp arrangement of FIG. 7; and,

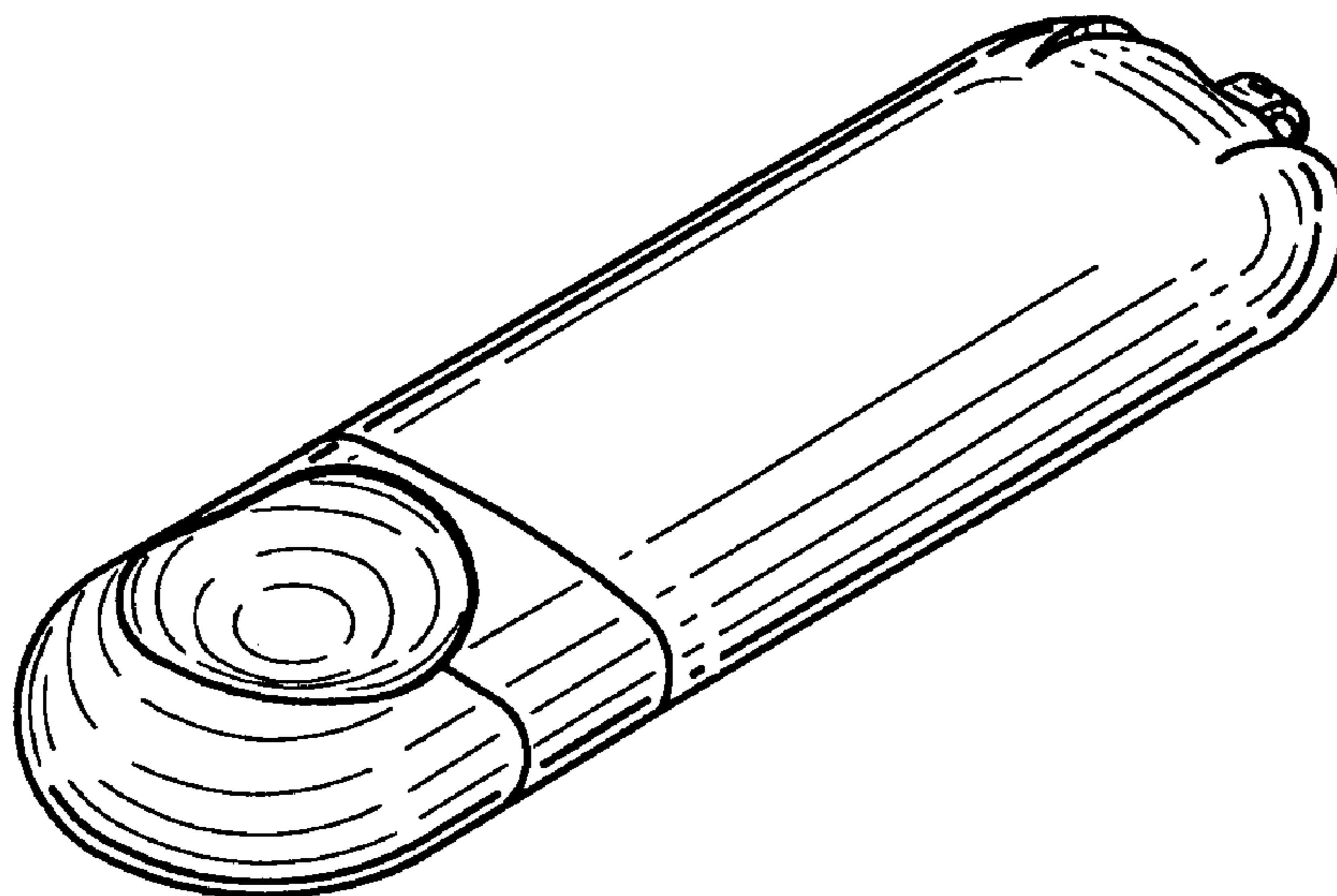
FIG. 12 is a left side view of the pocket stamp arrangement of FIG. 7.

The broken lines are provide for illustrative purposes only and form no part of the claimed design.

*Primary Examiner*—Alan P. Douglas

*Assistant Examiner*—Clare E. Hefflin

**1 Claim, 4 Drawing Sheets**



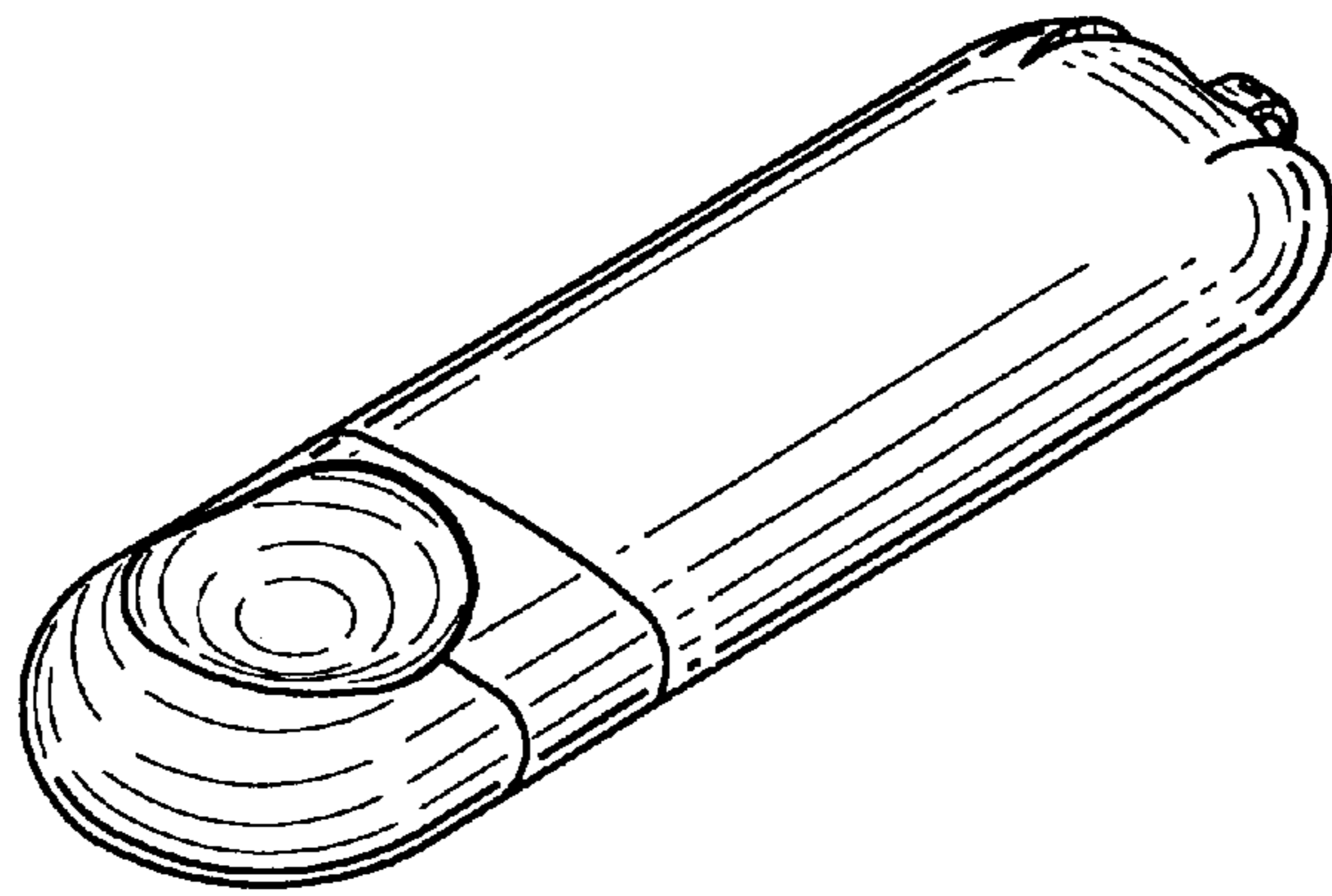


FIG. 1




FIG. 2




FIG. 3

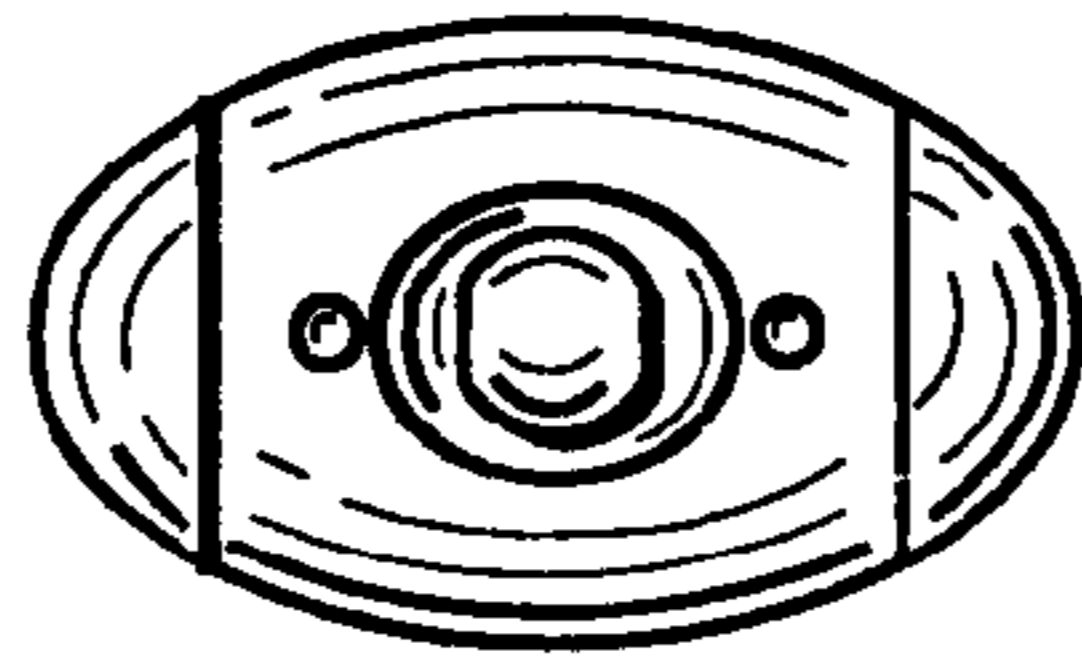


FIG. 4




FIG. 5




FIG. 6

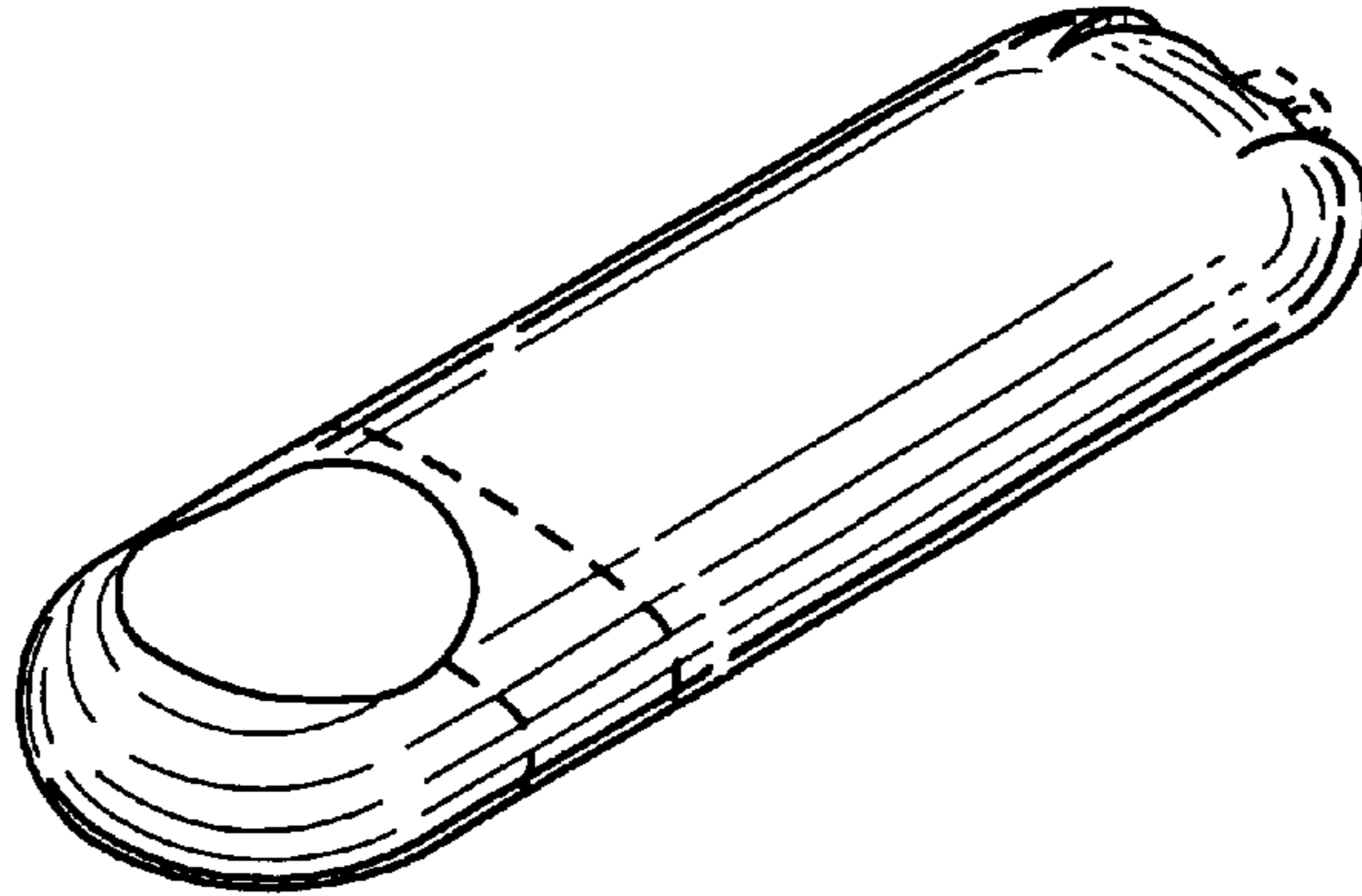


FIG. 7




FIG. 8




FIG. 9

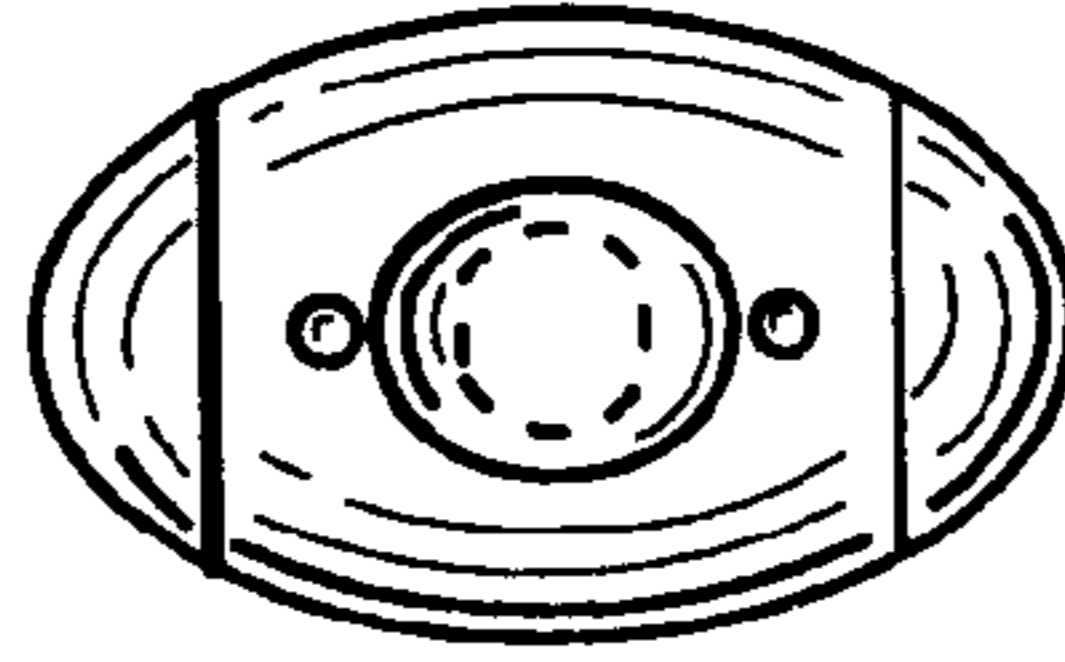


FIG. 10




FIG. 11




FIG. 12

UNITED STATES PATENT AND TRADEMARK OFFICE  
**CERTIFICATE OF CORRECTION**

PATENT NO. : Des. 450,749 S  
DATED : November 20, 2001  
INVENTOR(S) : Ernst Faber

Page 1 of 1

It is certified that error appears in the above-identified patent and that said Letters Patent is hereby corrected as shown below:

Title page,

Item [30], **Foreign Application Priority Data:** insert -- Apr. 18, 2000 (AT)...MU 1545/00 --

Item [56], **References Cited:** insert references from Examiner's Notice of **References Cited**, dated April 5, 2001, as follows:

-- U.S. PATENT DOCUMENTS

D333,151	11/1992	Kiefer
D342,087	12/1993	Mear et al.
D389,515	1/1998	Swieten

OTHER PUBLICATIONS

Guernsey Office Products' 2001 Catalog page 997 items D and E "VersaDater"  
Guernsey Office Products' 2001 Catalog page 1001 item B "XpeDater" --

**DESCRIPTION:**


Under Fig. 11, "and," should read -- and --

Penultimate line, "provide" should read -- provided --

Signed and Sealed this

Twenty-second Day of October, 2002

*Attest:*



*Attesting Officer*

JAMES E. ROGAN  
*Director of the United States Patent and Trademark Office*