



US00D450513B1

(12) **United States Design Patent**
Gottwald

(10) **Patent No.:** **US D450,513 S**

(45) **Date of Patent:** **** Nov. 20, 2001**

(54) **SHELF**

(75) **Inventor:** **Adolf Gottwald, Iserlohn (DE)**

(73) **Assignee:** **Friedrich Grohe AG & CO. KG,**
Hemer (DE)

(**) **Term:** **14 Years**

(21) **Appl. No.:** **29/142,681**

(22) **Filed:** **May 31, 2001**

(30) **Foreign Application Priority Data**

Dec. 1, 2000 (DE) 400 11 471

(51) **LOC (7) Cl.** **06-04**

(52) **U.S. Cl.** **D6/574**

(58) **Field of Search** D6/524, 525, 567,
D6/574; 128/29, 30; 211/13.1, 86.01, 87.01,
88.01, 126.1, 90.01, 134

(56) **References Cited**

U.S. PATENT DOCUMENTS

D. 274,023 * 5/1984 Boroeh D6/574

D. 296,637 * 7/1988 Fayerman et al. D6/572

D. 329,559 * 9/1992 Paul D6/524

D. 358,733 * 5/1995 Paul D6/574

D. 373,699 * 9/1996 Moon D6/574

* cited by examiner

Primary Examiner—Brian N. Vinson

(74) *Attorney, Agent, or Firm*—Herbert Dubno

(57) **CLAIM**

The ornamental design for a shelf, as shown and described.

DESCRIPTION

FIG. 1 is a top, front, left-side perspective view of a shelf showing my new design;

FIG. 2 is a top plan view thereof;

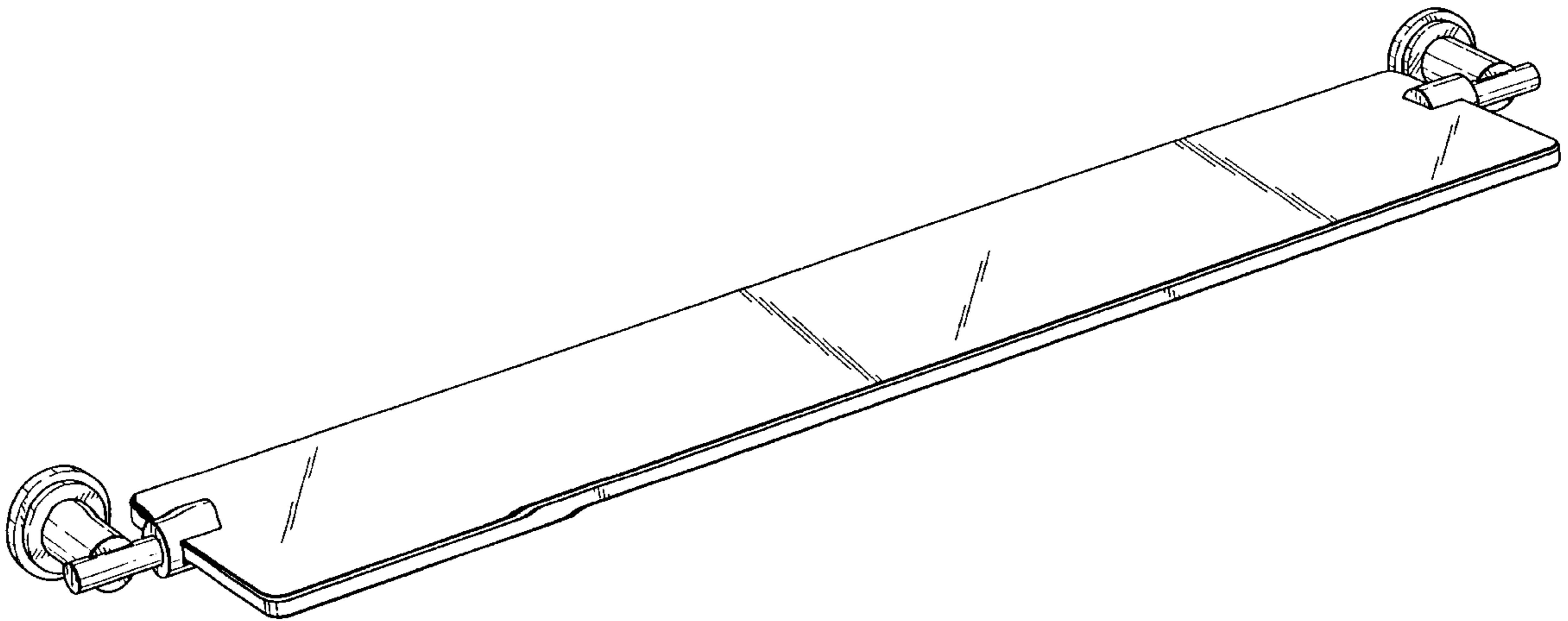
FIG. 3 is a bottom plan view thereof;

FIG. 4 is a left side elevational view thereof, the right side elevational view being mirror symmetrical thereto;

FIG. 5 is a front elevational view thereof; and,

FIG. 6 is a rear elevational view thereof.

1 Claim, 3 Drawing Sheets



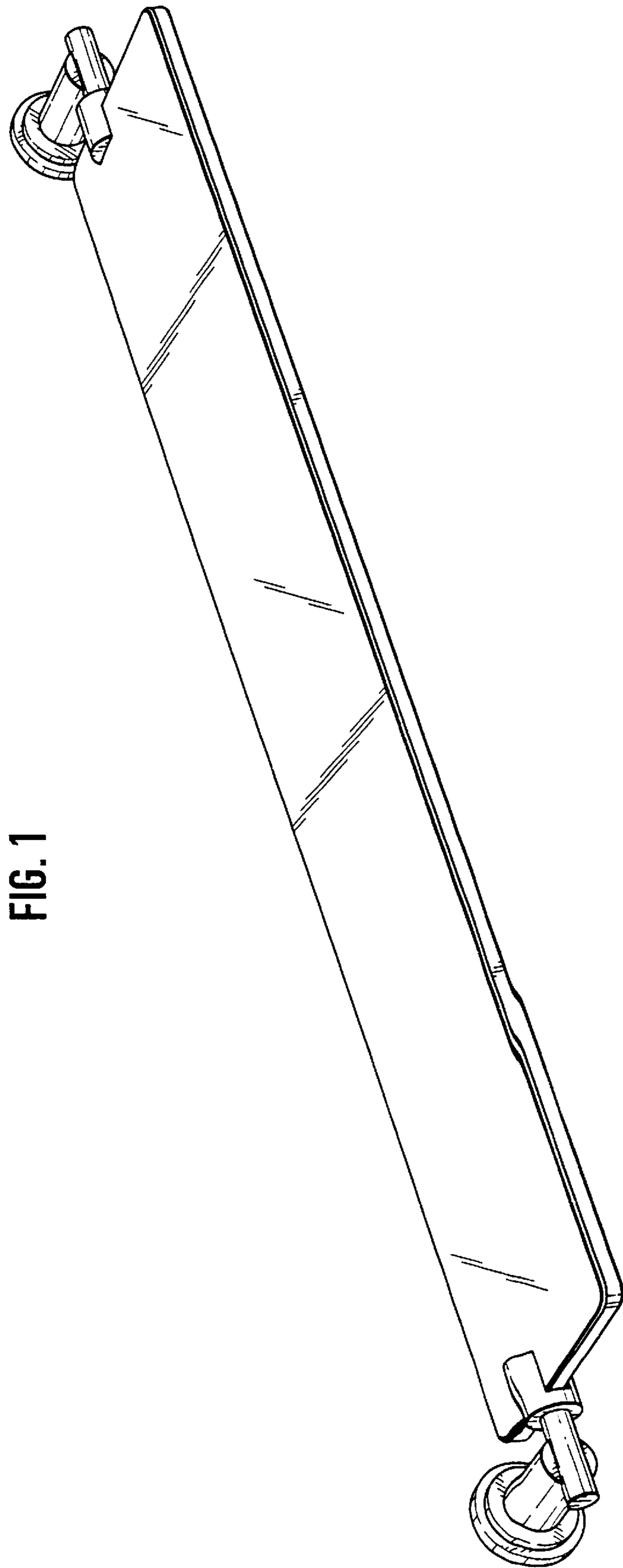


FIG. 1

FIG. 2

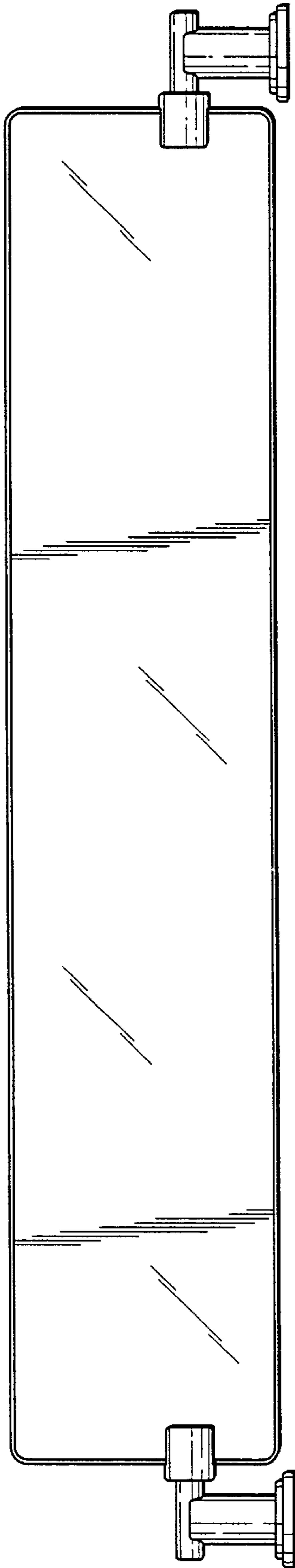
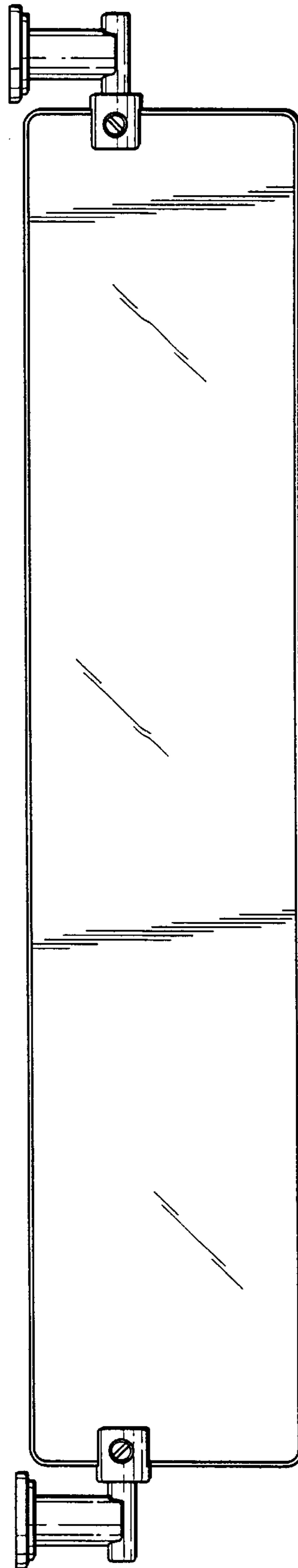


FIG. 3



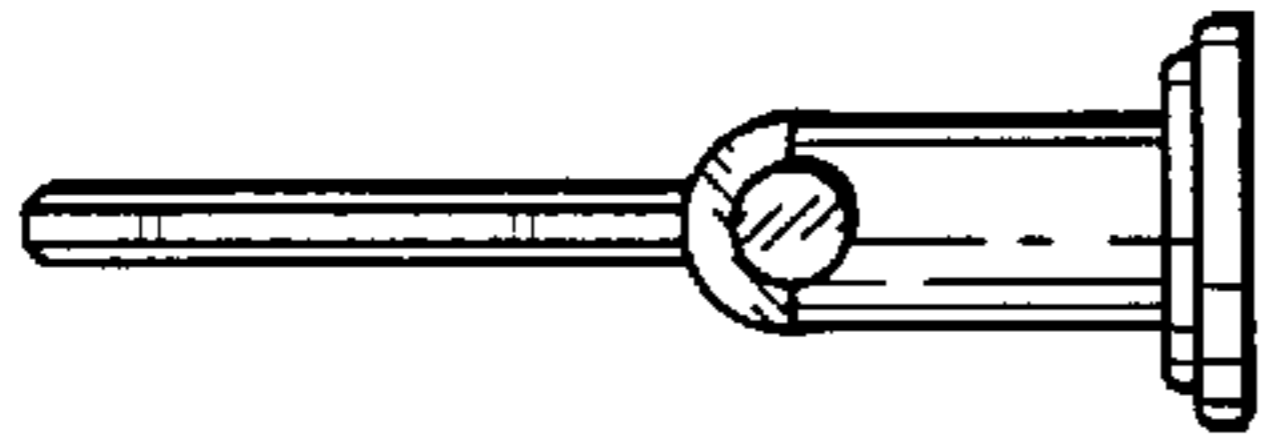


FIG. 4

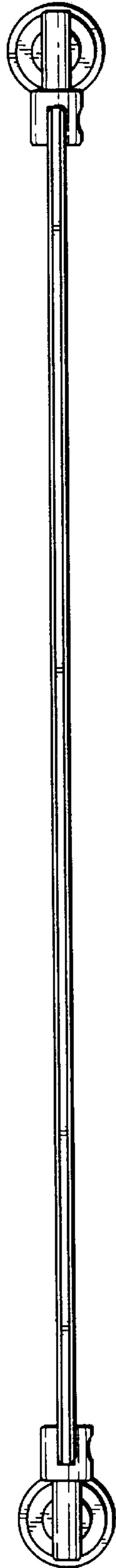


FIG. 5

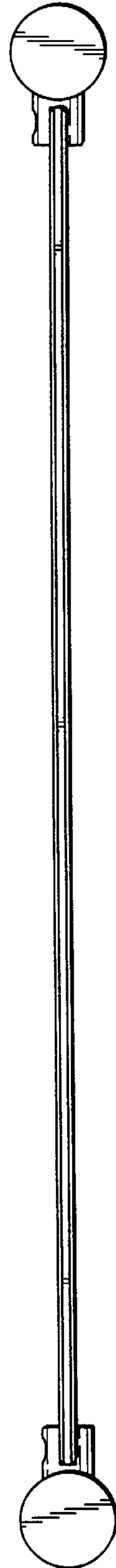


FIG. 6