



US00D449026B1

(12) **United States Design Patent**  
**Tsay et al.**

(10) **Patent No.:** **US D449,026 S**

(45) **Date of Patent:** **\*\* Oct. 9, 2001**

(54) **VEHICLE CENTER CONSOLE**

(75) Inventors: **Michael Tsay**, Irving; **Jonathan D. Norman**, Santa Monica, both of CA (US)

(73) Assignee: **Honda Giken Kogyo Kabushiki Kaisha**, Tokyo (JP)

(\*\*) Term: **14 Years**

(21) Appl. No.: **29/125,163**

(22) Filed: **Jun. 20, 2000**

**Related U.S. Application Data**

(62) Division of application No. 29/116,742, filed on Jan. 11, 2000, now abandoned.

(51) **LOC (7) Cl.** ..... **12-16**

(52) **U.S. Cl.** ..... **D12/192; D12/415**

(58) **Field of Search** ..... D12/192, 415; 180/90; 280/770, 750-752, DIG. 5; 296/70-72, 190-191, 37.1, 37.8; D10/49-51; D23/327, 354, 387

(56) **References Cited**

**U.S. PATENT DOCUMENTS**

- D. 369,999 \* 5/1996 Sacco et al. .... D12/192
- D. 372,010 \* 7/1996 Pfeiffer et al. .... D12/192

- D. 385,847 \* 11/1997 Ma et al. .... D12/415
- D. 401,545 \* 11/1998 Sacco et al. .... D12/192
- D. 403,641 \* 1/1999 Sacco et al. .... D12/192
- D. 419,936 \* 2/2000 Sacco et al. .... D12/192
- D. 425,475 \* 5/2000 Herer ..... D12/424
- D. 434,365 \* 11/2000 Herer et al. .... D12/415
- D. 435,818 \* 1/2001 Shimizu et al. .... D12/192
- D. 439,211 \* 3/2001 Pfeiffer ..... D12/192
- D. 440,193 \* 4/2001 Pfeiffer ..... D12/192
- D. 440,926 \* 4/2001 Pfeiffer ..... D12/192
- D. 440,927 \* 4/2001 Pfeiffer ..... D12/192

\* cited by examiner

*Primary Examiner*—Stacia Cadmus

(74) *Attorney, Agent, or Firm*—Banner & Witcoff, Ltd.

(57) **CLAIM**

The ornamental design for a vehicle center console, as shown and described.

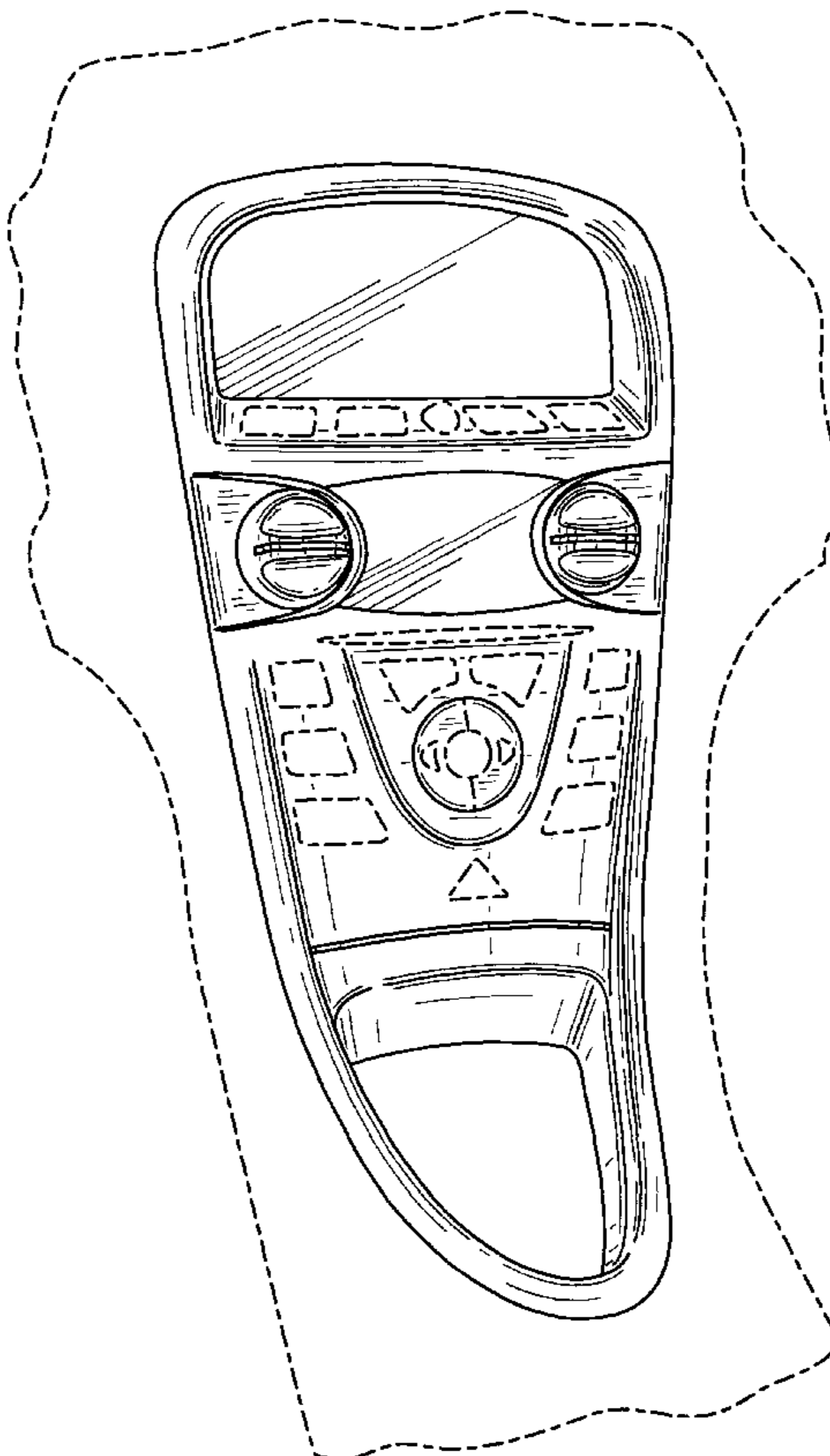
**DESCRIPTION**

FIG. 1 is a perspective view of a vehicle center console showing our new design; and, FIG. 2 is a plan view thereof.

The broken line depictions of the buttons, indicators and the elongated slit above the U-shaped area are for illustrative purposes only and form no part of the claimed design.

The broken lines surrounding the center console are understood to represent the boundaries of the claimed design.

**1 Claim, 2 Drawing Sheets**



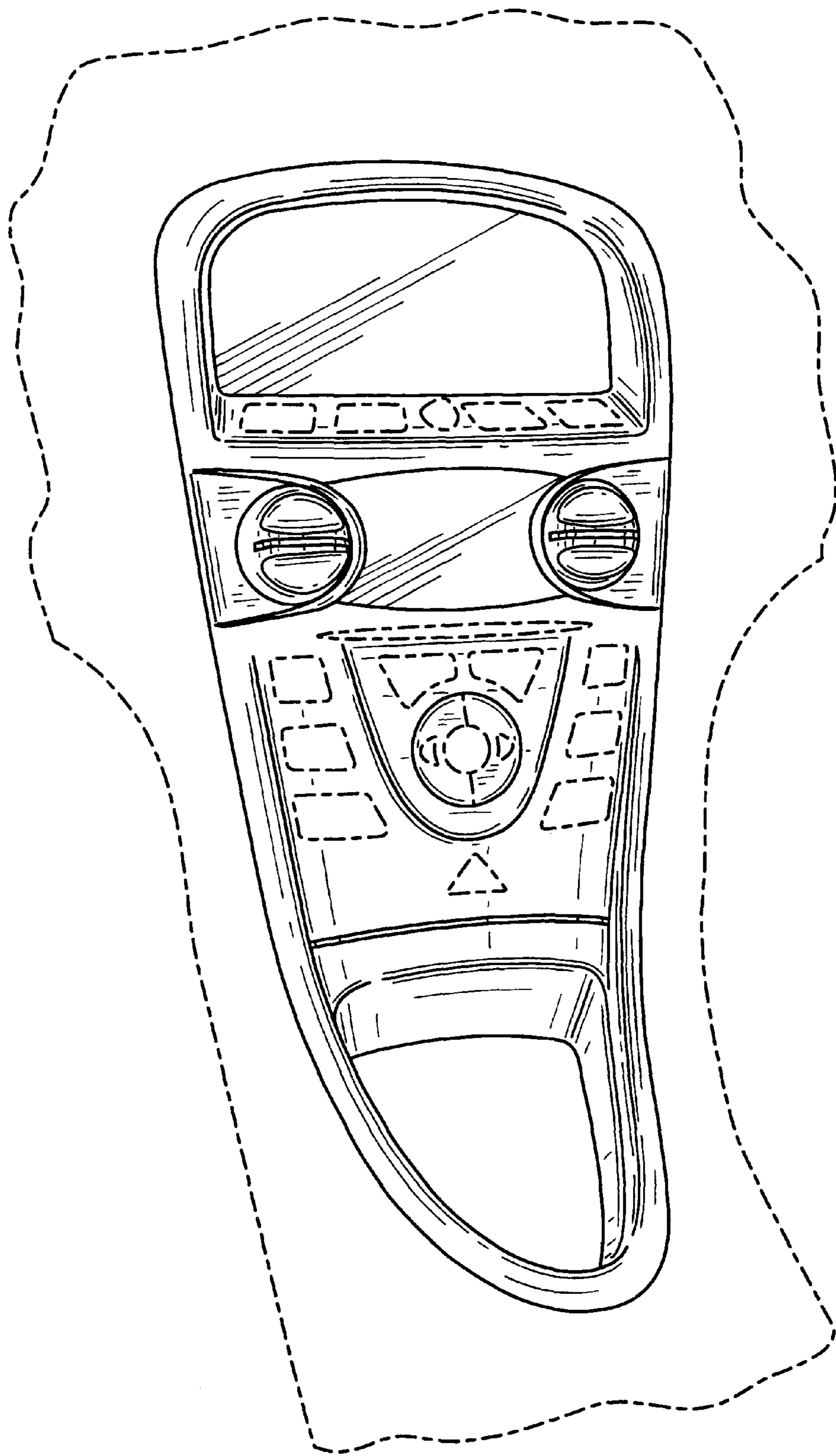


FIG. 1

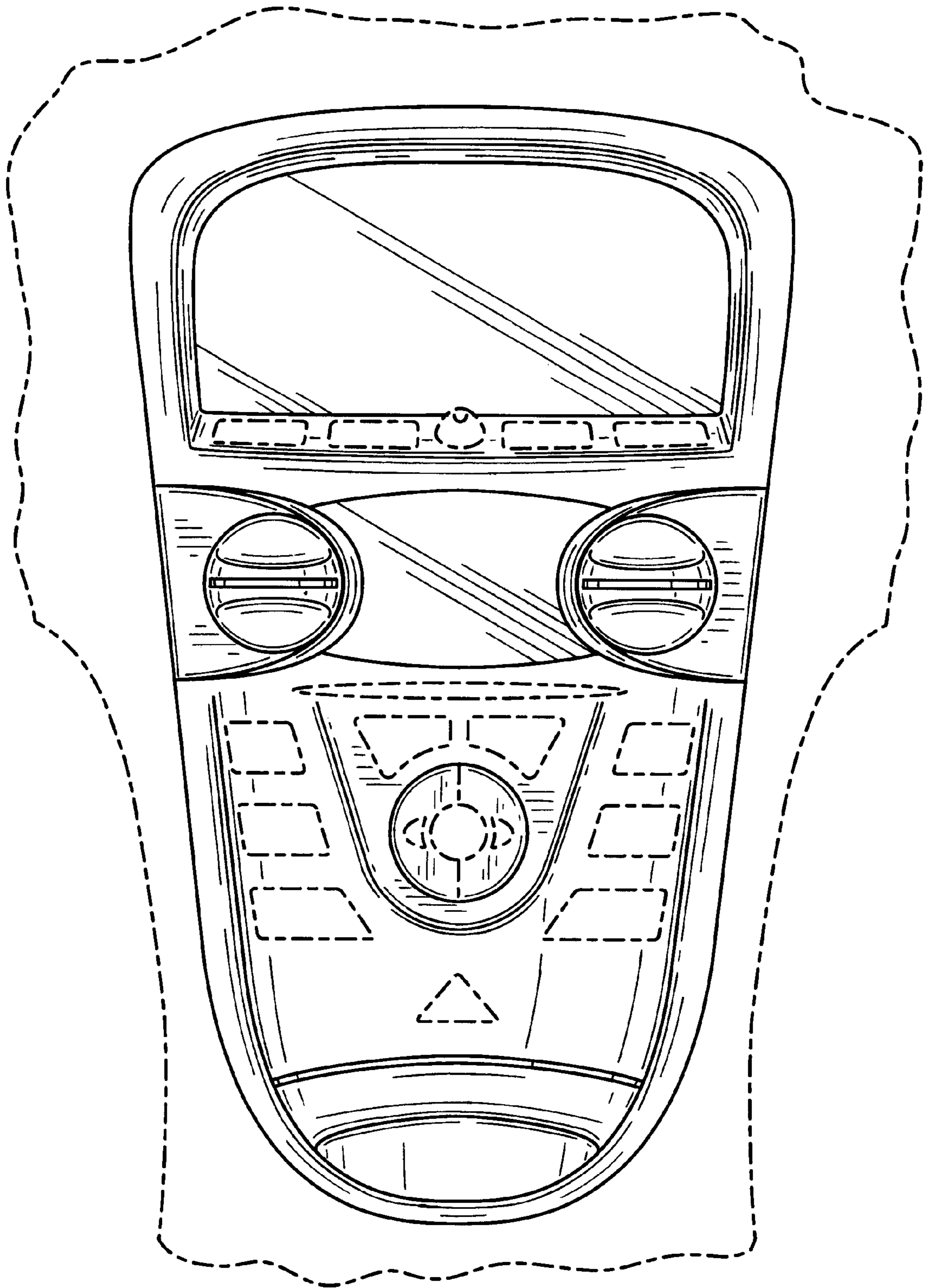


FIG. 2