



US00D443448S

(12) **United States Design Patent**
Draheim et al.

(10) **Patent No.:** **US D443,448 S**

(45) **Date of Patent:** **** Jun. 12, 2001**

(54) **CRIB ENDBOARD FRAME**

(75) Inventors: **Harvey J. Draheim**, Weyauwega; **Scott A. Krueger**, Appleton, both of WI (US)

(73) Assignee: **Simmons Juvenile Products Company, Inc.**, New London, WI (US)

(**) Term: **14 Years**

(21) Appl. No.: **29/129,476**

(22) Filed: **Sep. 14, 2000**

(51) **LOC (7) Cl.** **06-06**

(52) **U.S. Cl.** **D6/505**

(58) **Field of Search** D6/382, 390-395,
D6/505-508; 5/53.1, 907, 279.1, 280, 281,
93.1, 99

(56) **References Cited**

U.S. PATENT DOCUMENTS

D. 280,278	*	8/1985	Brunner et al.	D6/508
D. 409,025	*	5/1999	Draheim et al.	D6/505
D. 410,161		5/1999	Draheim et al.	.	
D. 421,862	*	3/2000	Draheim et al.	D6/505

OTHER PUBLICATIONS

Evenflo, 1990, p. 43, Flare Crib.*
Simmons Juvenile Products Catalog, 1998 (2900 Series).

* cited by examiner

Primary Examiner—Janice E. Seeger

(74) *Attorney, Agent, or Firm*—Hoffman & Baron, LLP

(57) **CLAIM**

The ornamental design of a crib endboard frame, as shown and described.

DESCRIPTION

FIG. 1 is a top perspective view of a crib endboard frame showing our new design;

FIG. 2 is a top plan view thereof;

FIG. 3 is a front elevation view thereof;

FIG. 4 is a side elevation view thereof, the opposite side being a mirror-image thereof;

FIG. 5 is an enlarged sectional view taken along Line 5—5 of FIG. 2; and,

FIG. 6 is an enlarged sectional view taken along Line 6—6 of FIG. 2.

The bottom and rear views (not shown) form no part of the claimed design. The subject matter shown in broken lines forms no part of the claimed design.

1 Claim, 4 Drawing Sheets

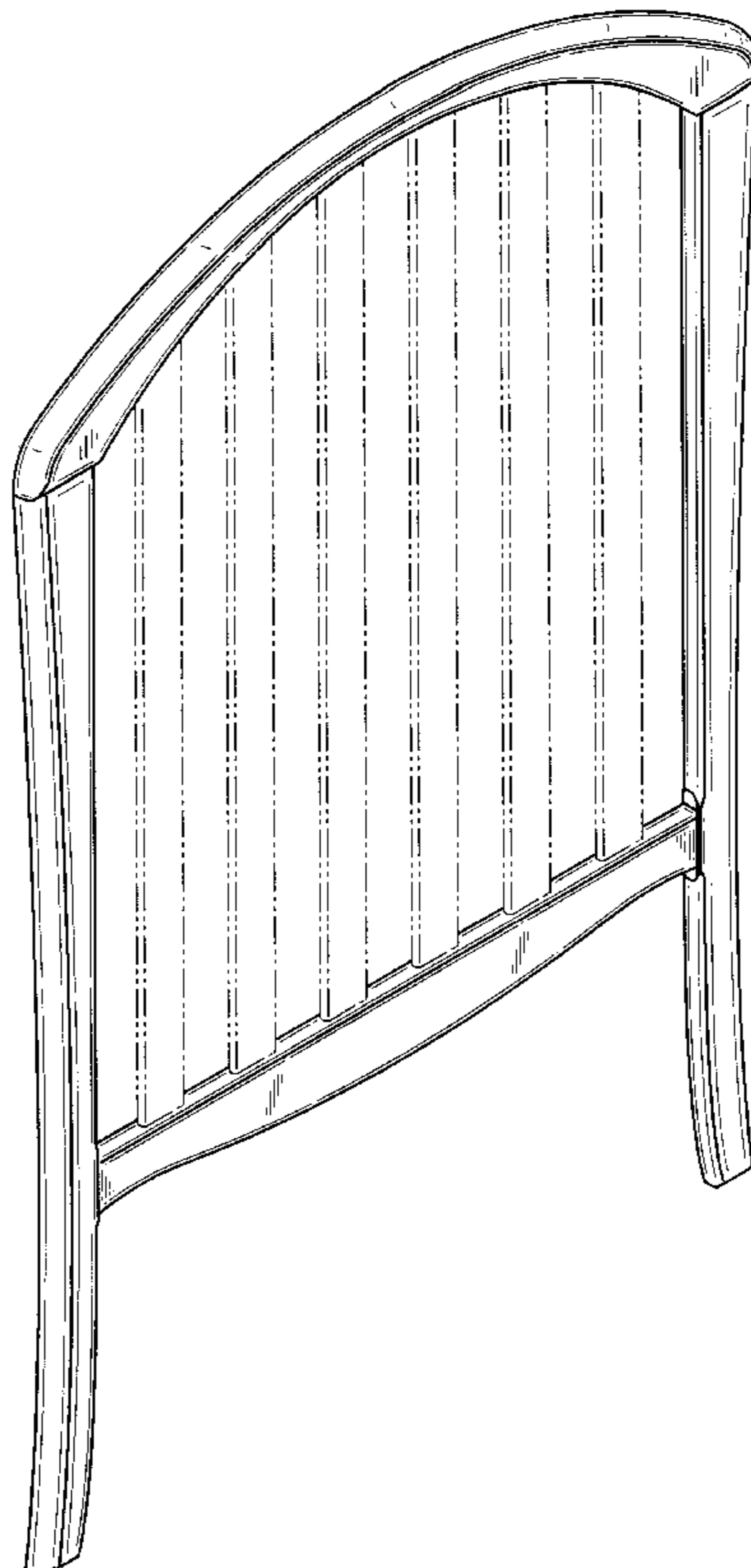


FIG. 1

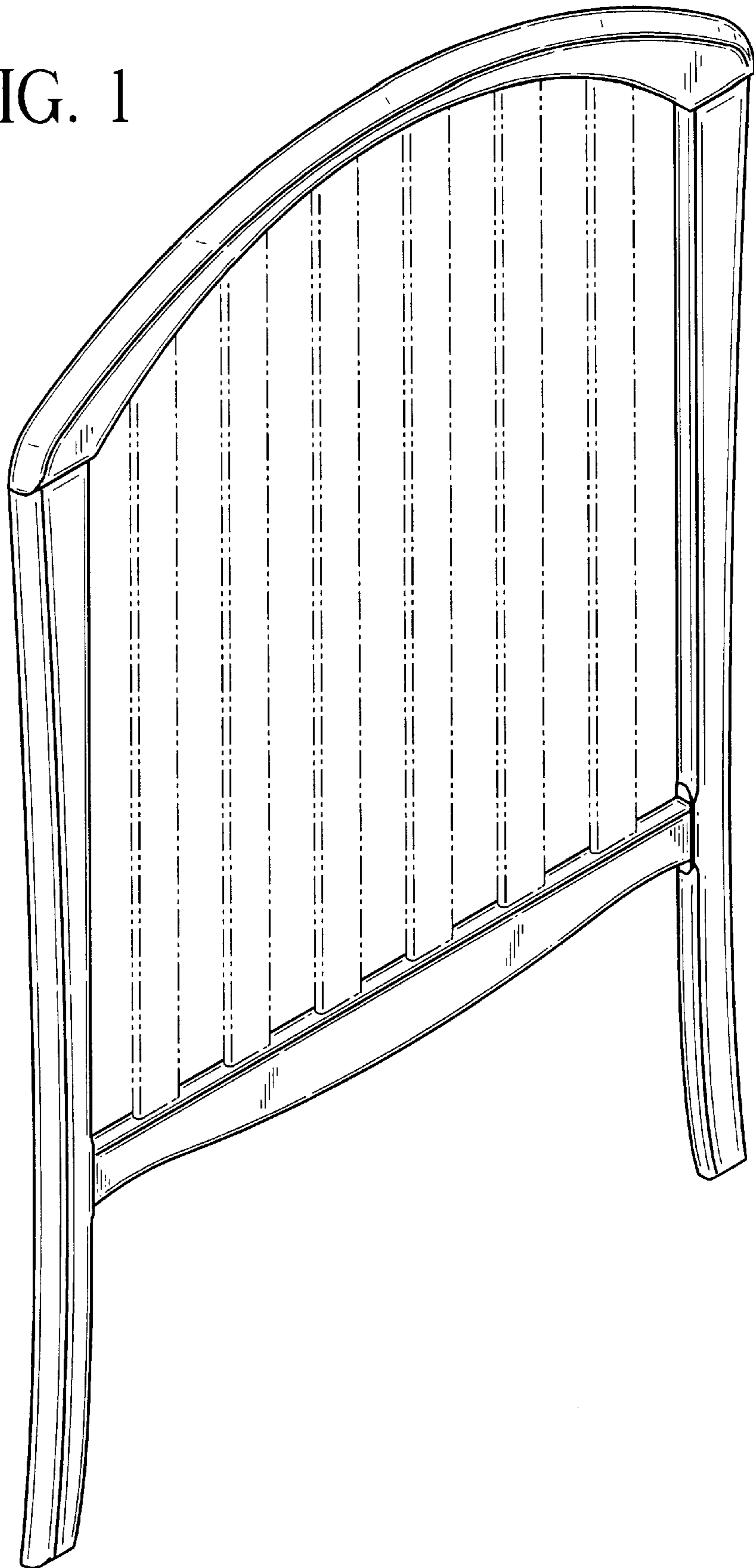


FIG. 2




FIG. 3

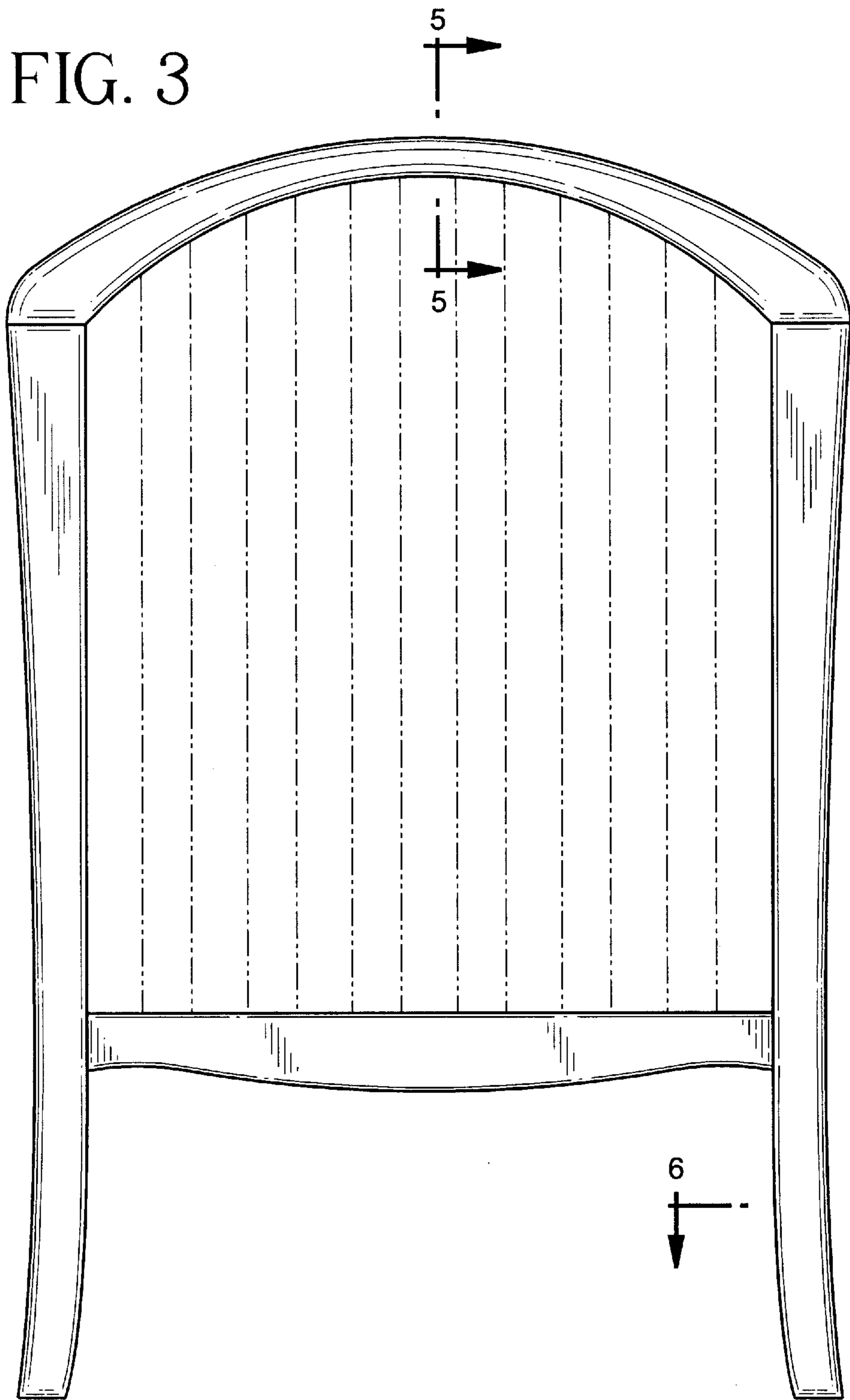


FIG. 4



FIG. 5

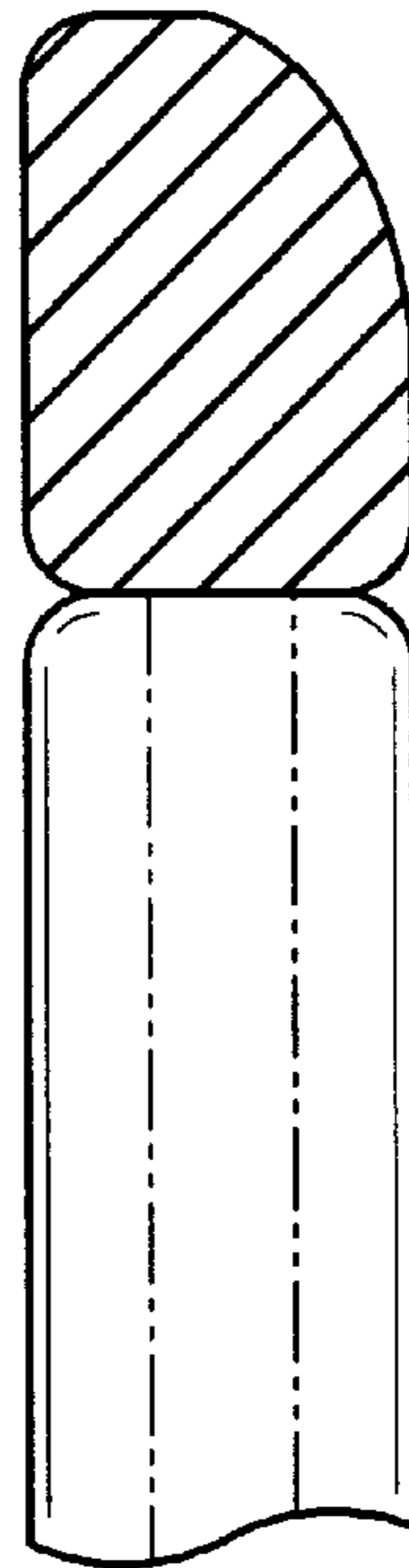


FIG. 6

