



US00D443023S

(12) **United States Design Patent**  
**Wang**

(10) **Patent No.:** **US D443,023 S**

(45) **Date of Patent:** **\*\* May 29, 2001**

(54) **HANDLE OF LONG-HANDLED SPRINKLER**

D. 421,481 \* 3/2000 Kuo ..... D23/223

2,289,889 \* 7/1942 Stick et al. .... 239/530

5,615,837 \* 4/1997 Roman ..... 239/530

(75) Inventor: **King-Yuan Wang**, Changhua Hsien  
(TW)

\* cited by examiner

(73) Assignee: **Yuan Mei Corp.**, Changhua Hsien  
(TW)

*Primary Examiner*—Robin V. Taylor

(74) *Attorney, Agent, or Firm*—Bacon & Thomas, PLLC

(\*\*) Term: **14 Years**

(57) **CLAIM**

(21) Appl. No.: **29/125,380**

The ornamental design for “handle of long-handled sprin-  
kler”, as shown and described.

(22) Filed: **Jun. 22, 2000**

**DESCRIPTION**

(51) **LOC (7) Cl.** ..... **23-01**

(52) **U.S. Cl.** ..... **D23/223**

(58) **Field of Search** ..... D23/213, 223,  
D23/226; 239/530–532, 525

FIG. 1 is a perspective view of handle of long-handled  
sprinkler showing my new design.

FIG. 2 is a front view thereof;

FIG. 3 is a rear view thereof;

FIG. 4 is a left and right side view thereof,

FIG. 5 is a top view thereof; and,

FIG. 6 is a bottom view thereof.

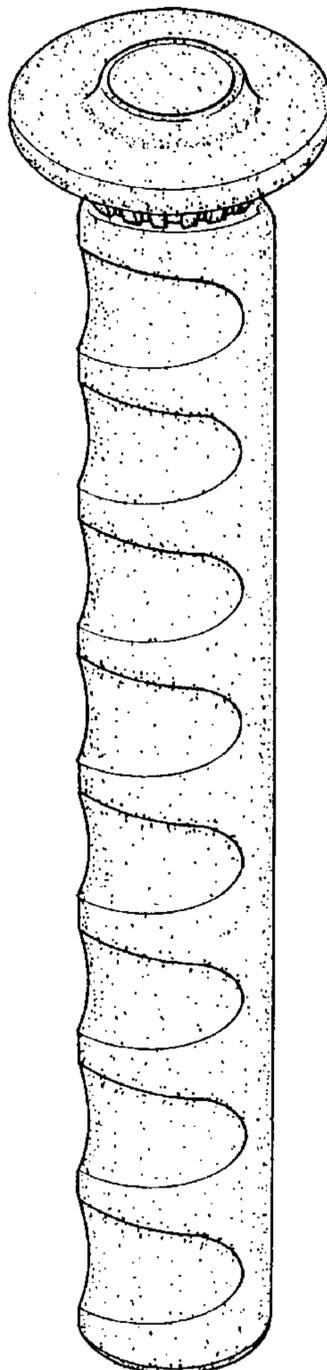
(56) **References Cited**

**U.S. PATENT DOCUMENTS**

D. 390,914 \* 2/1998 Wang ..... D23/223

D. 417,255 \* 11/1999 Kuo ..... D23/223

**1 Claim, 3 Drawing Sheets**



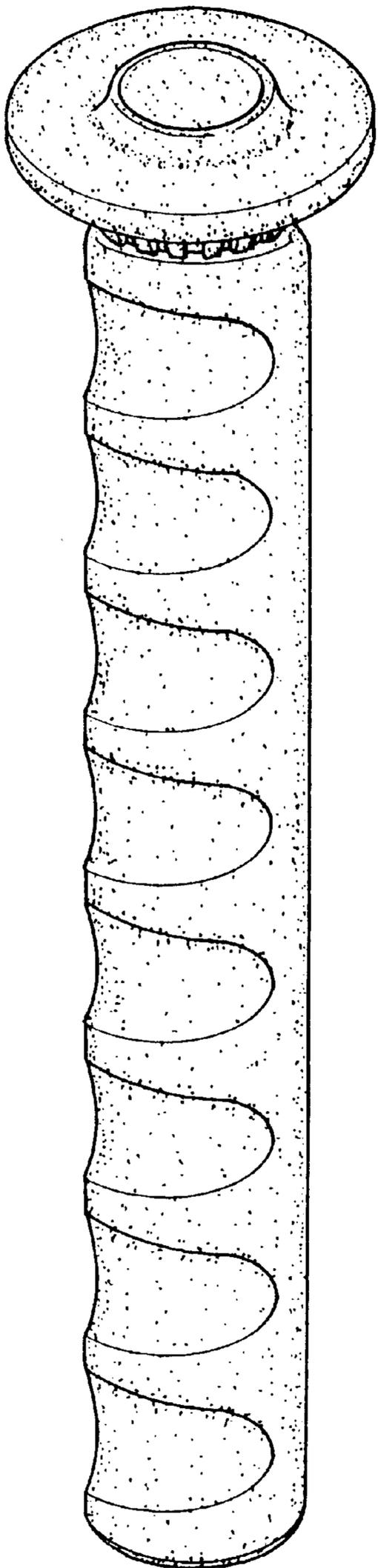


FIG. 1

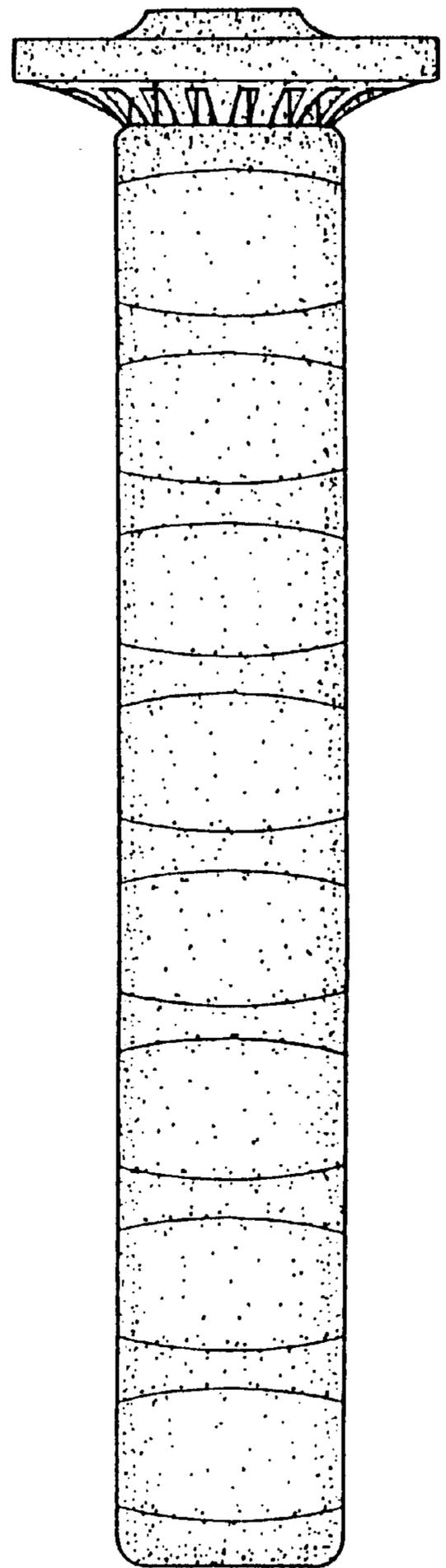


FIG. 2

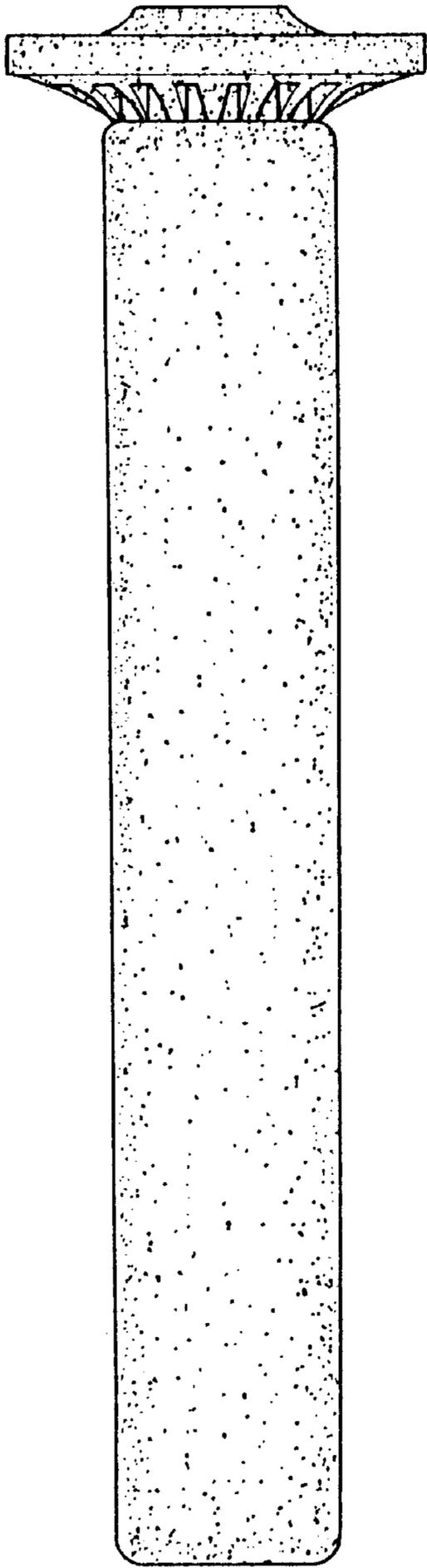


FIG. 3

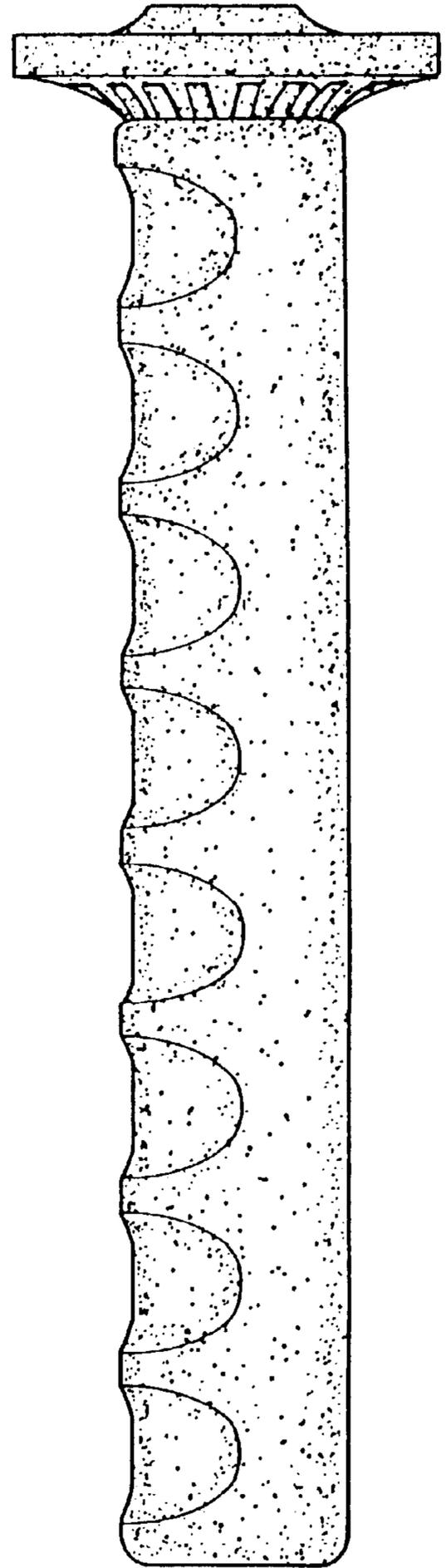


FIG. 4

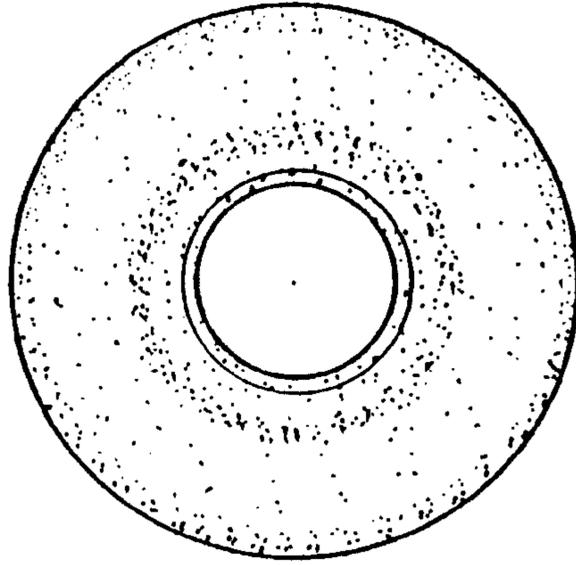


FIG. 5

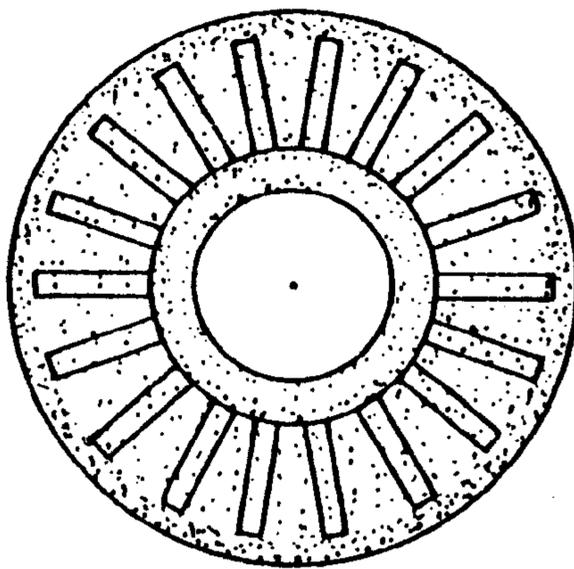


FIG. 6