



US00D442459S

(12) **United States Design Patent**  
**Wilkinson**

(10) **Patent No.:** **US D442,459 S**

(45) **Date of Patent:** **\*\* May 22, 2001**

- (54) **CULTIVATING BLADE**
- (75) Inventor: **John Raymond Wilkinson**, Atherton (AU)
- (73) Assignee: **Wilkinsons Blacksmiths Pty Ltd.**, Atherton (AU)
- (\*\*) Term: **14 Years**
- (21) Appl. No.: **29/120,067**
- (22) Filed: **Mar. 14, 2000**
- (30) **Foreign Application Priority Data**  
Sep. 14, 1999 (AU) ..... 2981/99
- (51) **LOC (7) Cl.** ..... **08-03**
- (52) **U.S. Cl.** ..... **D8/98; D8/20; D15/139**
- (58) **Field of Search** ..... D8/20, 98, 70; D15/139; 172/41, 42, 43, 121, 123, 540
- (56) **References Cited**  
**U.S. PATENT DOCUMENTS**  
D. 349,837 \* 8/1994 Glesser ..... D8/20  
D. 416,567 \* 11/1999 Vogelsanger ..... D8/70  
4,043,399 \* 8/1977 Morrison ..... 172/42

4,191,259	*	3/1980	Boren	.....	172/43
4,346,764	*	8/1982	Rossi	.....	172/123
4,360,065	*	11/1982	Jenison et al.	.....	172/119
4,421,176	*	12/1983	Tuggle et al.	.....	172/41
4,939,854	*	7/1990	Boren	.....	172/42

**FOREIGN PATENT DOCUMENTS**

656509 2/1995 (AU) .

\* cited by examiner

*Primary Examiner*—Philip S. Hyder

(74) *Attorney, Agent, or Firm*—Fredrikson & Byron, P.A.

(57) **CLAIM**

The ornamental design for a cultivating blade, as shown and described.

**DESCRIPTION**

FIG. 1 is a Bottom plan view embodying my design;  
FIG. 2 is a top plan view thereof;  
FIG. 3 is a left side isometric view thereof;  
FIG. 4 is a right side view thereof;  
FIG. 5 is a front view thereof; and,  
FIG. 6 is a left side view.

**1 Claim, 1 Drawing Sheet**

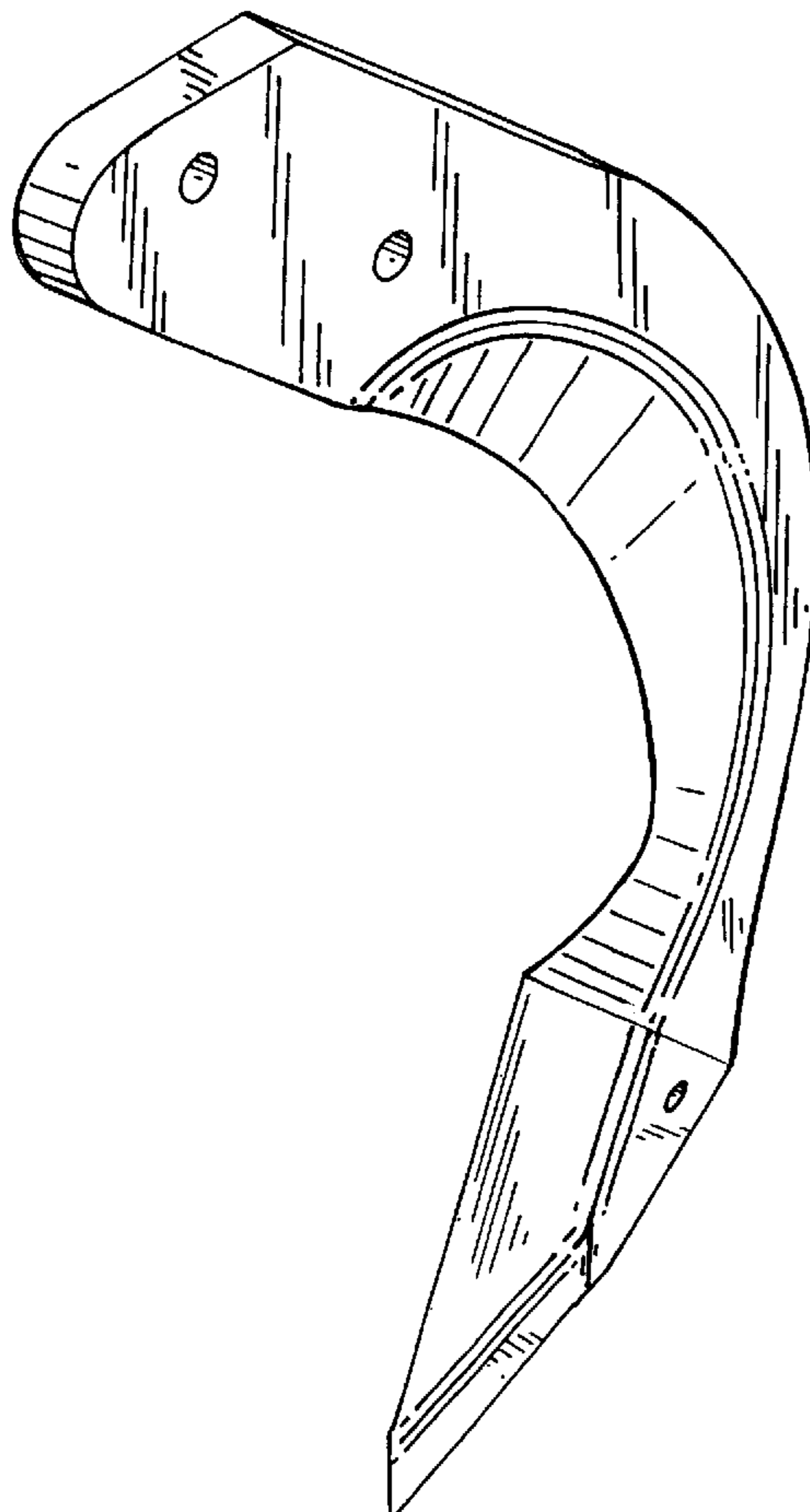


Fig. 3.

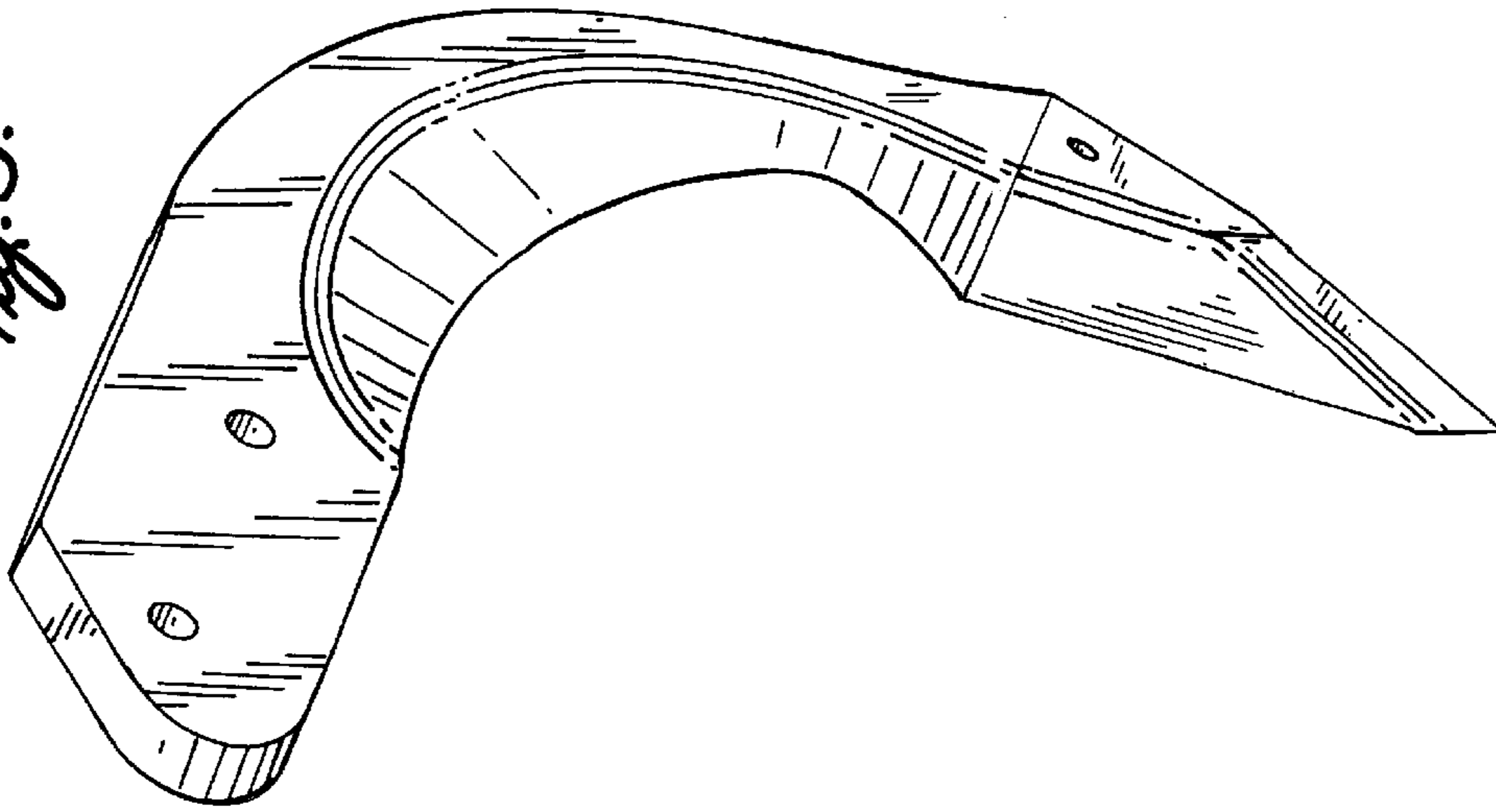


Fig. 2.




Fig. 6

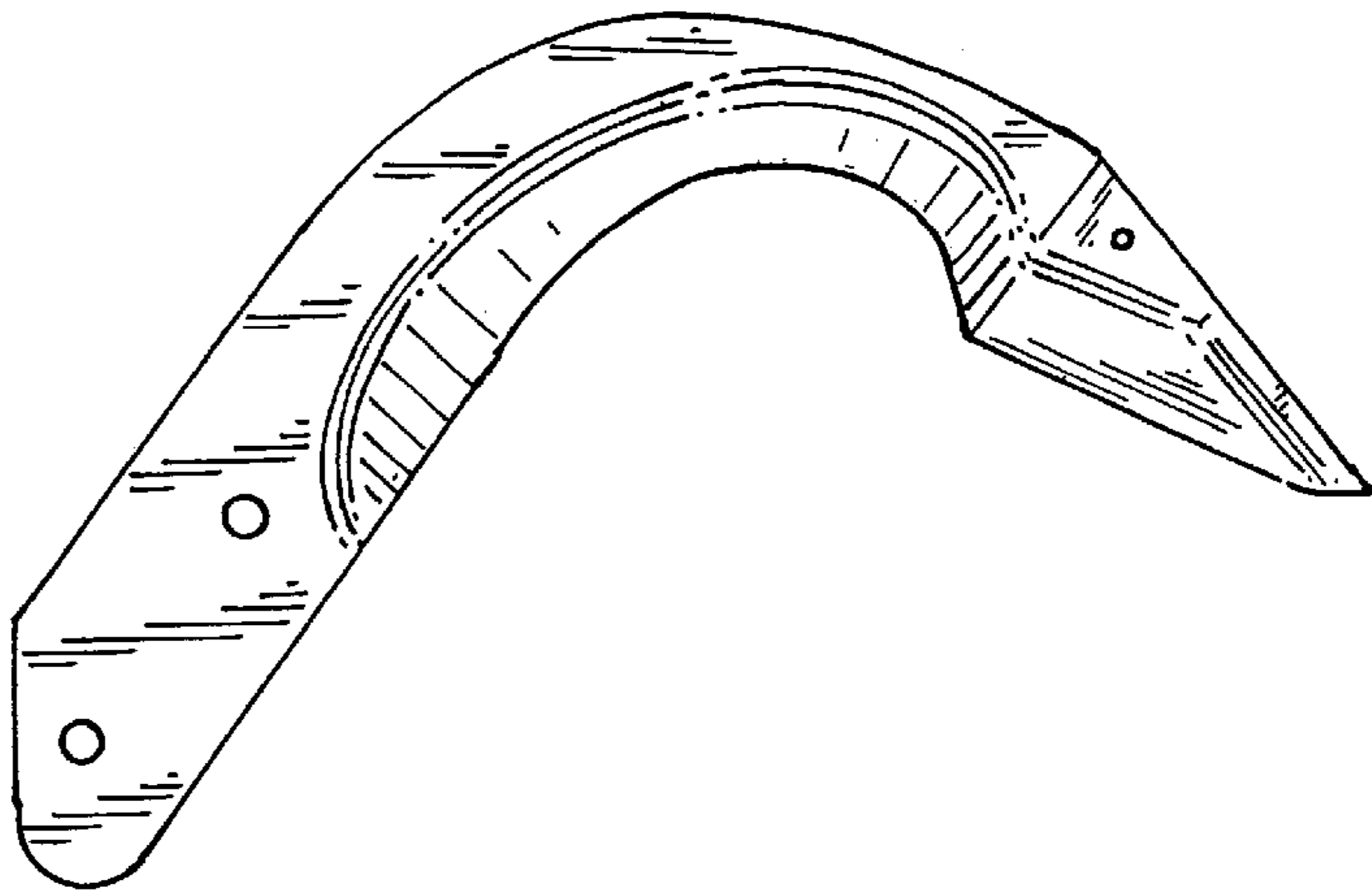


Fig. 5.

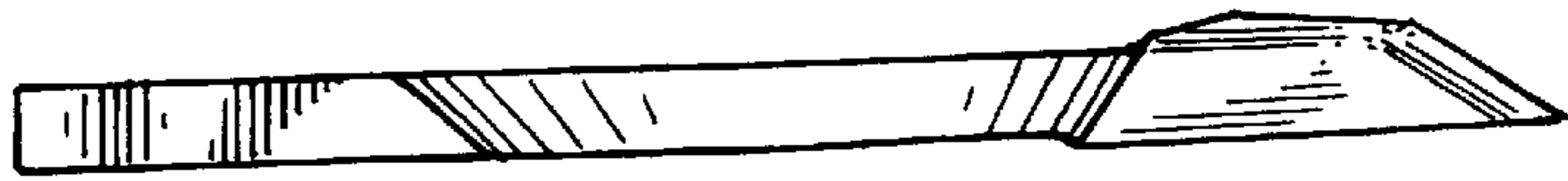


Fig. 1.



Fig. 4.

