



US00D442053S

(12) **United States Design Patent**
Jimenez

(10) **Patent No.:** **US D442,053 S**

(45) **Date of Patent:** **** May 15, 2001**

(54) **WALLBOARD SAW**

(75) **Inventor:** **Eduardo J. Jimenez**, Avon, CT (US)

(73) **Assignee:** **The Stanley Works**, New Britain, CT (US)

(**) **Term:** **14 Years**

(21) **Appl. No.:** **29/127,598**

(22) **Filed:** **Aug. 10, 2000**

(51) **LOC (7) Cl.** **08-03**

(52) **U.S. Cl.** **D8/95**

(58) **Field of Search** D8/95, 96, 97,
D8/98, 99, 107; D22/118; 30/513, 517,
519, 509, 506

(56) **References Cited**

U.S. PATENT DOCUMENTS

D. 305,257	*	12/1989	Bendickson et al.	D22/118
D. 358,529	*	5/1995	Rich	D22/118
D. 359,789	*	6/1995	Seber et al.	D22/118
D. 368,633	*	4/1996	Nakayama	D8/95
D. 375,243	*	11/1996	Hasegawa	D22/118

D. 375,995	*	11/1996	Thompson	D22/118
D. 397,190	*	8/1998	Balolia	D22/118
4,411,068	*	10/1983	Theodorides	30/517
5,448,833	*	9/1995	Coon	30/142
5,661,908	*	9/1997	Chen	30/125

* cited by examiner

Primary Examiner—Philip S. Hyder

(74) *Attorney, Agent, or Firm*—Pillsbury Winthrop LLP

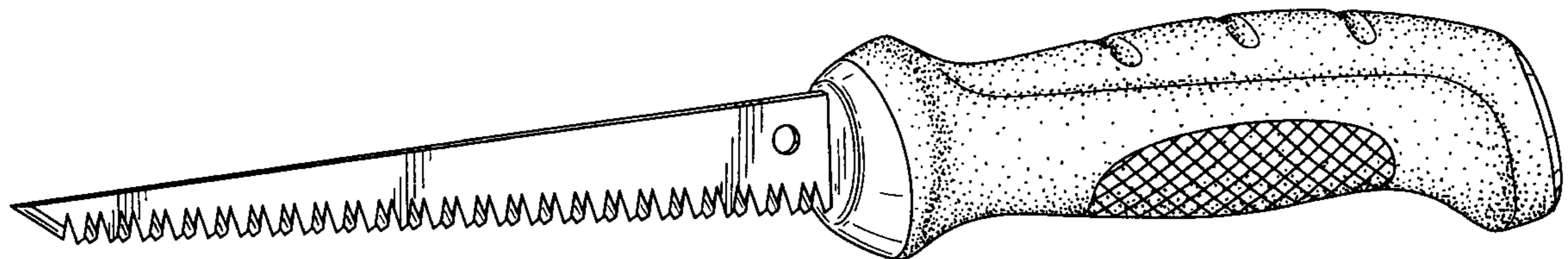
(57) **CLAIM**

The ornamental design for a wallboard saw, as shown and described.

DESCRIPTION

FIG. 1 is a perspective view of a wallboard saw showing my design, looking downwardly at a front and left side thereof; FIG. 2 is a left side elevational view of the wallboard saw; FIG. 3 is a right side elevational view of the wallboard saw; FIG. 4 a top plan view of the wallboard saw; FIG. 5 is a bottom plan view of the wallboard saw; FIG. 6 is a front elevational view of the wallboard saw; and, FIG. 7 is a rear elevational view of the wallboard saw.

1 Claim, 3 Drawing Sheets



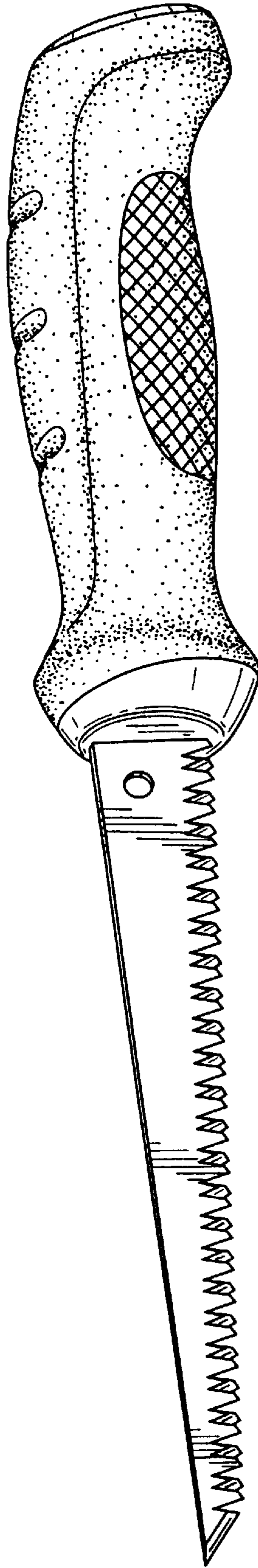


FIG. 1

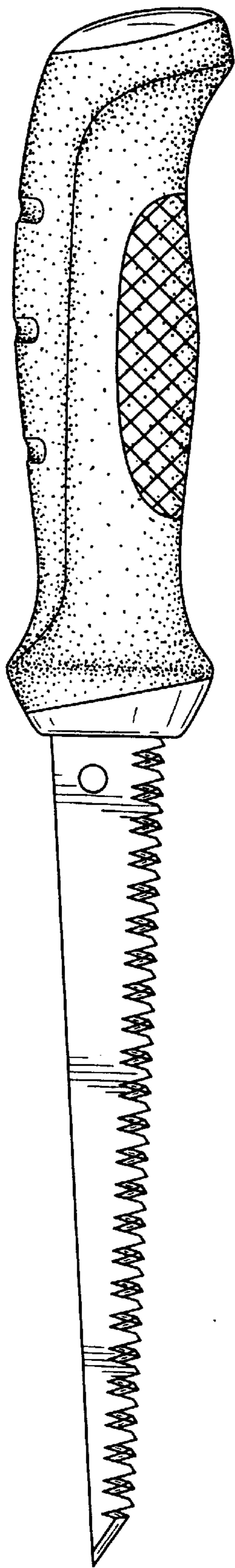


FIG. 2

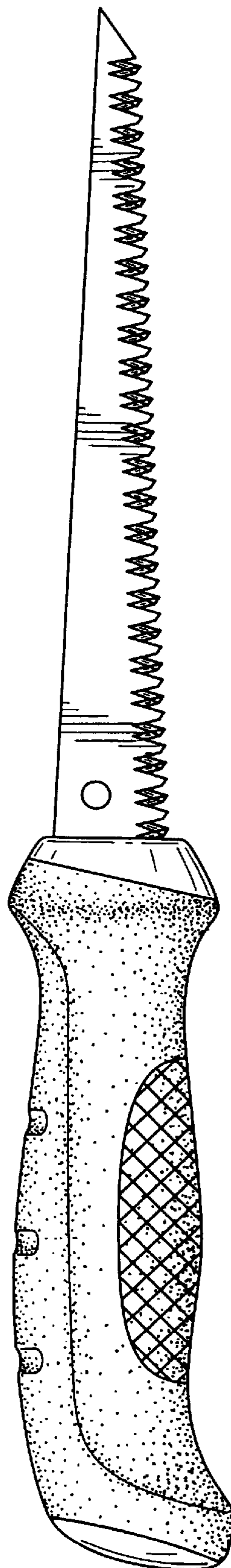


FIG. 3




FIG. 4

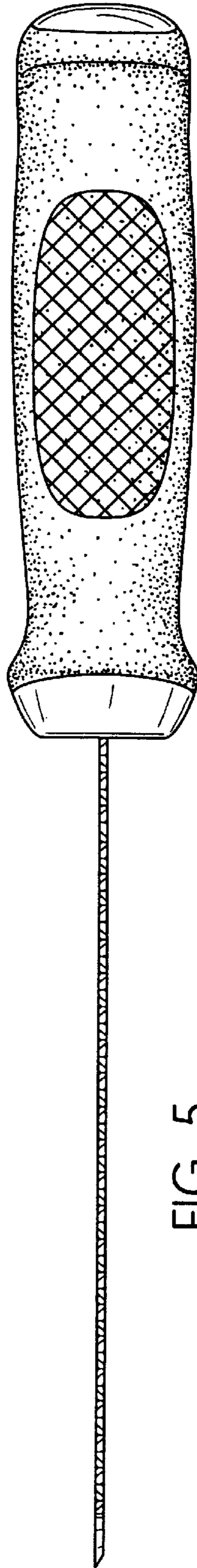


FIG. 5

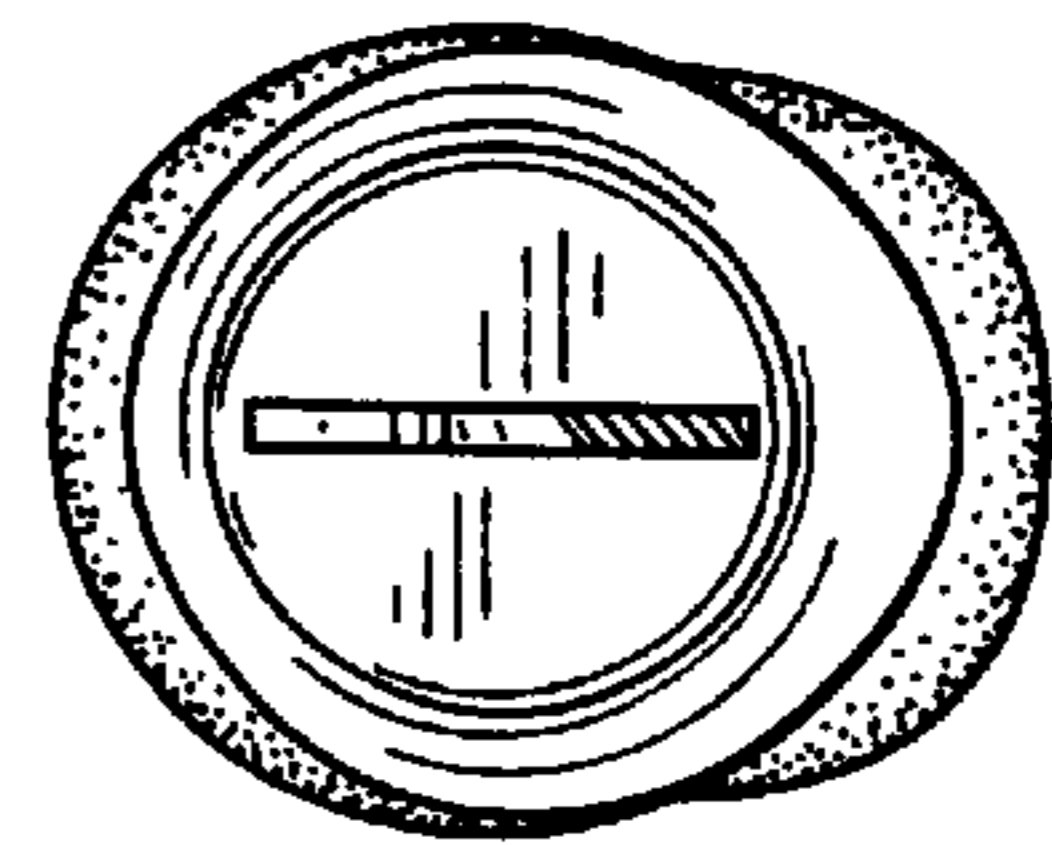


FIG. 6

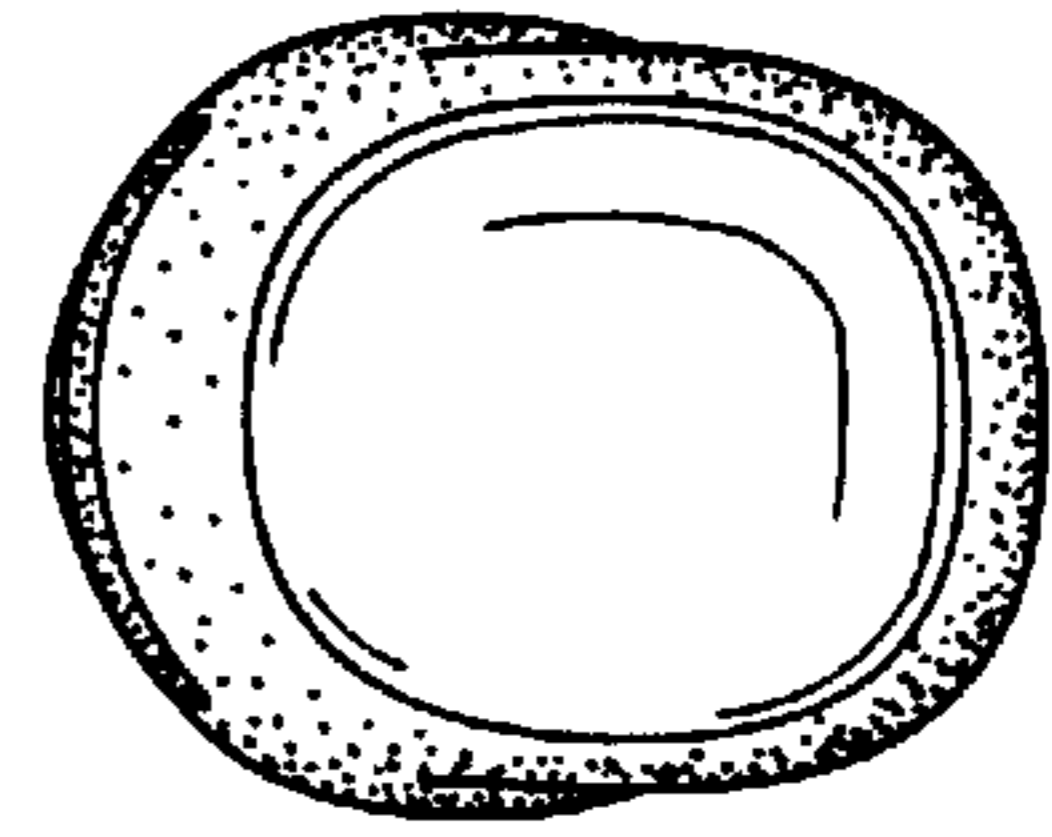


FIG. 7