



US00D440722S

(12) **United States Design Patent**
Walker

(10) **Patent No.:** **US D440,722 S**

(45) **Date of Patent:** **** Apr. 17, 2001**

(54) **HAMPER**

(75) **Inventor:** **David Walker**, Chester, PA (US)

(73) **Assignee:** **Zenith Products Corp.**, New Castle, DE (US)

(**) **Term:** **14 Years**

(21) **Appl. No.:** **29/121,442**

(22) **Filed:** **Apr. 6, 2000**

(51) **LOC (7) Cl.** **07-07**

(52) **U.S. Cl.** **D32/37**

(58) **Field of Search** D32/37; 220/254,
220/675, 676, 908, 909, 910, 911, 913;
232/43.2, 1 R, 1 B; D6/432, 433, 434,
435

(56) **References Cited**

U.S. PATENT DOCUMENTS

- D. 147,724 * 10/1947 Gleitsman D32/37
- D. 183,315 * 8/1958 Junker et al. D32/37
- D. 218,700 * 9/1970 Levin D32/37

- D. 274,662 * 7/1984 Fausel D32/37
- D. 293,383 * 12/1987 Thompson D32/37
- D. 353,237 * 12/1994 Banker D32/37
- D. 394,532 * 5/1998 Burgin et al. D32/37
- D. 422,807 * 4/2000 Tisbo et al. D6/433 X

* cited by examiner

Primary Examiner—Cynthia E Ramirez

(74) *Attorney, Agent, or Firm*—Edgar A. Zarins; Lloyd D. Doigan

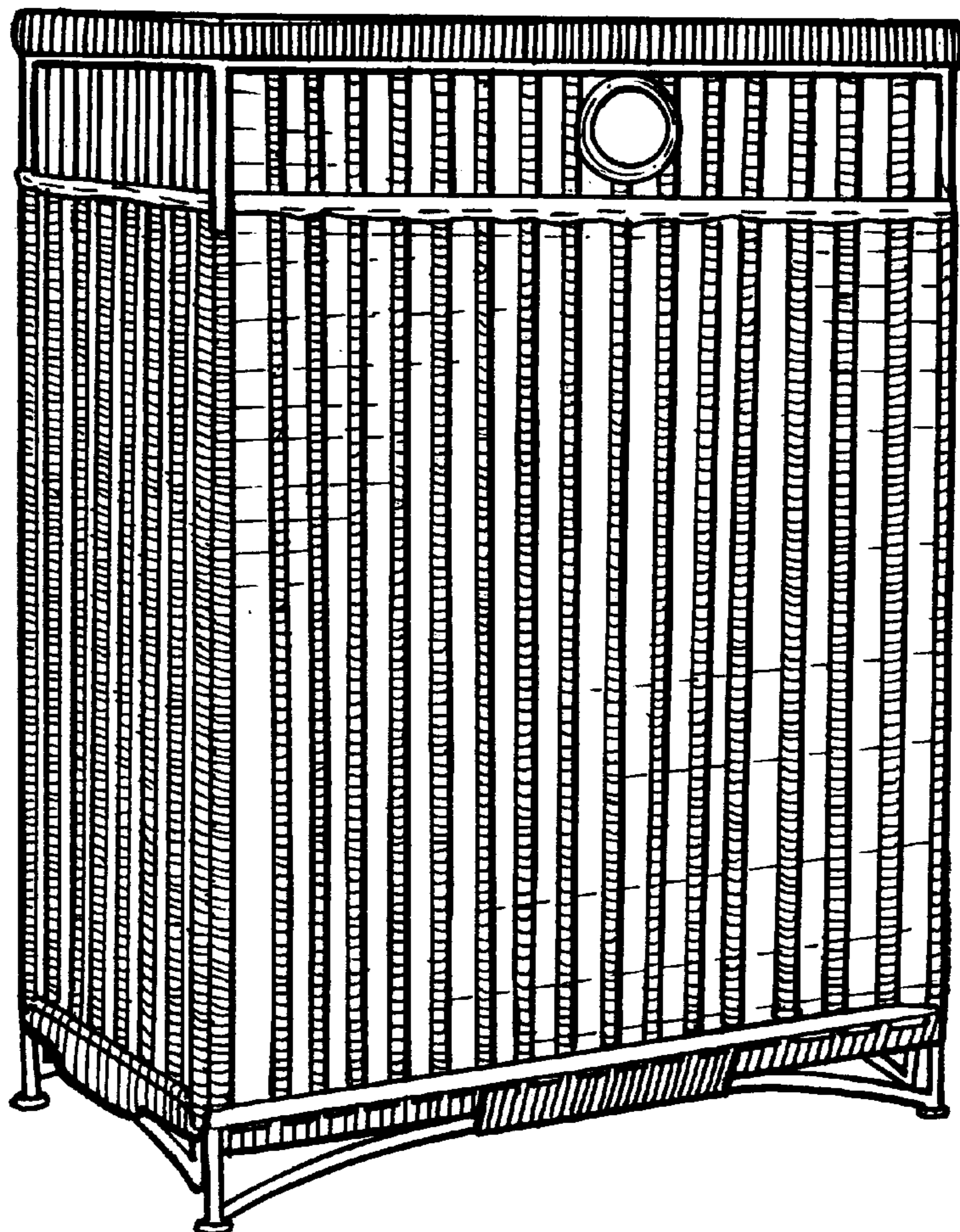
(57) **CLAIM**

The ornamental design for a hamper, as shown and described.

DESCRIPTION

FIG. 1 is a perspective view of a hamper showing my new design;
 FIG. 2 is a front elevational view thereof;
 FIG. 3 is a left side view thereof, the opposite side being a mirror image of the side shown;
 FIG. 4 is a top plan view thereof; and,
 FIG. 5 is a bottom plan view thereof.

1 Claim, 2 Drawing Sheets






Fig-1




Fig-2




Fig-3




Fig-4




Fig-5