



US00D438699S

(12) **United States Design Patent**  
**Campman**

(10) **Patent No.:** **US D438,699 S**

(45) **Date of Patent:** **\*\* Mar. 13, 2001**

(54) **BATON HOLDER**

(76) **Inventor:** **James P. Campman**, 329 Bendhill Rd.,  
Fredonia, PA (US) 16124

(\*\*) **Term:** **14 Years**

(21) **Appl. No.:** **29/125,052**

(22) **Filed:** **Jun. 19, 2000**

(51) **LOC (7) Cl.** ..... **03-01**

(52) **U.S. Cl.** ..... **D3/215**

(58) **Field of Search** ..... D3/215, 221, 229,  
D3/220, 222; 224/914, 911, 247, 675, 677,  
904, 251; D20/22; D30/155; 40/300

(56) **References Cited**

**U.S. PATENT DOCUMENTS**

- D. 246,591 \* 12/1977 Sollazzi ..... D20/22
- D. 283,043 \* 3/1986 Pitts ..... D3/222
- D. 347,522 \* 6/1994 Beltran ..... D3/229
- D. 370,386 \* 6/1996 Pallesen ..... D20/22 X

- D. 386,612 \* 11/1997 Starrett ..... D3/229
- D. 405,258 \* 2/1999 Newbould, Jr. .... D3/229
- 3,360,877 \* 1/1968 Estep ..... D20/22
- 5,906,303 \* 5/1999 Carone et al. .... 224/251

\* cited by examiner

*Primary Examiner*—Louis S. Zarfes

*Assistant Examiner*—Catherine R. Oliver

(74) *Attorney, Agent, or Firm*—Jacobson, Price, Holman &  
Stern, PLLC

(57) **CLAIM**

The ornamental design for a baton holder, as shown and described.

**DESCRIPTION**

FIG. 1 is a top view of a baton holder showing my new design;

FIG. 2 is a perspective view thereof;

FIG. 3 is a bottom view thereof; and,

FIG. 4 is a side view.

**1 Claim, 1 Drawing Sheet**

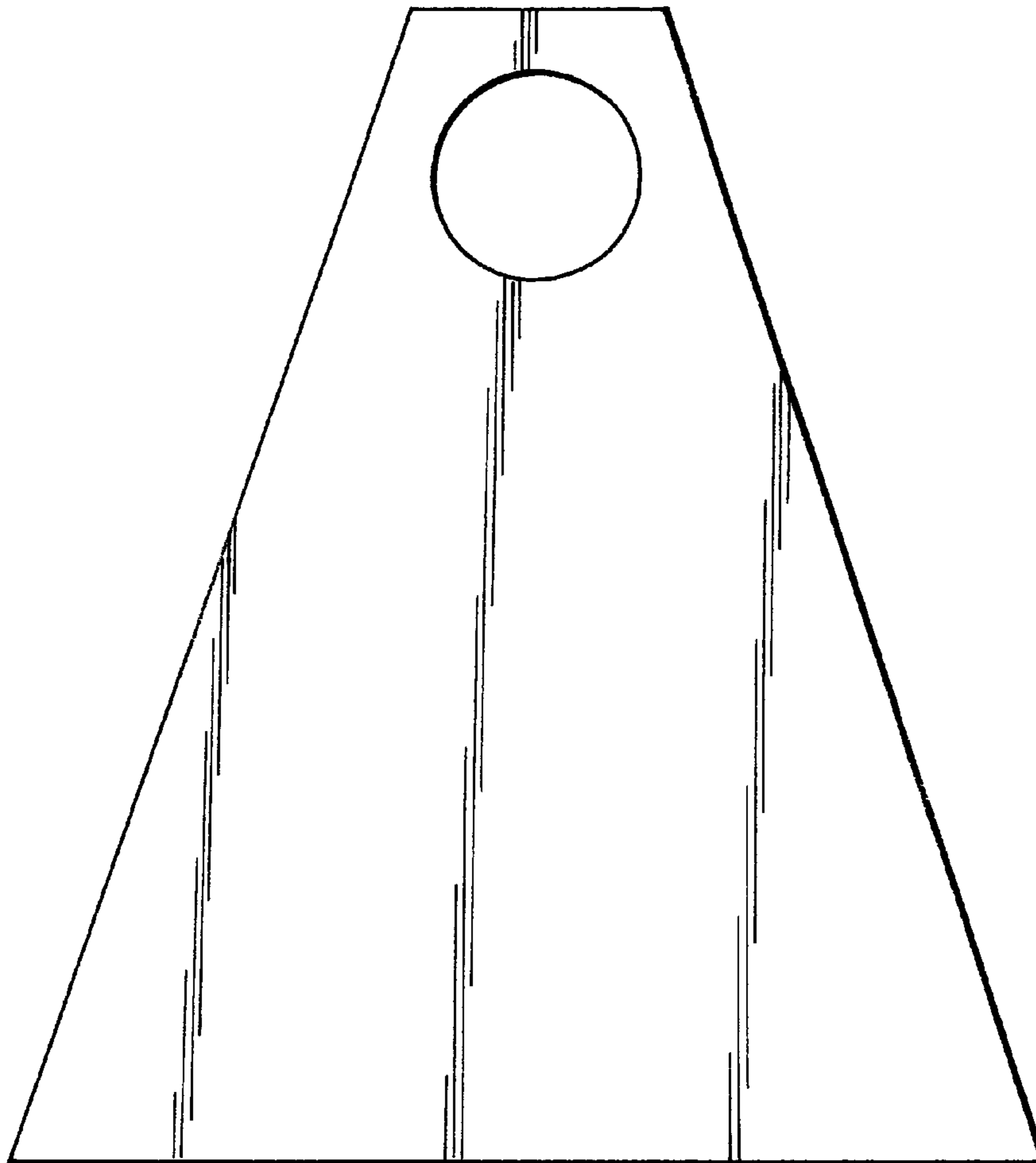


FIG. 1

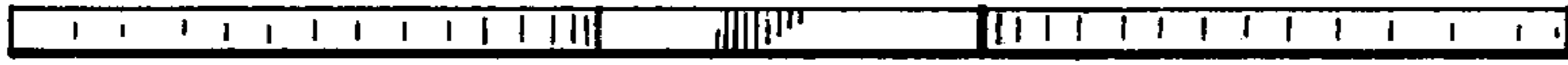


FIG. 2

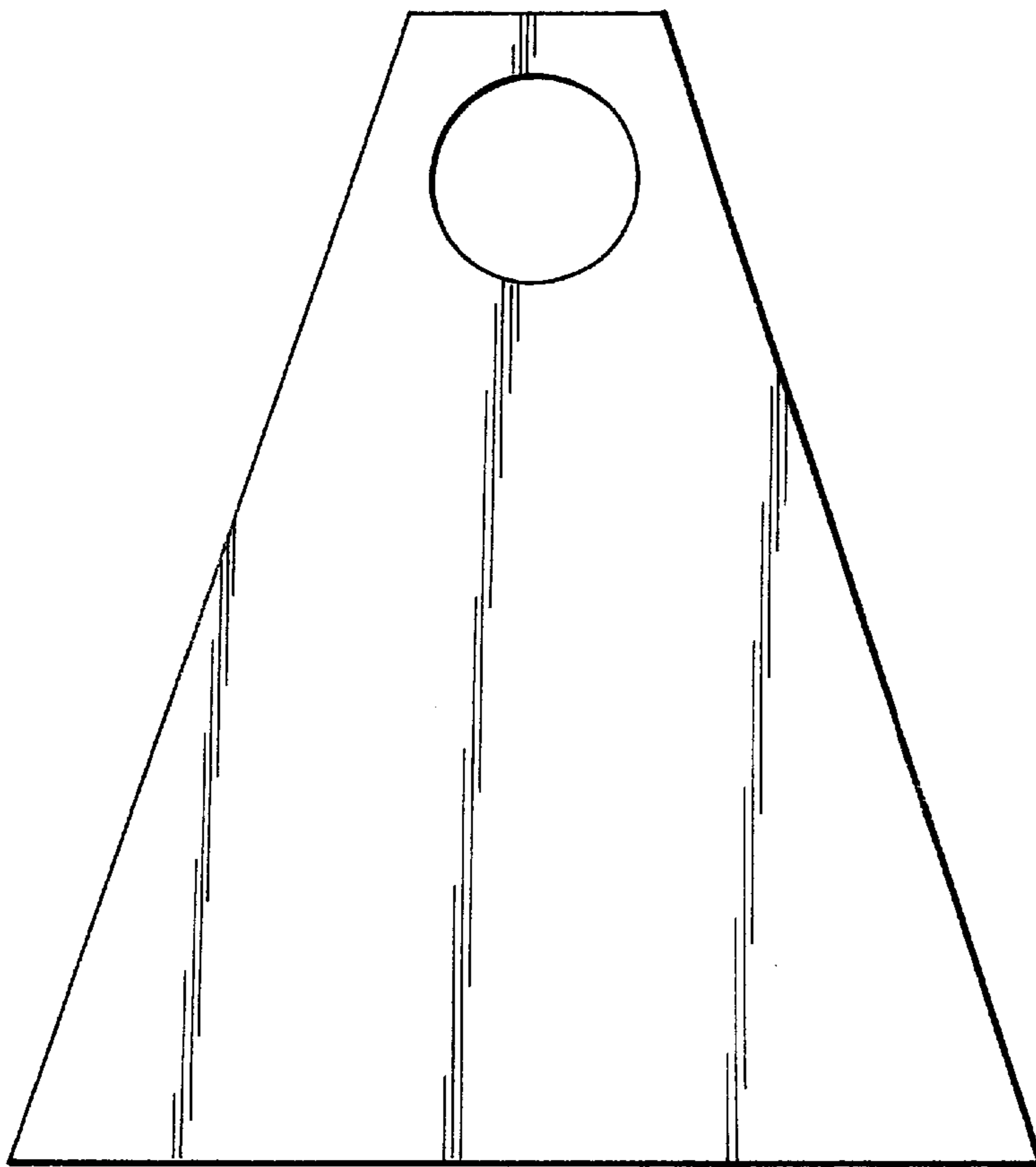


FIG. 4



FIG. 3

