



US00D437737S

(12) **United States Design Patent**
Durbin et al.

(10) **Patent No.:** **US D437,737 S**

(45) **Date of Patent:** **** Feb. 20, 2001**

(54) **SPOON**

(75) Inventors: **Jenel Durbin**, LaGrange, IL (US); **Jimi Ngok Wing Kwok**, Shen Zhen (CN); **Kuan Ming Chen**, Taipei (TW); **Kevin Short**, LaGrange, IL (US)

(73) Assignee: **Wilton Industries, Inc.**, Woodridge, IL (US)

(**) Term: **14 Years**

(21) Appl. No.: **29/116,335**

(22) Filed: **Dec. 30, 1999**

(51) **LOC (7) Cl.** **07-03**

(52) **U.S. Cl.** **D7/647**

(58) **Field of Search** D7/642, 647, 653;
30/325; 416/70 R

(56) **References Cited**

U.S. PATENT DOCUMENTS

- D. 140,264 * 2/1945 Farber D7/647
- D. 248,143 * 6/1978 Cannon et al. D7/647
- D. 264,171 * 5/1982 Velasco D7/647

- D. 298,721 * 11/1988 Rea, Sr. D7/644
- 1,654,965 * 1/1928 Daniels et al. 416/70 R
- 1,784,575 * 12/1930 Carlson 416/70 R
- 2,887,948 * 5/1959 Kramer et al. 100/213
- 2,923,059 * 2/1960 Campagna 30/325
- 3,768,477 * 10/1973 Anders et al. 433/91
- 5,348,023 * 9/1994 McLucas 600/570

* cited by examiner

Primary Examiner—Caron D. Veynar

(74) *Attorney, Agent, or Firm*—Piper Marbury Rudnick & Wolfe

(57) **CLAIM**

The ornamental design for a spoon, as shown.

DESCRIPTION

FIG. 1 is a perspective view of the spoon of the invention; FIG. 2 is a top plan view thereof; FIG. 3 is a bottom plan view thereof; FIG. 4 is a right side elevational view thereof; FIG. 5 is a rear elevational view thereof; and, FIG. 6 is a front elevational view thereof.

1 Claim, 1 Drawing Sheet

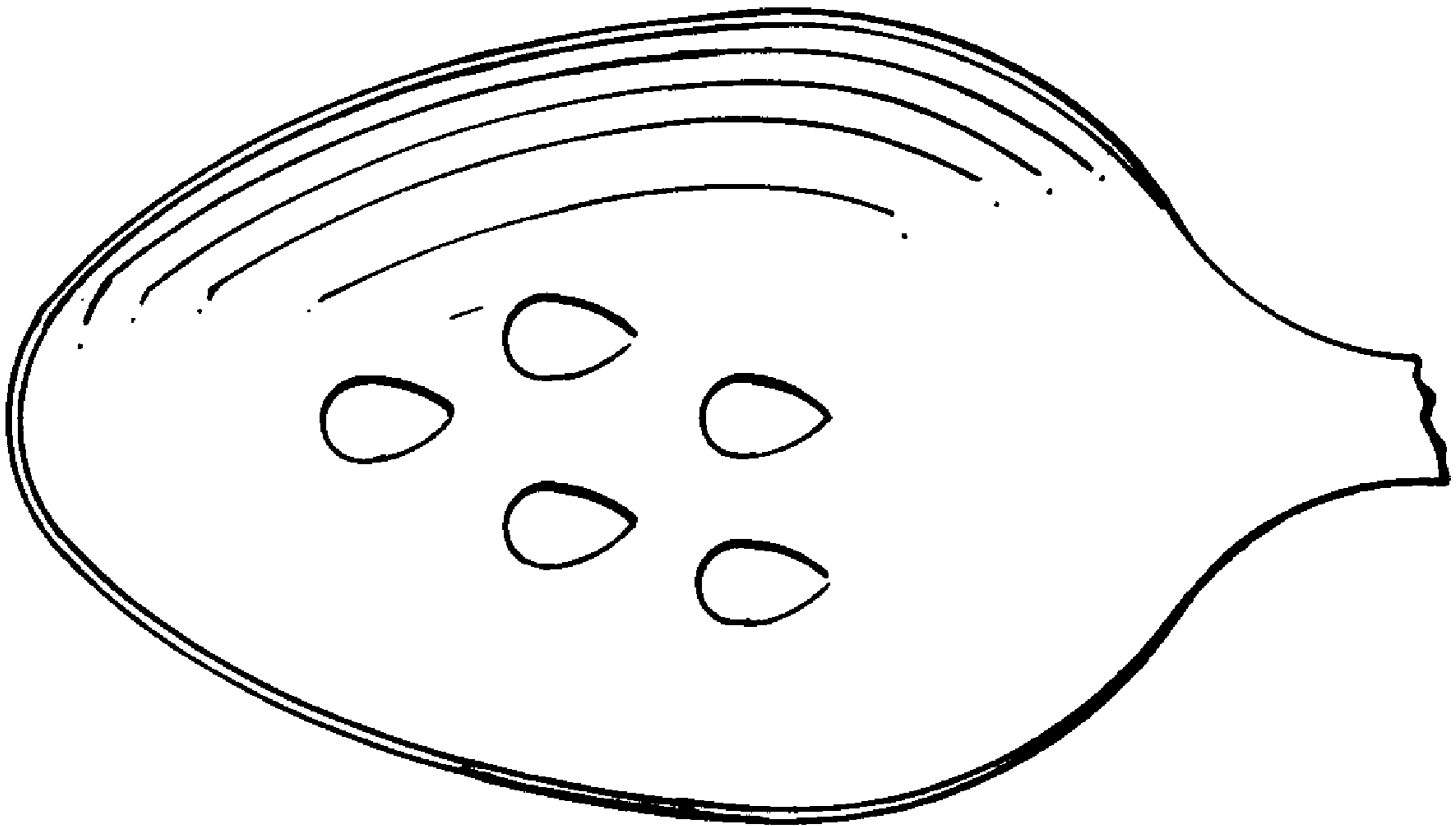


FIG. 1

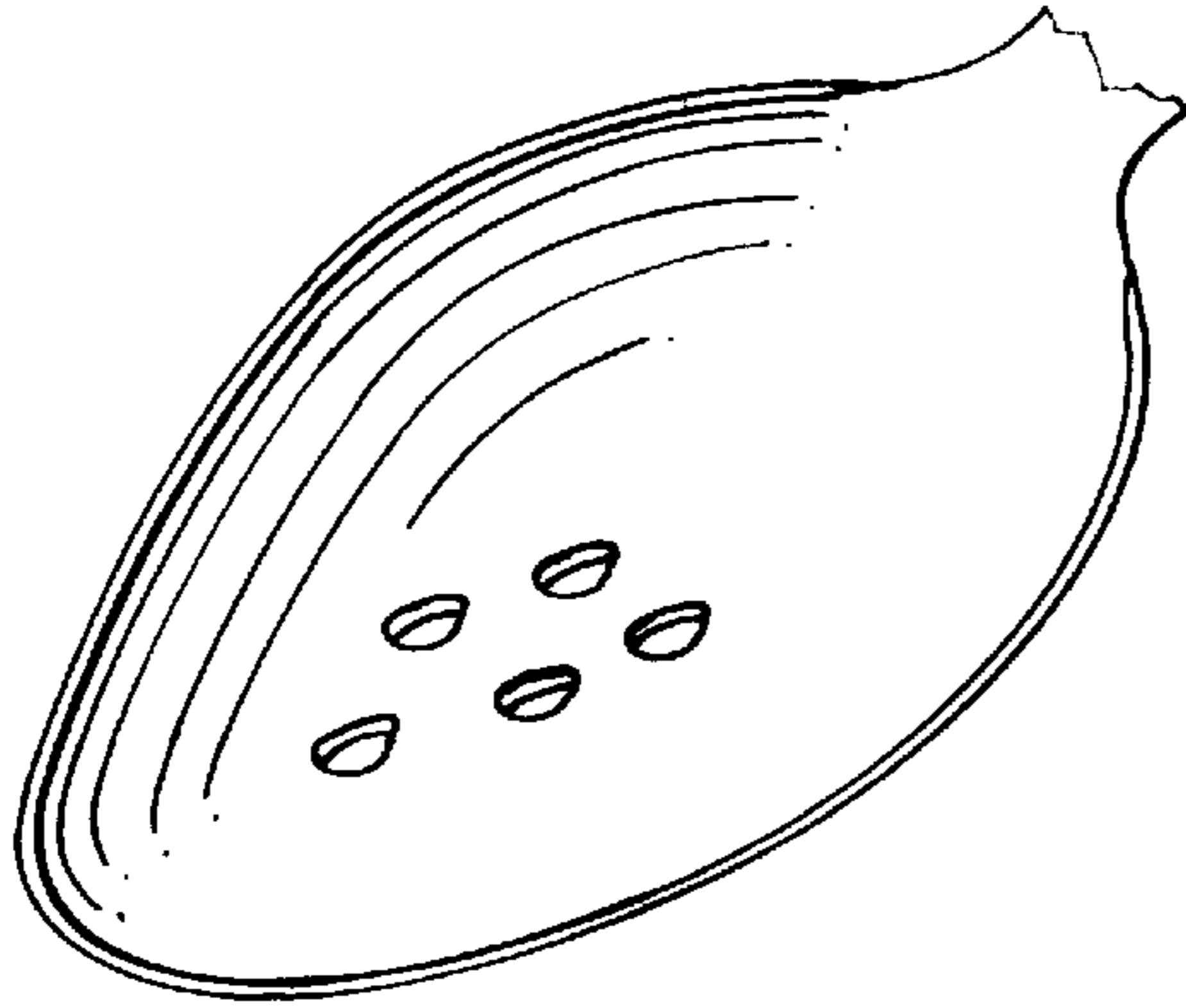


FIG. 2

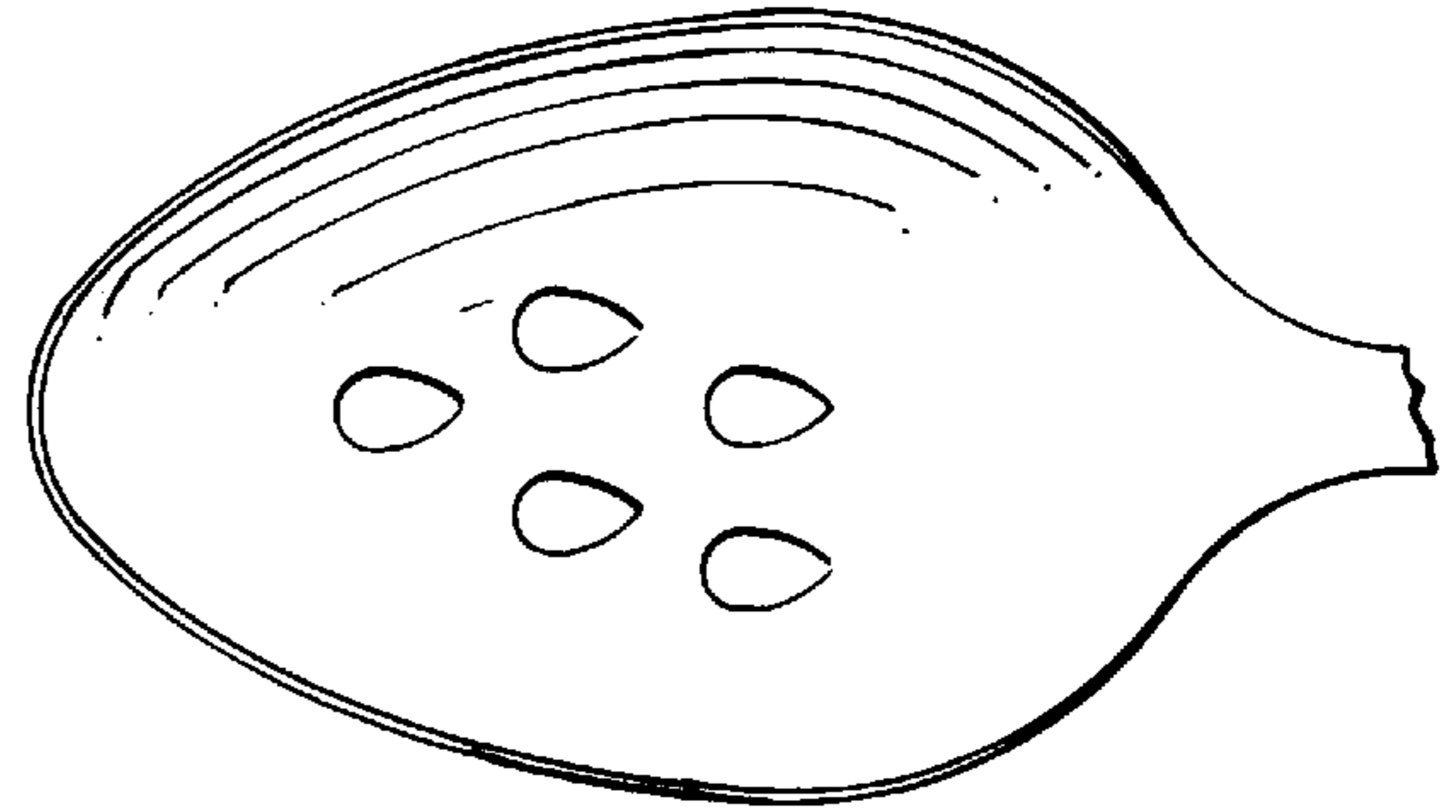


FIG. 3

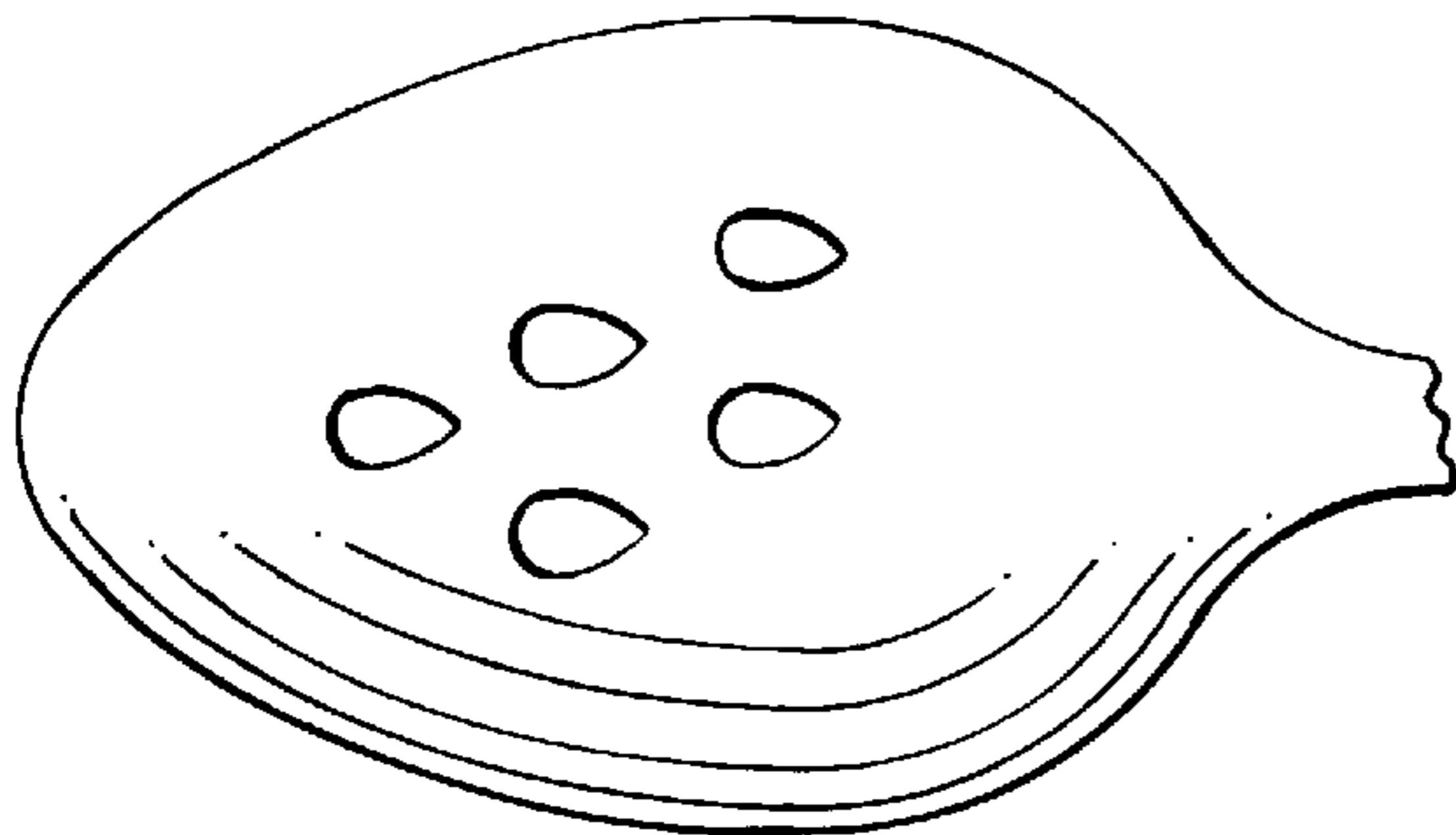


FIG. 4

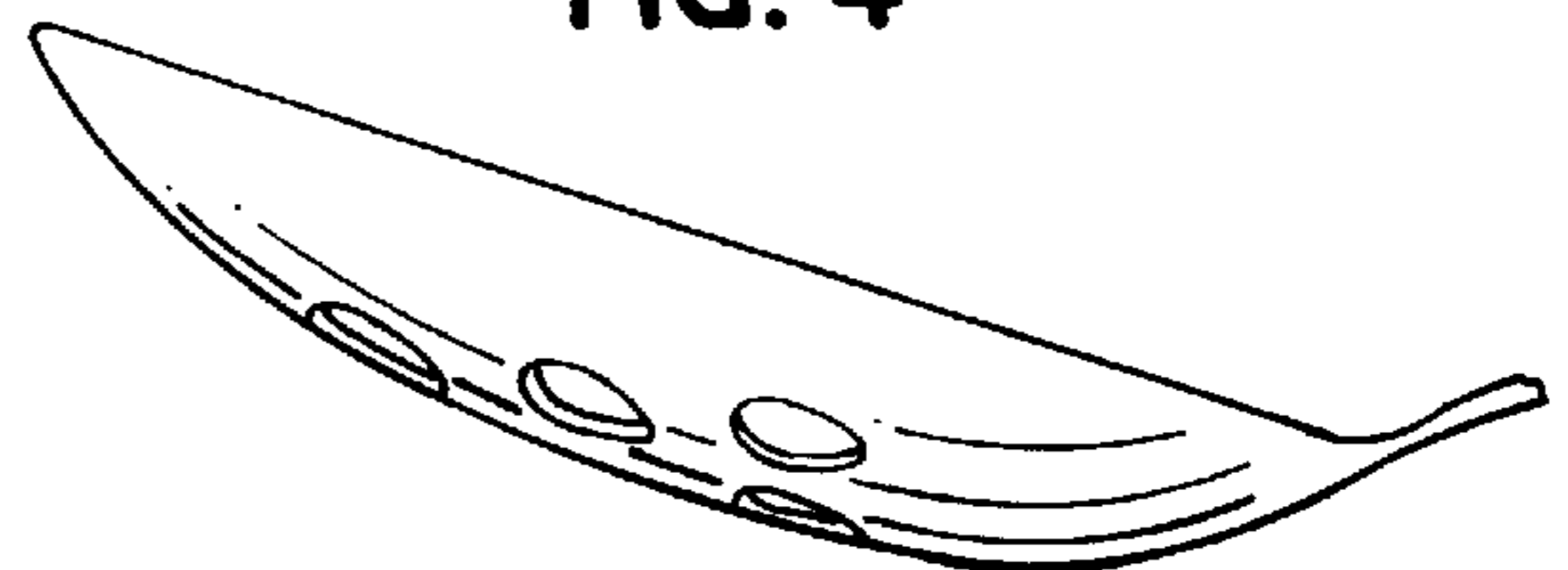


FIG. 5




FIG. 6

