



US00D436215S

(12) **United States Design Patent**  
**Yeh**

(10) **Patent No.:** **US D436,215 S**

(45) **Date of Patent:** **\*\* Jan. 9, 2001**

(54) **HALOGEN TABLE LAMP**

(76) Inventor: **John Yeh**, c/o American Lighting Industry, Inc., 6505 B Gayhart St., Commerce, CA (US) 90040

(\*\*) Term: **14 Years**

(21) Appl. No.: **29/116,298**

(22) Filed: **Dec. 29, 1999**

(51) **LOC (7) Cl.** ..... **26-03**

(52) **U.S. Cl.** ..... **D26/111**

(58) **Field of Search** ..... D26/93, 102-112;  
362/410-414

(56) **References Cited**

**U.S. PATENT DOCUMENTS**

- D. 192,381 \* 3/1962 Curtin et al. .... D26/104
- D. 356,182 \* 3/1995 Benghozi ..... D26/111
- D. 394,326 \* 5/1998 Littman et al. .... D26/106

**OTHER PUBLICATIONS**

Taiwan Lighting, lamp GS-1001-1, p. 128, Feb. 1997.\*

\* cited by examiner

*Primary Examiner*—Alan P. Douglas

*Assistant Examiner*—Linda Brooks

(74) *Attorney, Agent, or Firm*—Intellepharm, Inc.; Manfred E. Wolff

(57) **CLAIM**

I claim the ornamental design for a halogen table lamp, as shown and described.


**DESCRIPTION**


The claimed halogen table lamp is used for lighting and could stand on a table.

FIG. 1 is an elevational view of a first side of a halogen table lamp showing my new design, the elevational view of a second side and the elevational view of a third side being identical to said first side elevational view. The broken line illustration of the electrical cord shown on the claimed design forms no part thereof; and,

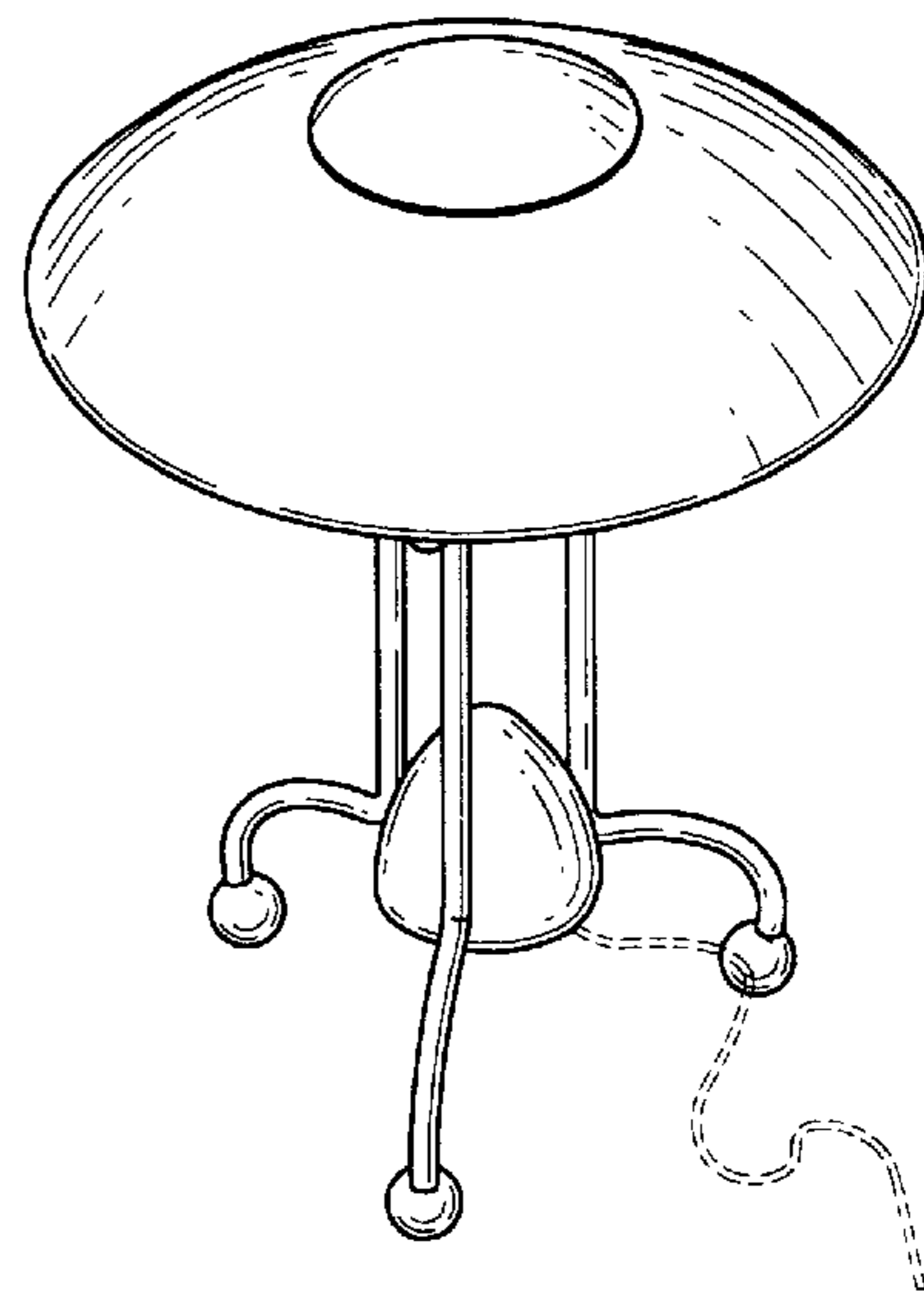
FIG. 2 is a perspective view thereof on a reduced scale.

**1 Claim, 1 Drawing Sheet**





*Fig. 1*



*Fig. 2*