



US00D434942S

United States Patent [19]

Durbin et al.

[11] **Patent Number: Des. 434,942**

[45] **Date of Patent: ** Dec. 12, 2000**

[54] **UTENSIL HANDLE**

[75] Inventors: **Jenel Durbin**, LaGrange, Ill.; **Kuan Ming Chen**, Taipei, Taiwan; **Kevin Short**, LaGrange, Ill.

[73] Assignee: **Wilton Industries, Inc.**, Woodridge, Ill.

[**] Term: **14 Years**

[21] Appl. No.: **29/116,330**

[22] Filed: **Dec. 30, 1999**

[51] **LOC (7) Cl.** **07-02**

[52] **U.S. Cl.** **D7/401.2; D7/395**

[58] **Field of Search** D7/642, 645, 649, D7/650, 652, 653, 662-664, 688, 691, 401.2, 393-395; 16/110.1, 430, 431, DIG. 12, DIG. 18, DIG. 19; 30/322, 324; 220/752, 755

[56] **References Cited**

U.S. PATENT DOCUMENTS

653,019 7/1900 Faxon 172/380

Primary Examiner—Caron D. Veynar
Attorney, Agent, or Firm—Piper Marbury Rudnick & Wolfe

[57] **CLAIM**

The ornamental design for a utensil handle, as shown.

DESCRIPTION

FIG. 1 is a perspective view of the utensil handle of the invention;

FIG. 2 is a front elevational view thereof;

FIG. 3 is a rear elevational view thereof;

FIG. 4 is a top plan view thereof;

FIG. 5 is a right side elevational view thereof;

FIG. 6 is a bottom plan view thereof; and,

FIG. 7 is a left side elevational view thereof.

The broken line showing in FIGS. 1, 4 and 6 is for illustrative purposes only and forms no part of the claimed design.

1 Claim, 1 Drawing Sheet

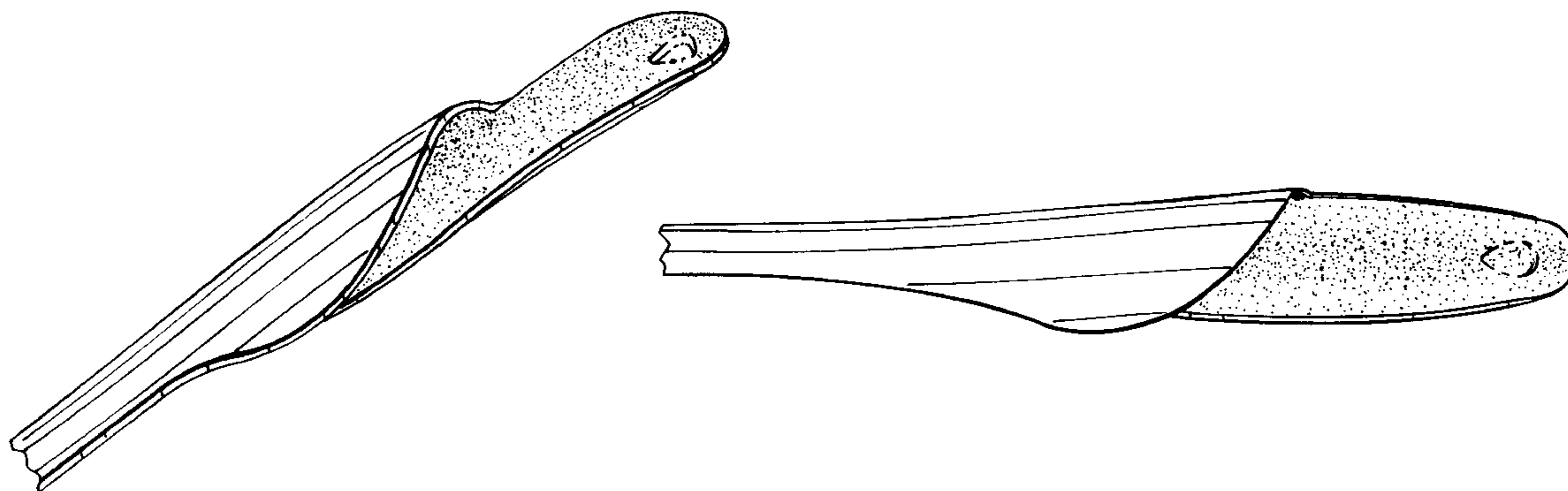


FIG. 2

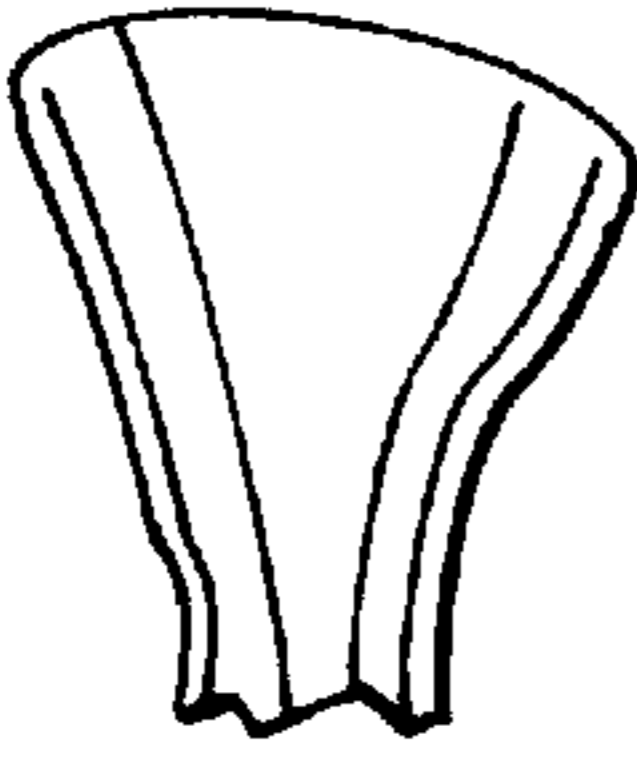


FIG. 1

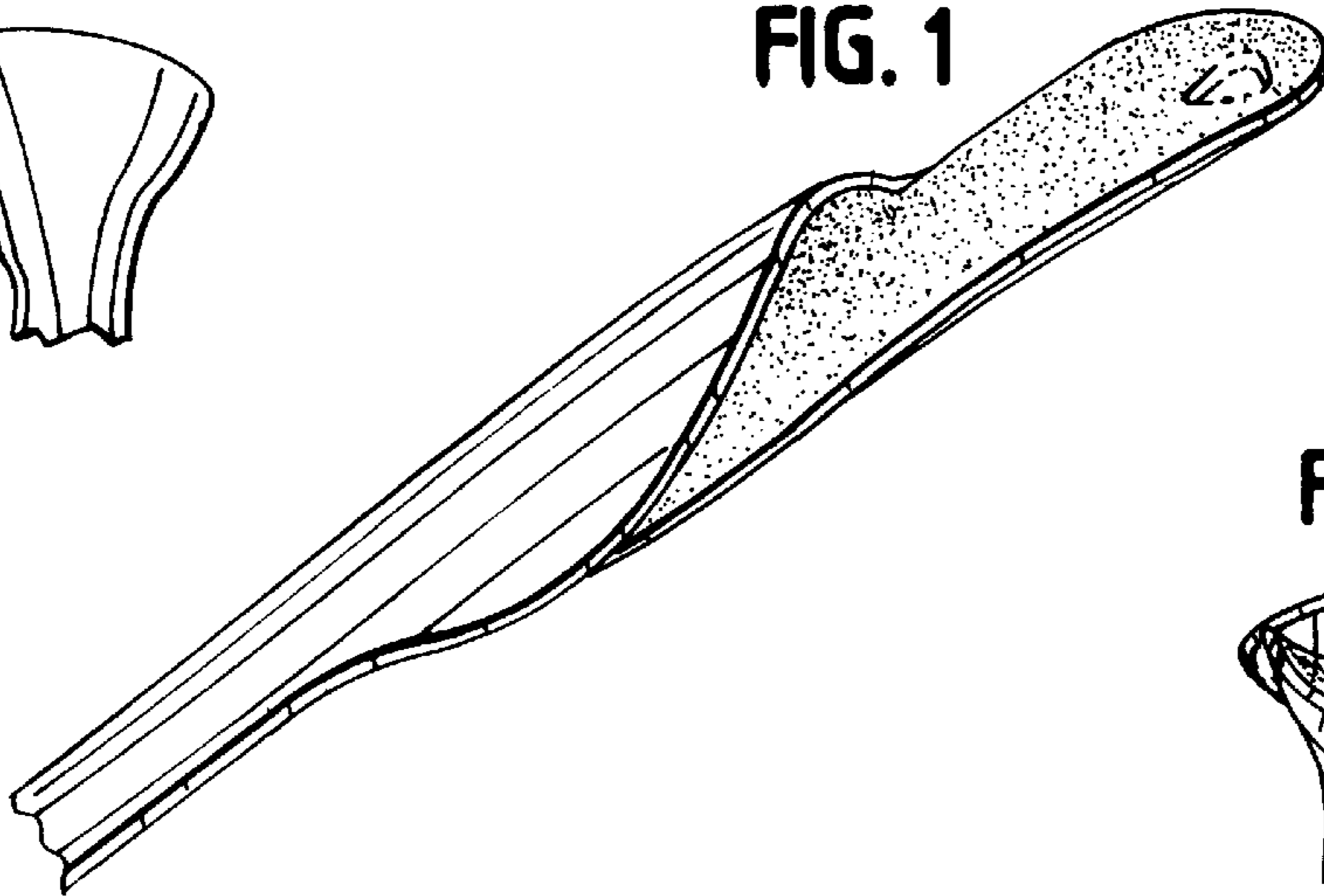


FIG. 3

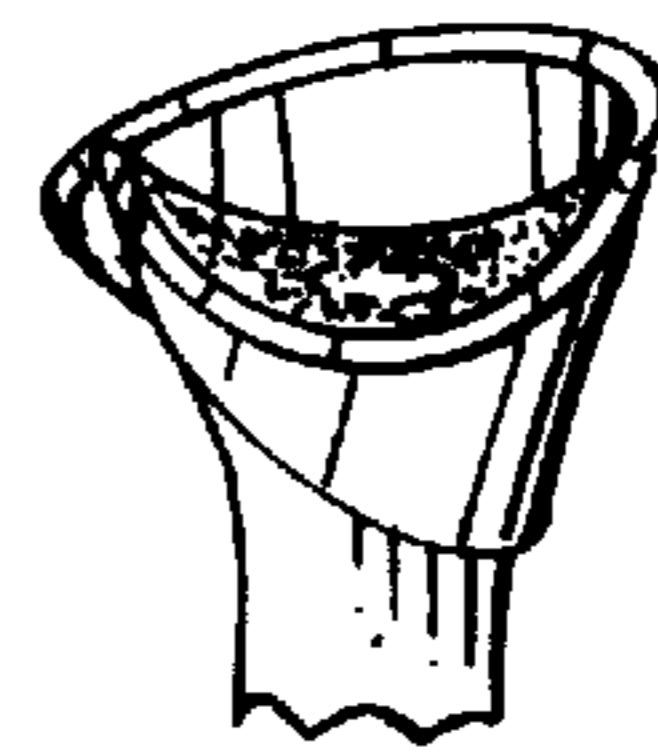


FIG. 4




FIG. 5

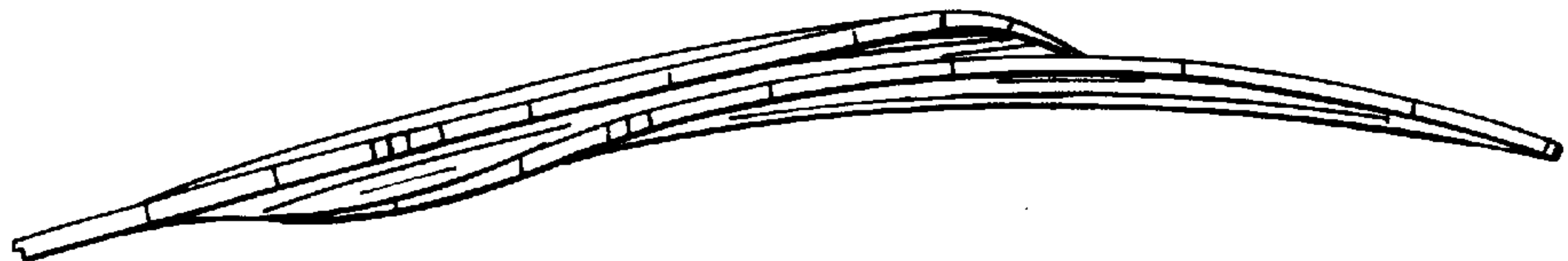


FIG. 6

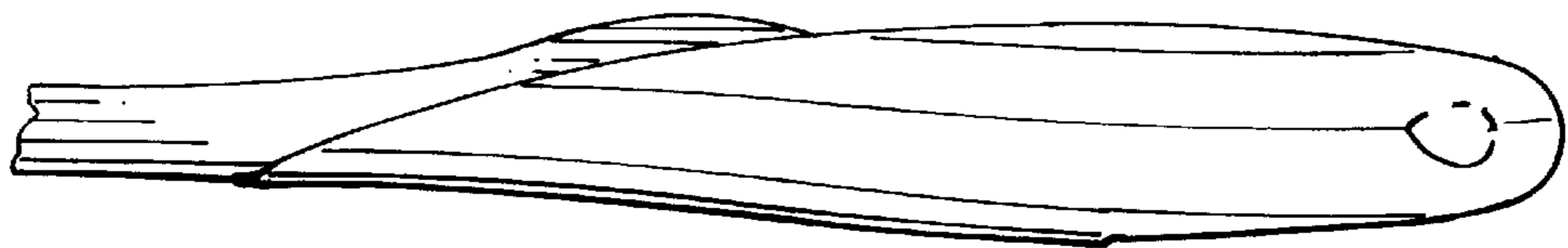


FIG. 7

