



US00D433089S

# United States Patent [19]

[11] **Patent Number: Des. 433,089**

**Townsend, Jr.**

[45] **Date of Patent: \*\* Oct. 31, 2000**

[54] **SHEATH FOR DIVOT REPAIR TOOL**

*Primary Examiner*—Mitchell Siegel  
*Attorney, Agent, or Firm*—Townsend and Townsend and Crew LLP

[76] **Inventor: Charles E. Townsend, Jr.**, 11 Ranch Rd., Orinda, Calif. 94563

[\*\*] **Term: 14 Years**

[57] **CLAIM**

[21] **Appl. No.: 29/100,125**

The ornamental design for a sheath for divot repair tool, as shown and described.

[22] **Filed: Feb. 4, 1999**

**DESCRIPTION**

[51] **LOC (7) Cl. .... 21-02**

FIG. 1 is a top frontal perspective view of my new design; FIG. 2 is an elevational view from a first side of the design; FIG. 3 is a top plan view; FIG. 4 is a front elevational view; FIG. 5 is a bottom plan view; FIG. 6 is a rear elevational view; and, FIG. 7 is an elevational view from the side opposite FIG. 2. The broken line showing of a divot tool is for illustrative purposes only and forms no part of the claimed design.

[52] **U.S. Cl. .... D21/789**

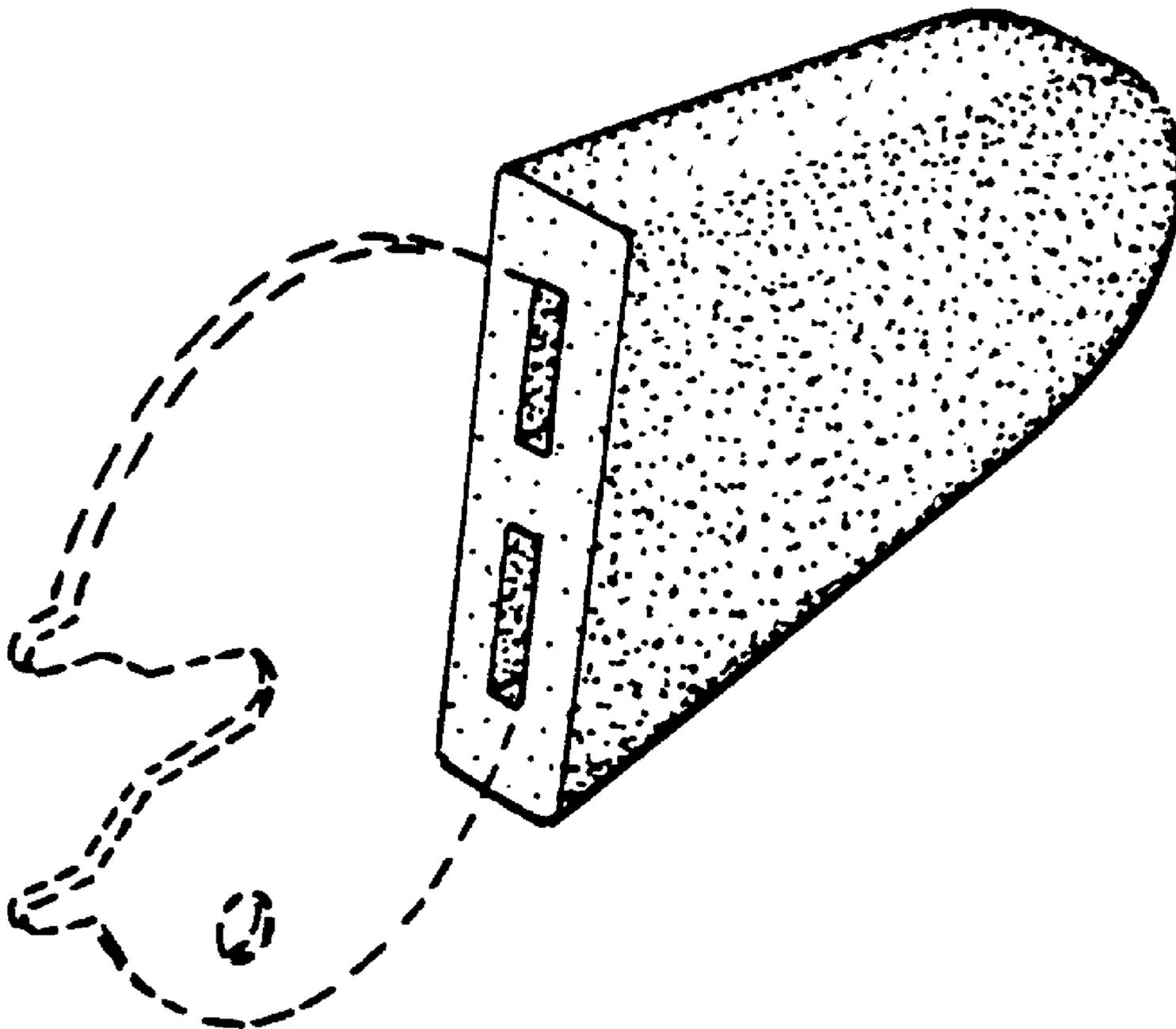
[58] **Field of Search .... D21/793, 794, D21/796, 789; 473/286, 406, 408**

[56] **References Cited**

**U.S. PATENT DOCUMENTS**

D. 394,549	5/1998	Frazier	.....	D3/221
3,620,426	11/1971	Hatch	.....	473/406
3,774,913	11/1973	Dien	.....	473/286
3,791,652	2/1974	Schuler	.....	473/286

**1 Claim, 1 Drawing Sheet**



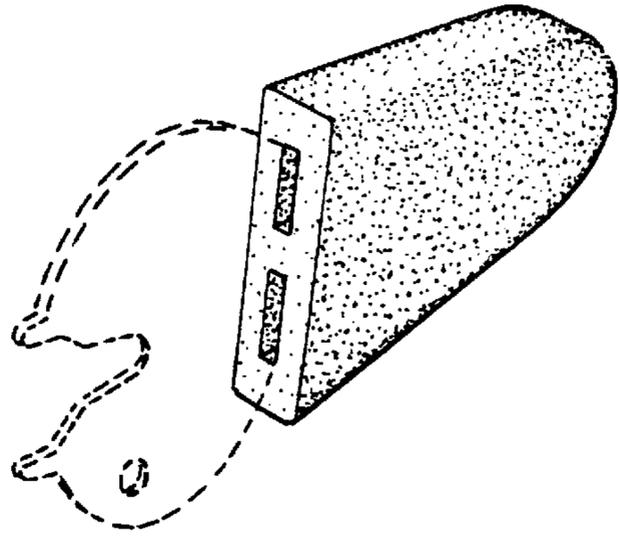


FIG. 1.




FIG. 2.

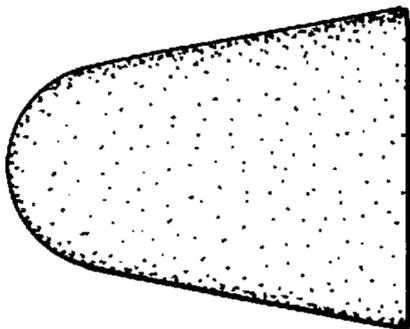


FIG. 6.

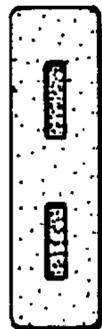


FIG. 3.

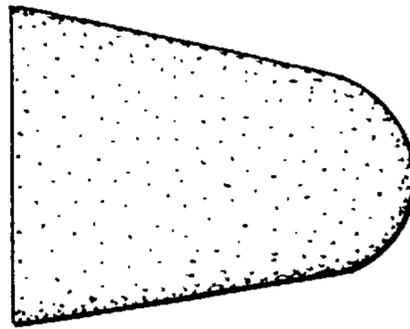


FIG. 4.



FIG. 5.




FIG. 7.