



US00D432784S

United States Patent [19] Conway

[11] **Patent Number: Des. 432,784**

[45] **Date of Patent: ** *Oct. 31, 2000**

[54] **TAMPON HOLDER**

D. 400,009 10/1998 Conway D3/265
D. 406,696 3/1999 Conway D3/265
D. 407,217 3/1999 Janedis D3/265

[75] Inventor: **Gary Roy Conway**, Cobham, United Kingdom

[73] Assignee: **Optoplast PLC**, Liverpool, United Kingdom

Primary Examiner—Louis S. Zarfes
Assistant Examiner—Catherine R. Oliver
Attorney, Agent, or Firm—Cobrin & Gittes

[*] Notice: This patent is subject to a terminal disclaimer.

[57] **CLAIM**

[**] Term: **14 Years**

The ornamental design for a tampon holder, as shown and described.

[21] Appl. No.: **29/092,566**

DESCRIPTION

[22] Filed: **Aug. 21, 1998**

FIG. 1 is a front perspective view from above and one side of a tampon holder in accordance with the invention and showing the lid in a closed condition;

[30] **Foreign Application Priority Data**

Apr. 24, 1998 [GB] United Kingdom 2074200

FIG. 2 is a front view thereof;

[51] **LOC (7) Cl.** **03-01**

FIG. 3 is a top plan view thereof;

[52] **U.S. Cl.** **D3/203; D3/265**

FIG. 4 is a right side view thereof;

[58] **Field of Search** D3/215, 218, 219, D3/263-267; 206/5, 516, 6; 248/902

FIG. 5 is a left side view thereof;

FIG. 6 is a bottom view thereof; and,

FIG. 7 is a rear view thereof.

[56] **References Cited**

U.S. PATENT DOCUMENTS

D. 396,747 8/1998 Cheung D3/265

1 Claim, 2 Drawing Sheets




FIG. 1

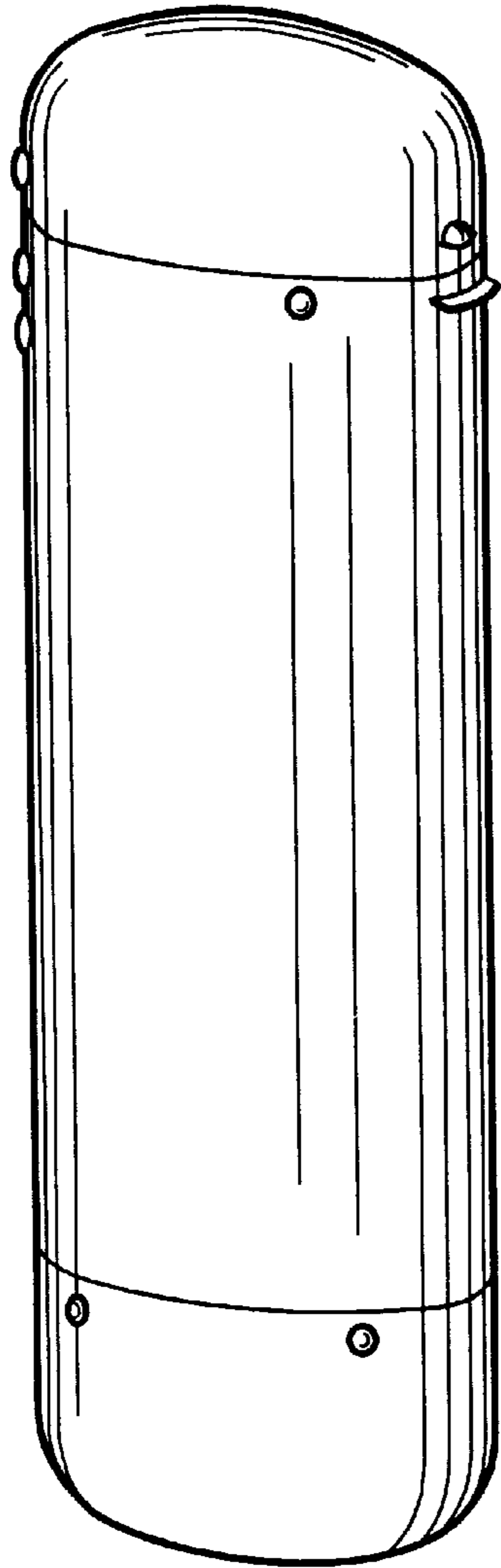


FIG. 2




FIG. 3




FIG. 6




FIG. 4

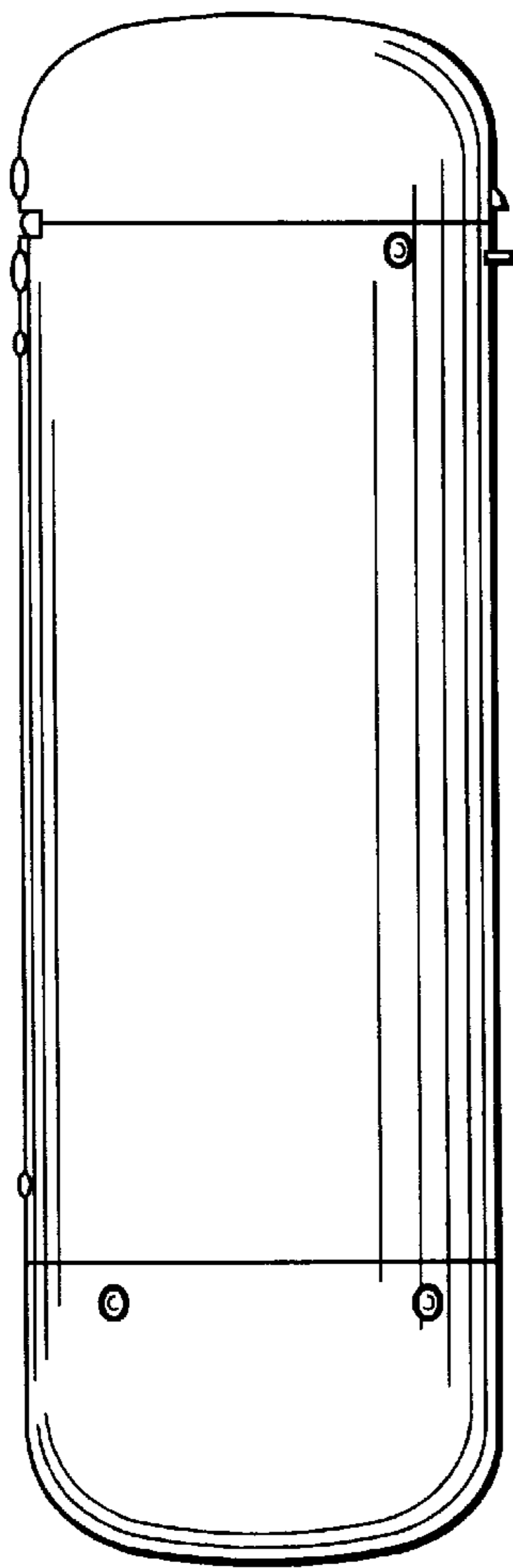


FIG. 5

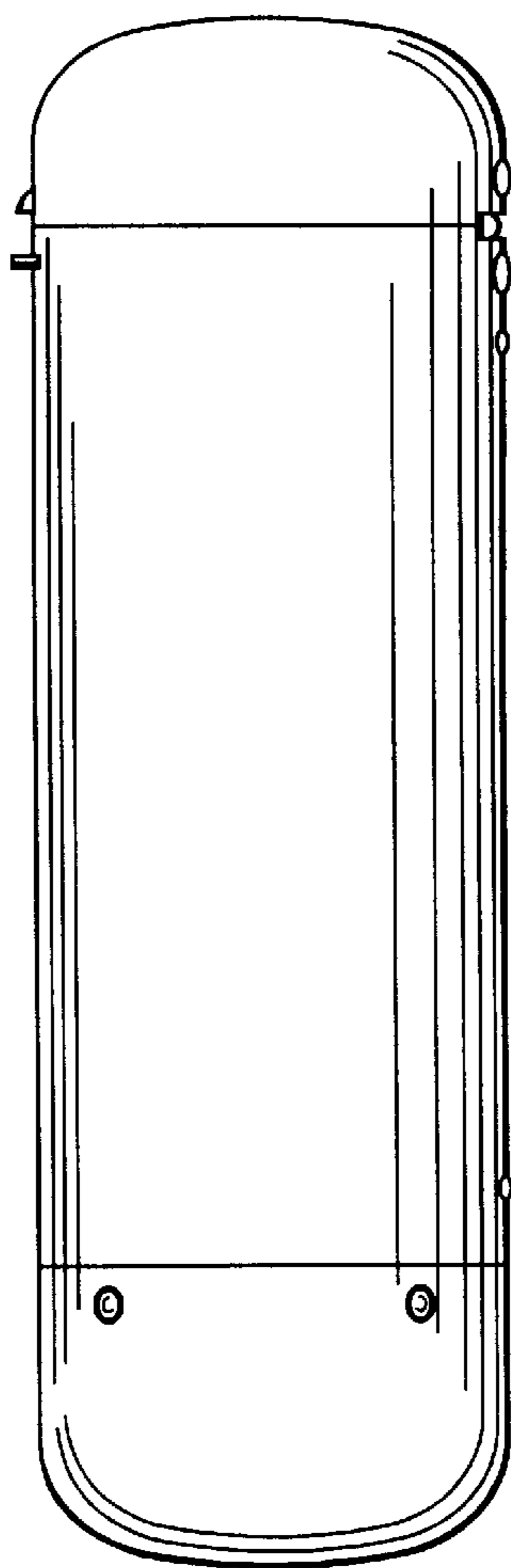


FIG. 7

