



US00D432167S

United States Patent [19] Chodat

[11] **Patent Number: Des. 432,167**

[45] **Date of Patent: ** Oct. 17, 2000**

[54] **PEN WITH CAP**

[75] Inventor: **Ben Chodat**, Auvernier, Switzerland

[73] Assignee: **Ebel S.A.**, La Chaux-de-Fonds, Switzerland

[**] Term: **14 Years**

[21] Appl. No.: **29/119,002**

[22] Filed: **Feb. 18, 2000**

Related U.S. Application Data

[62] Division of application No. 29/112,147, Oct. 11, 1999.

Foreign Application Priority Data

Apr. 15, 1999 [XH] Hague Agreement DMA/004510

[51] **LOC (7) Cl.** **19-06**

[52] **U.S. Cl.** **D19/47; D19/46; D19/51; D19/56**

[58] **Field of Search** 19/35, 36, 41-51, 19/53-58, 81-85; 401/104-106, 202, 243-247, 262

References Cited

U.S. PATENT DOCUMENTS

D. 119,006 2/1940 Ponath D19/46

D. 124,266	12/1940	Zoll	D19/50
D. 156,633	12/1949	Krause	D19/47
D. 167,233	7/1952	Runcie	D19/50
D. 188,135	6/1960	Koenig	D9/322
D. 199,042	9/1964	Douglas	D9/322
D. 362,682	9/1995	Pitteloud	D19/48
D. 386,525	11/1997	Voegeli	D19/49
D. 387,088	12/1997	Tseng	D19/47

OTHER PUBLICATIONS

Letraset Catalog, c1983, see circled brick pattern, page center, p. 5 (259).

Primary Examiner—Martie K. Holtje
Attorney, Agent, or Firm—Stroock & Stroock & Lavan LLP

[57] CLAIM

The ornamental design for a pen with cap, as shown and described.

DESCRIPTION

FIG. 1 is a top and front-side perspective view of a pen with cap in accordance with the invention;
FIG. 2 is a front elevational view thereof;
FIG. 3 is a left side elevational view thereof, the right side being a mirror image;
FIG. 4 is a rear elevational view thereof;
FIG. 5 is a close up top perspective view thereof; and,
FIG. 6 is a close up bottom perspective view thereof.

1 Claim, 3 Drawing Sheets




FIG. 1




FIG. 2




FIG. 3




FIG. 4




FIG. 5



FIG. 6

