



US00D424787S

United States Patent [19]

Hinton et al.

[11] Patent Number: **Des. 424,787**

[45] Date of Patent: **** May 16, 2000**

[54] **REMOVABLE POCKET KIT**

[76] Inventors: **Linda Hinton; Jeffrey D Hinton**, both of 272 Winthrop Ave., New Haven, Conn. 06511

[**] Term: **14 Years**

[21] Appl. No.: **29/085,246**

[22] Filed: **Mar. 19, 1998**

[51] **LOC (7) Cl.** **02-02**

[52] **U.S. Cl.** **D2/857; D3/201**

[58] **Field of Search** **D2/857; D3/201, D3/215; 2/247, 250, 251, 252, 259; 150/110**

[56] **References Cited**

U.S. PATENT DOCUMENTS

D. 264,265	5/1982	Trigere	D2/857
D. 355,752	2/1995	Abbott	D2/857
D. 396,143	7/1998	McLaughlin	D3/201
D. 405,237	2/1999	Maslowski	D2/857
1,426,485	8/1922	LaRoche	150/110
2,501,338	3/1950	Kass	2/250
2,530,453	11/1950	Eagle	2/247
3,835,474	9/1974	Williamson	2/251

4,062,064	12/1977	Vosatka	2/252
4,446,573	5/1984	Green	2/252
4,602,390	7/1986	Morera et al.	2/251
4,667,347	5/1987	Greer	2/247
4,669,125	6/1987	Allen	2/459

Primary Examiner—Celia Murphy

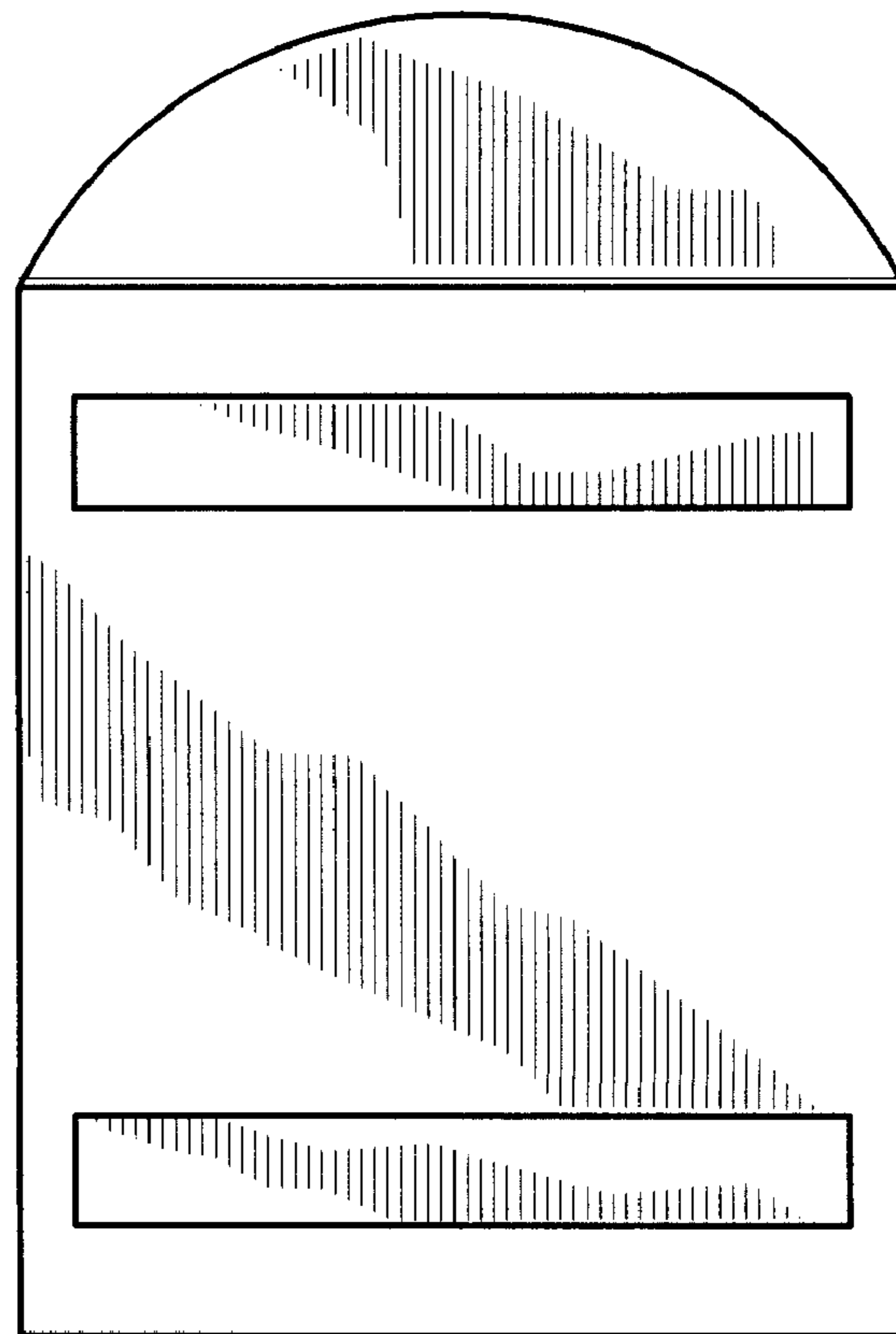
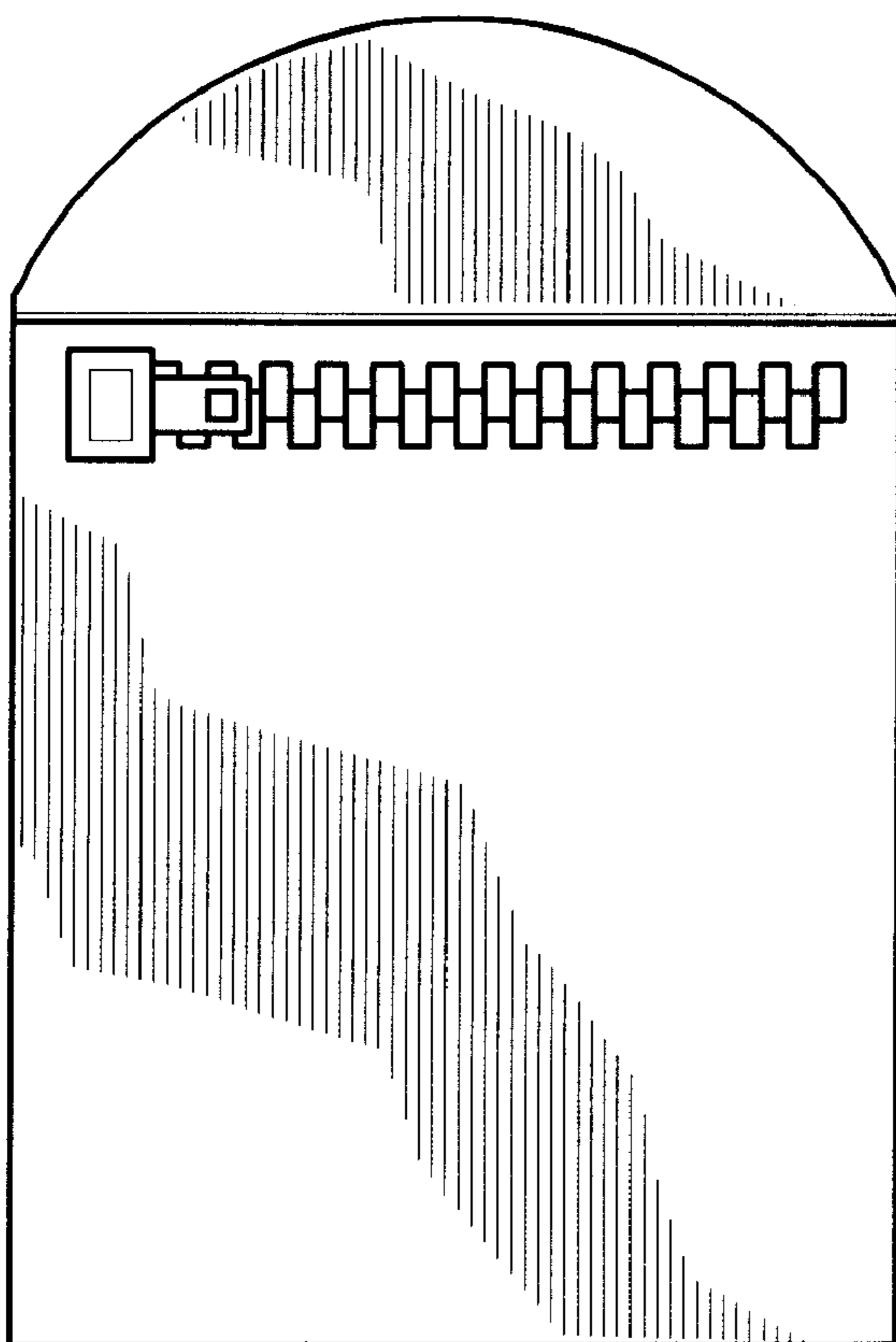
[57] **CLAIM**

The ornamental design for a removable pocket kit, as shown.

DESCRIPTION

FIG. 1 is a front elevational view of the removable pocket kit of the present invention;
 FIG. 2 is a back elevational view of the removable pocket kit of FIG. 1;
 FIG. 3 is a left side elevational view of the removable pocket kit of FIG. 1;
 FIG. 4 is a right side elevational view of the removable pocket kit of FIG. 1;
 FIG. 5 is a top plan view of the removable pocket kit of FIG. 1; and,
 FIG. 6 is a bottom plan view of the removable pocket kit of FIG. 1.

1 Claim, 3 Drawing Sheets



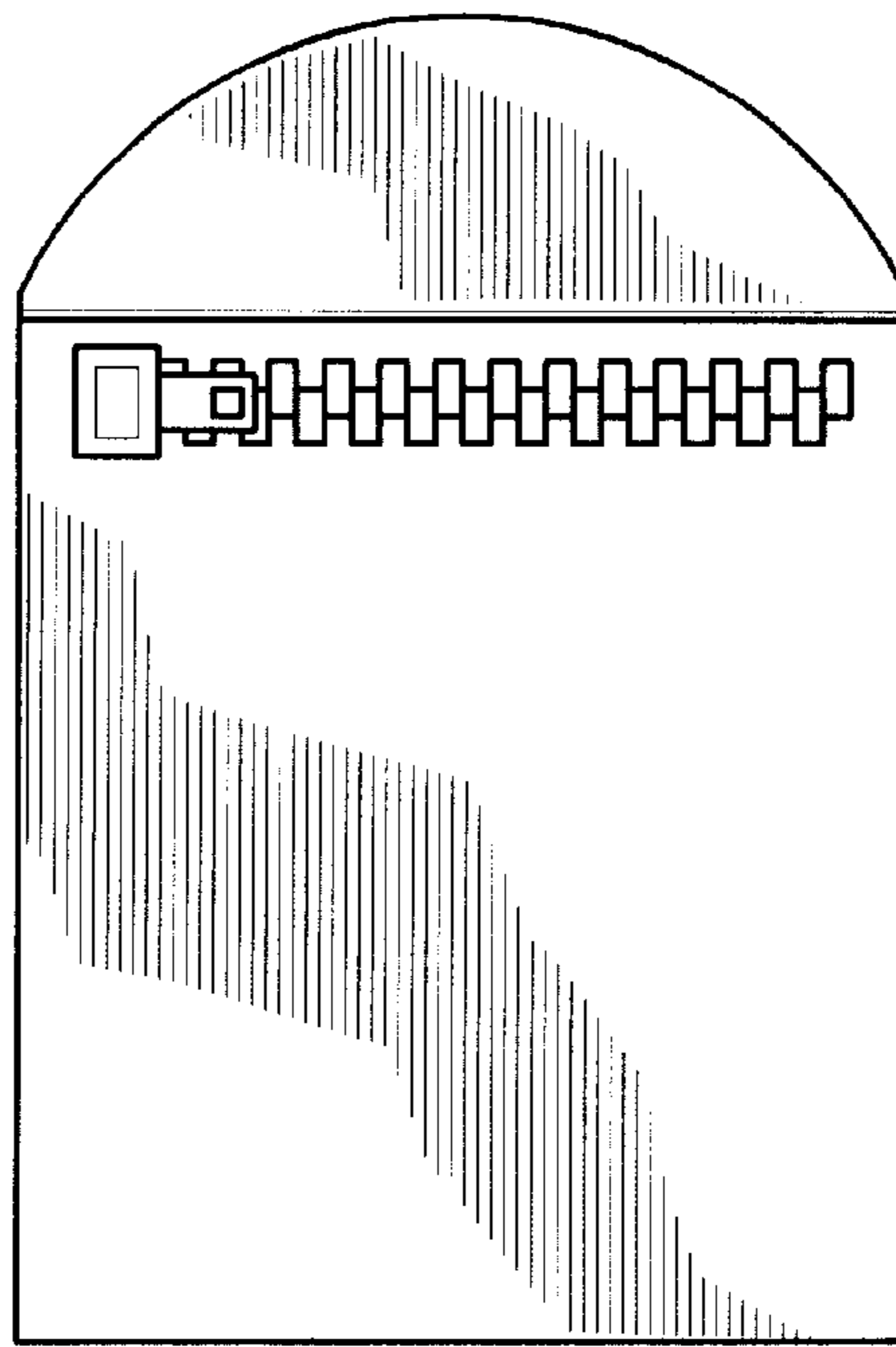


Fig. 1

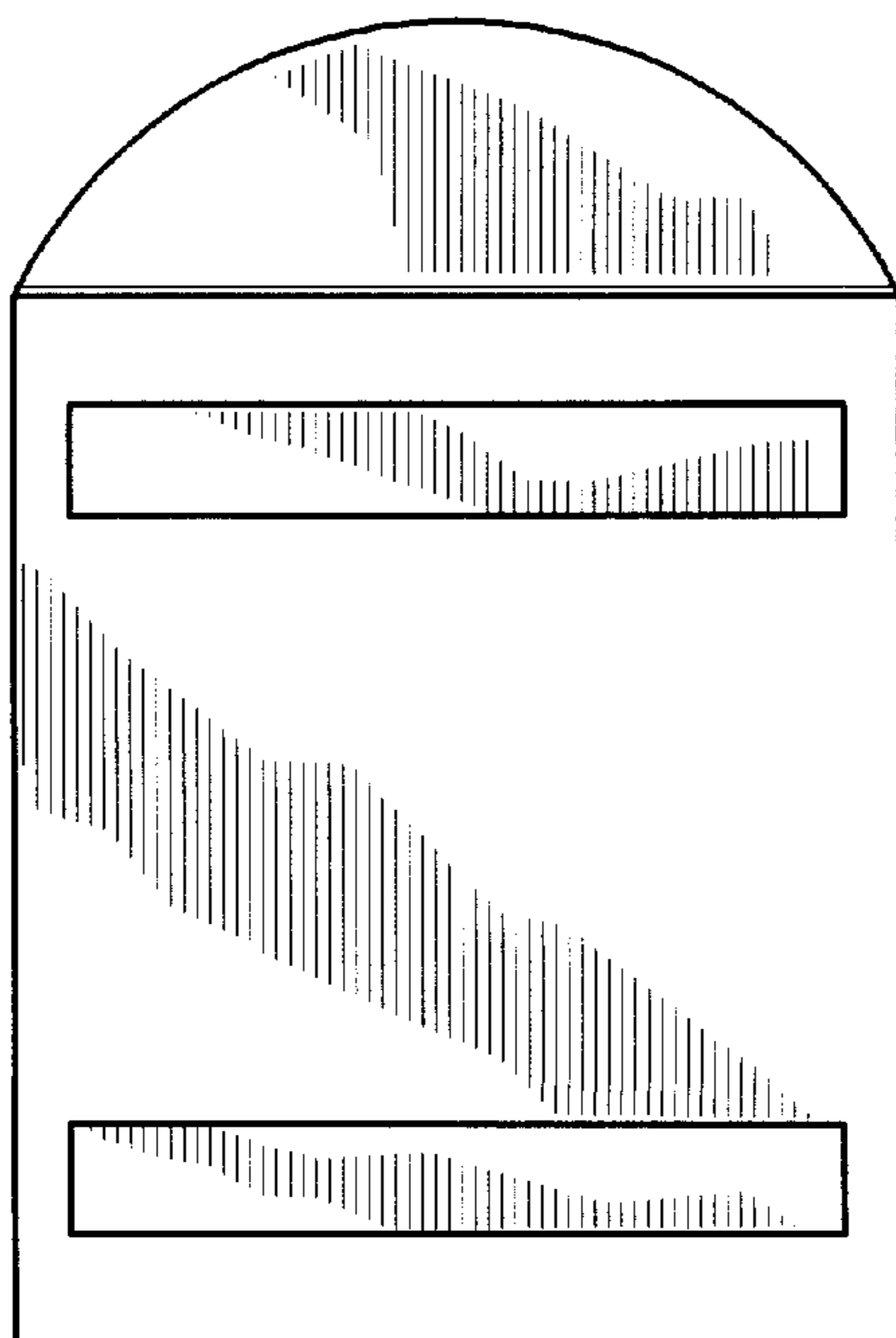


Fig. 2

Fig. 3



Fig. 4





Fig. 5



Fig. 6