



US00D421784S

United States Patent [19] Kubica

[11] **Patent Number: Des. 421,784**

[45] **Date of Patent: ** Mar. 21, 2000**

[54] **CAVITY INSERT FOR A GOLF IRON HEAD**

D. 379,393	5/1997	Kubica et al.	D21/748
5,199,707	4/1993	Knox	473/314
5,377,985	1/1995	Ohnishi	473/324

[75] Inventor: **Daniel J. Kubica**, Phoenix, Ariz.

[73] Assignee: **Karsten Manufacturing Corporation**, Phoenix, Ariz.

[**] Term: **14 Years**

[21] Appl. No.: **29/103,886**

[22] Filed: **Apr. 23, 1999**

OTHER PUBLICATIONS

Edwin Watts catalog; p. 19; Ping ISI irons, Jun. 1996.

Primary Examiner—Mitchell Siegel
Attorney, Agent, or Firm—Darrell F. Marquette

[57] CLAIM

The ornamental design for a cavity insert for a golf iron head, as shown and described.

Related U.S. Application Data

[62] Division of application No. 29/089,352, Jun. 11, 1998.

[51] **LOC (6) Cl.** **21-02**

[52] **U.S. Cl.** **D21/759**

[58] **Field of Search** D21/747-751,
D21/759, 753; 473/324, 350, 327

DESCRIPTION

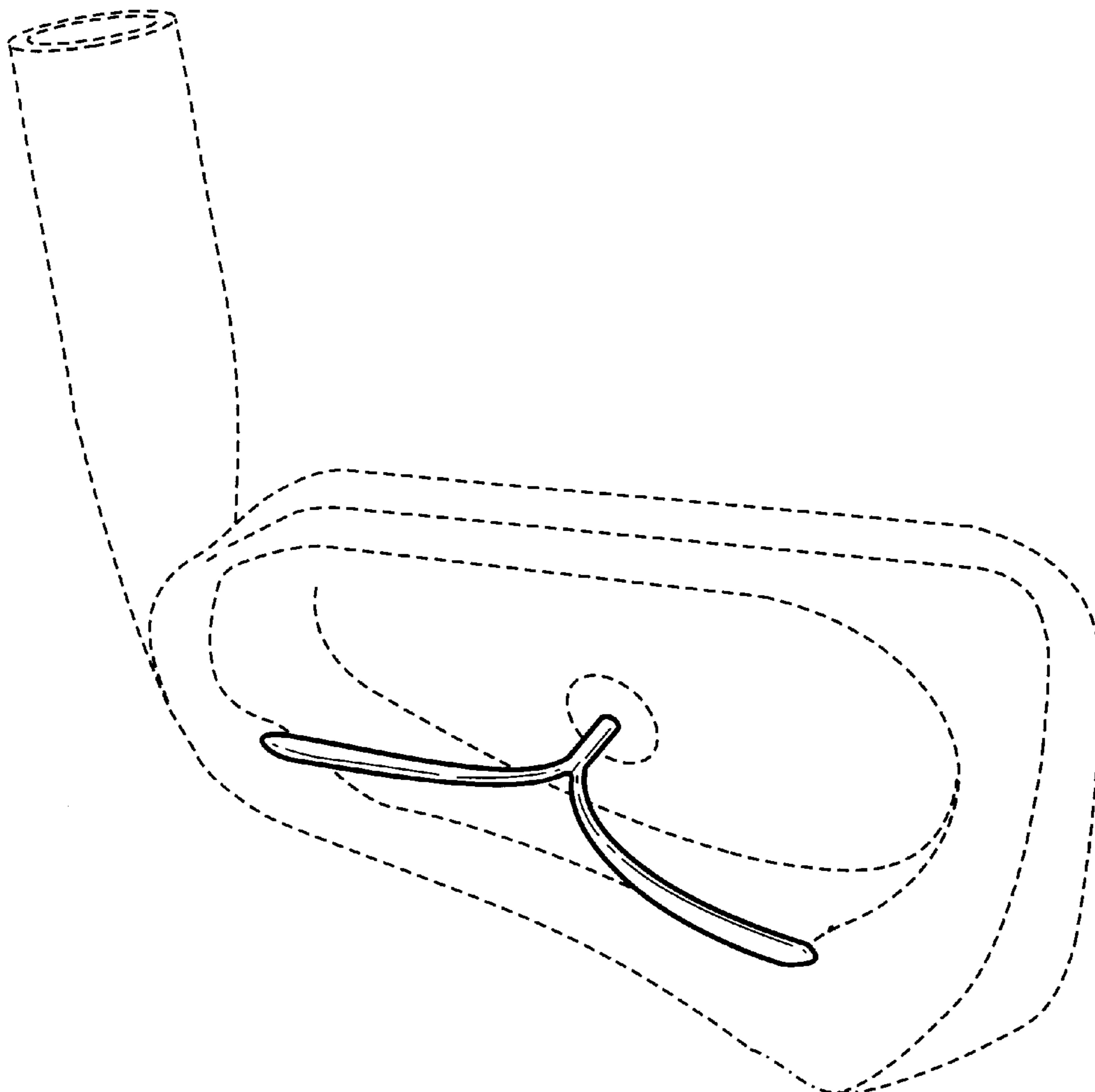
FIG. 1 is a perspective view of a cavity insert for a golf iron head showing my new design;
FIG. 2 is an end view of the cavity insert shown in FIG. 1;
FIG. 3 is a rear elevational view of the cavity insert shown in FIG. 1; and,
FIG. 4 is a top view of the cavity insert shown in FIG. 1.
The broken line showing of a golf iron head is for illustrative purposes only and forms no part of the claimed design.

[56] References Cited

U.S. PATENT DOCUMENTS

D. 318,703 7/1991 Shearer D21/748

1 Claim, 1 Drawing Sheet



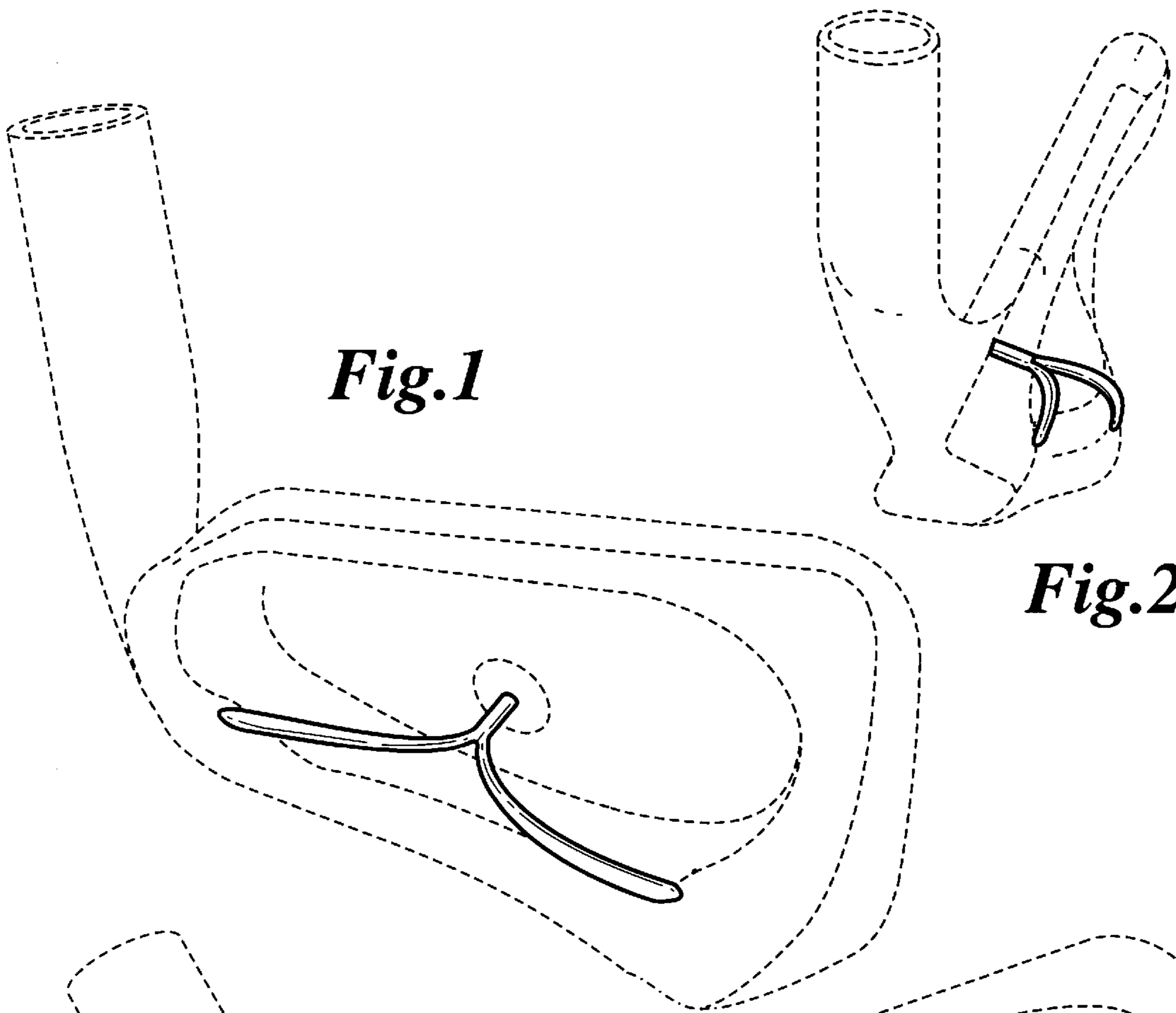


Fig.1

Fig.2

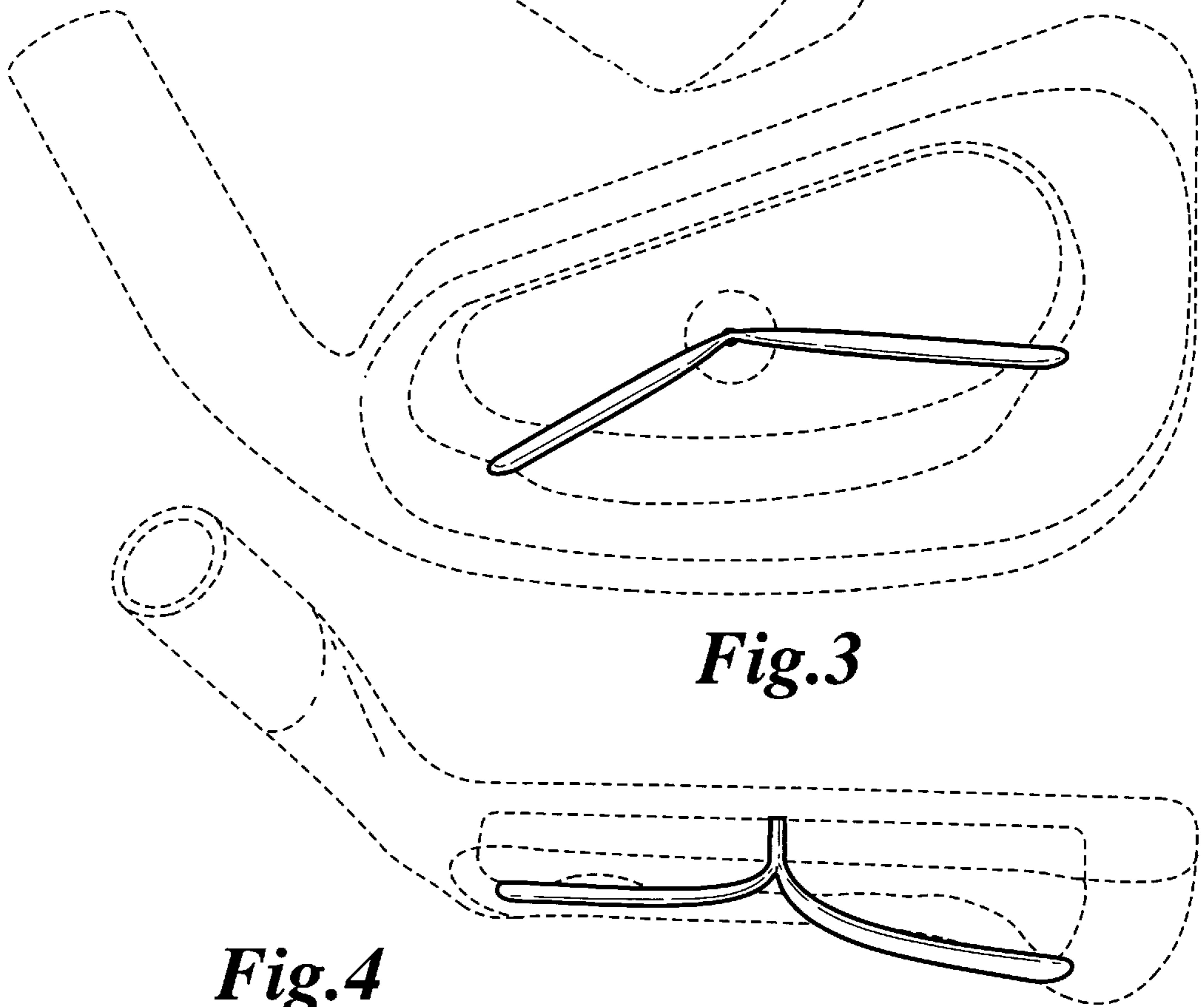


Fig.3

Fig.4