



US00D419381S

United States Patent [19] Mirande

[11] **Patent Number: Des. 419,381**
[45] **Date of Patent: ** Jan. 25, 2000**

[54] **GOBLET**

[75] Inventor: **Jacques Mirande**, Orleans, France

[73] Assignee: **Orfeverrie Christofle**, Paris, France

[**] Term: **14 Years**

[21] Appl. No.: **29/105,343**

[22] Filed: **May 21, 1999**

[30] Foreign Application Priority Data

Dec. 16, 1998 [FR] France 98 7331

[51] **LOC (7) Cl.** **07-01**

[52] **U.S. Cl.** **D7/527; D7/524**

[58] **Field of Search** D7/324, 525, 526,
D7/527, 528, 537, 509; 229/400; 215/229,
99.5, 387

[56] References Cited

U.S. PATENT DOCUMENTS

- D. 42,999 9/1912 Gunthel D7/527
- D. 43,057 9/1912 Pick D7/527
- D. 67,657 6/1925 Heisey D7/527

- D. 70,567 7/1926 Magee D7/527
- D. 71,213 10/1926 Sanford D7/527
- D. 78,896 7/1929 Orme D7/527
- D. 79,226 8/1929 Bottome D7/527
- D. 80,512 2/1930 Dougherty D7/528
- D. 87,706 9/1932 Bedford et al. D7/527
- D. 234,108 1/1975 Achenbach D7/528
- D. 286,247 10/1986 Blake D7/527
- D. 296,741 7/1988 Durand D7/527
- D. 299,993 2/1989 Durand D7/527

Primary Examiner—M. N. Pandozzi
Attorney, Agent, or Firm—Abelman, Frayne & Schwab

[57] CLAIM

I claim the ornamental design for a goblet, as shown and described.

DESCRIPTION

FIG. 1 is a front view, the rear view being a mirror image thereof.
FIG. 2 is a top view.
FIG. 3 is a right side view, the left side view being a mirror image thereof; and,
FIG. 4 is a bottom view thereof.

1 Claim, 2 Drawing Sheets




FIG. 1

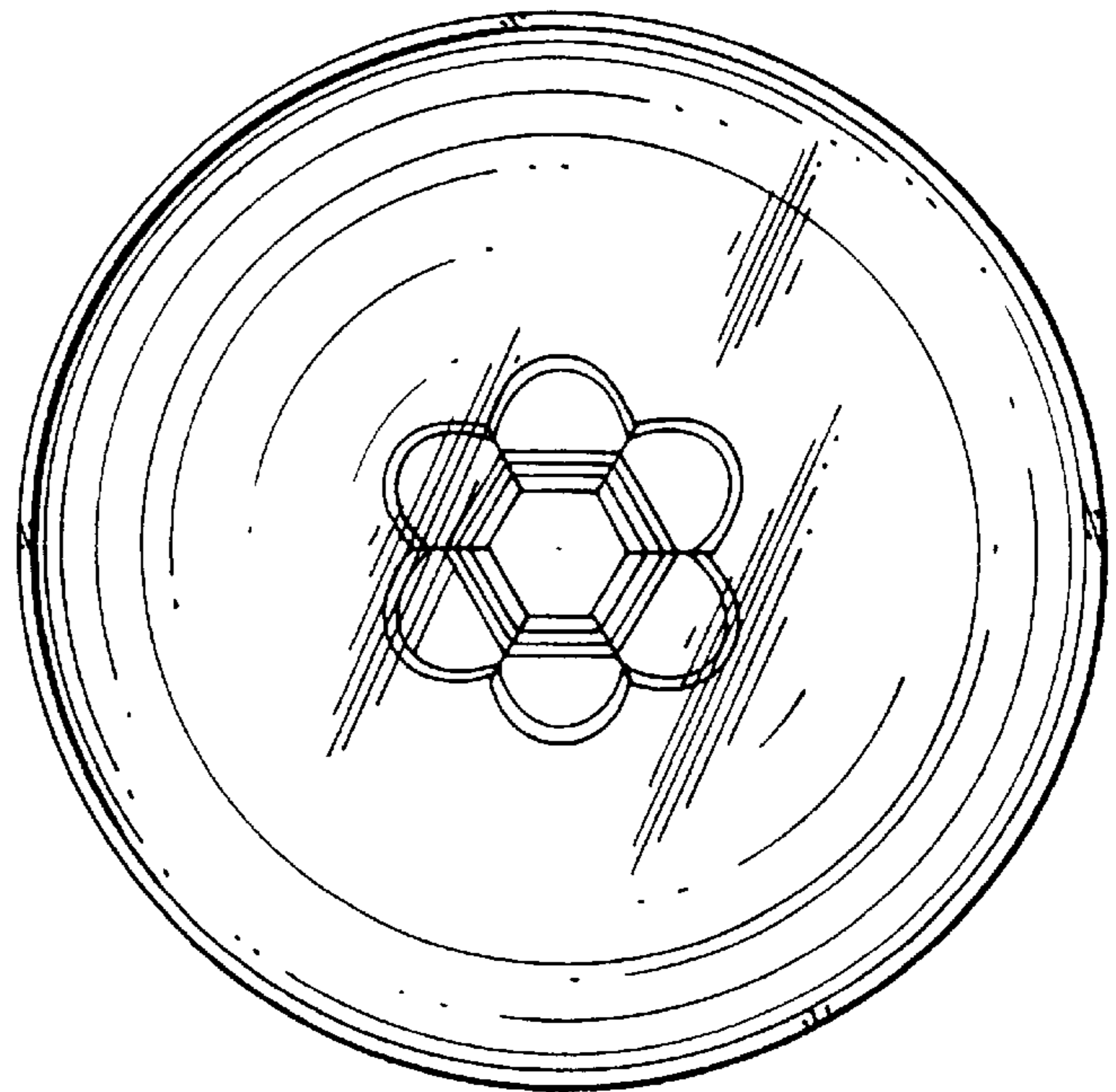
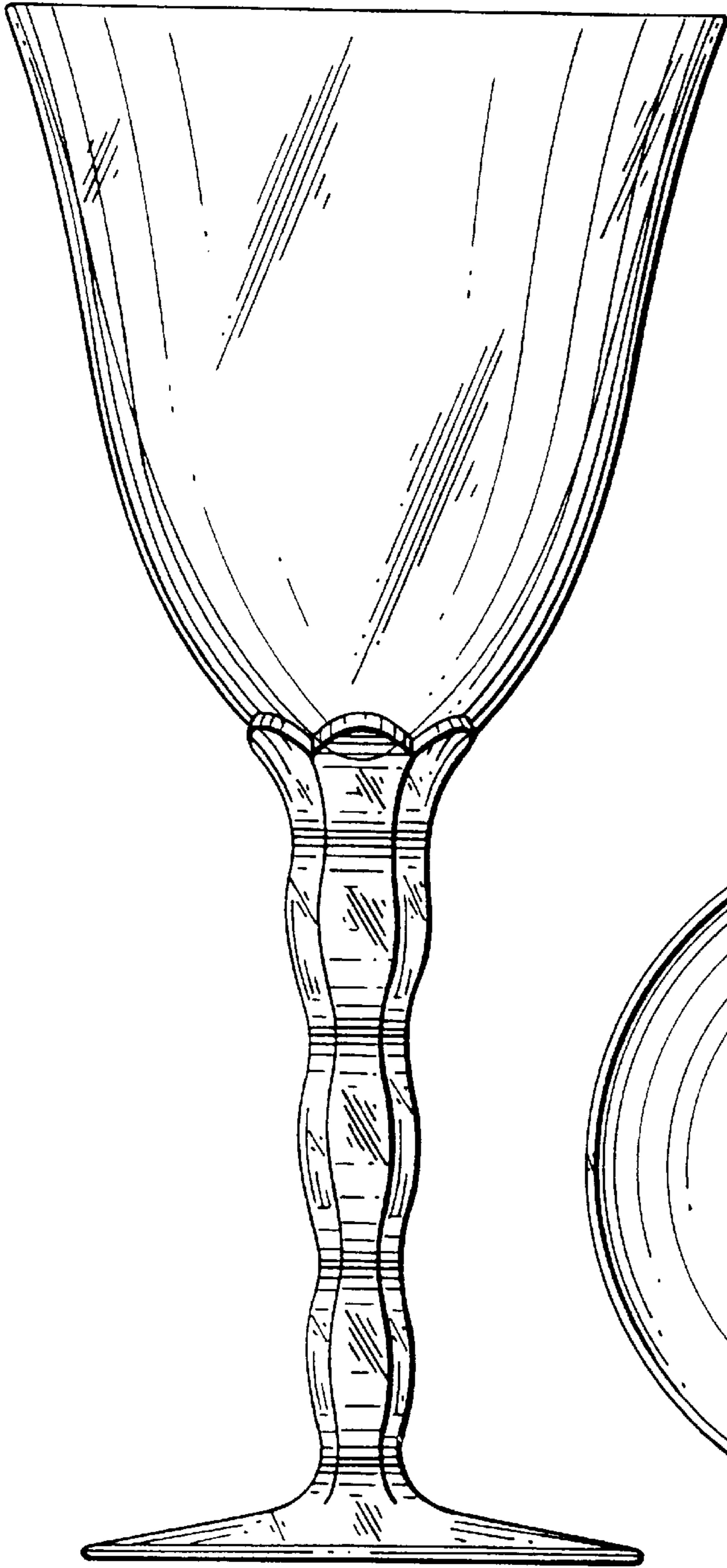


FIG. 2

FIG. 3

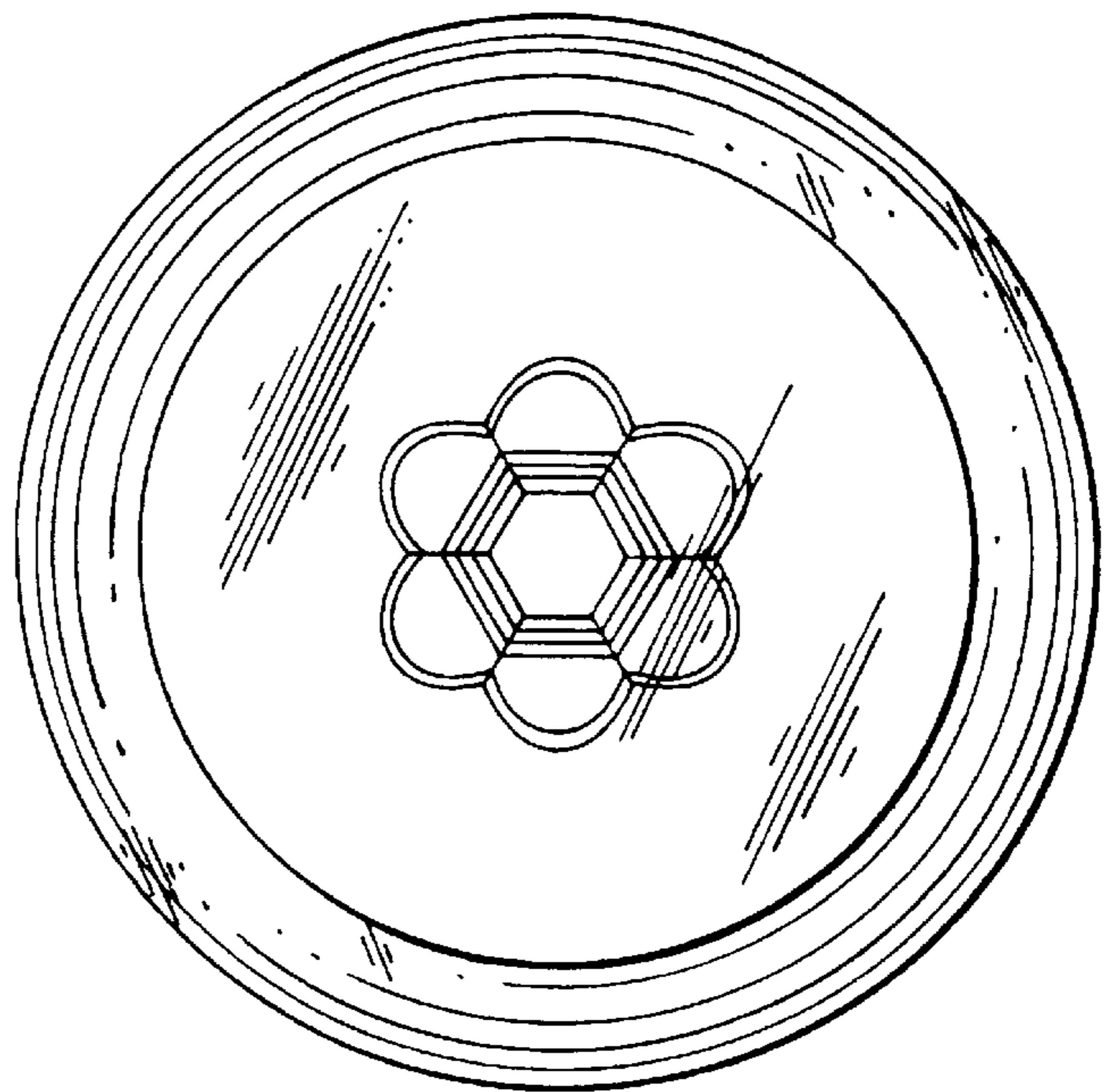
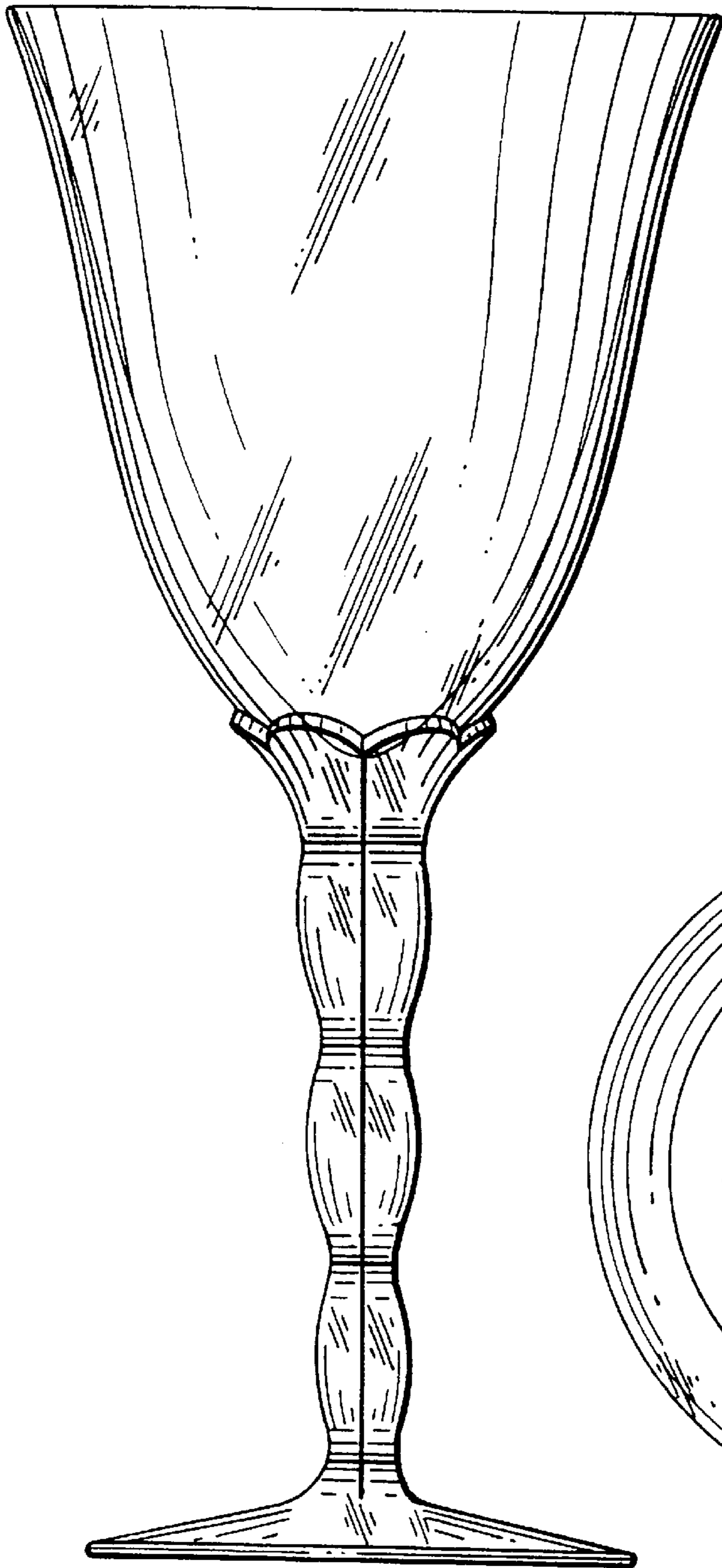


FIG. 4