



US00D417234S

# United States Patent [19] Ingram

[11] Patent Number: **Des. 417,234**

[45] Date of Patent: **\*\* Nov. 30, 1999**

[54] **NOVELTY CARD**

[76] Inventor: **Brenda J Ingram**, 509 Middle River Rd., Baltimore, Md. 21220

[\*\*] Term: **14 Years**

[21] Appl. No.: **29/079,830**

[22] Filed: **Nov. 19, 1997**

[51] **LOC (6) Cl.** ..... **19-01**

[52] **U.S. Cl.** ..... **D19/1**

[58] **Field of Search** ..... D19/1, 2, 6, 9, D19/10, 33; D20/11, 22, 23, 24, 25, 26, 27, 40; 40/1, 1.5, 124.01, 124.13, 360; 101/369; 283/56, 61, 101, 117, 904; D11/157; D9/314

[56] **References Cited**

**U.S. PATENT DOCUMENTS**

D. 43,857	4/1913	Sweet	.....	D19/6
D. 115,419	6/1939	Munson et al.	.....	D9/314
D. 126,826	4/1941	Lane	.....	D9/314
D. 277,740	2/1985	Harmeson	.....	D11/157

296,718	4/1884	Baldwin	.....	283/56
D. 310,386	9/1990	Michels et al.	.....	D19/9
D. 333,320	2/1993	Chick	.....	D20/11
D. 395,922	7/1998	Wahlgren	.....	D20/23
3,949,501	4/1976	Andrews et al.	.....	D19/10

*Primary Examiner*—Doris V. Coles  
*Assistant Examiner*—Mimosa De

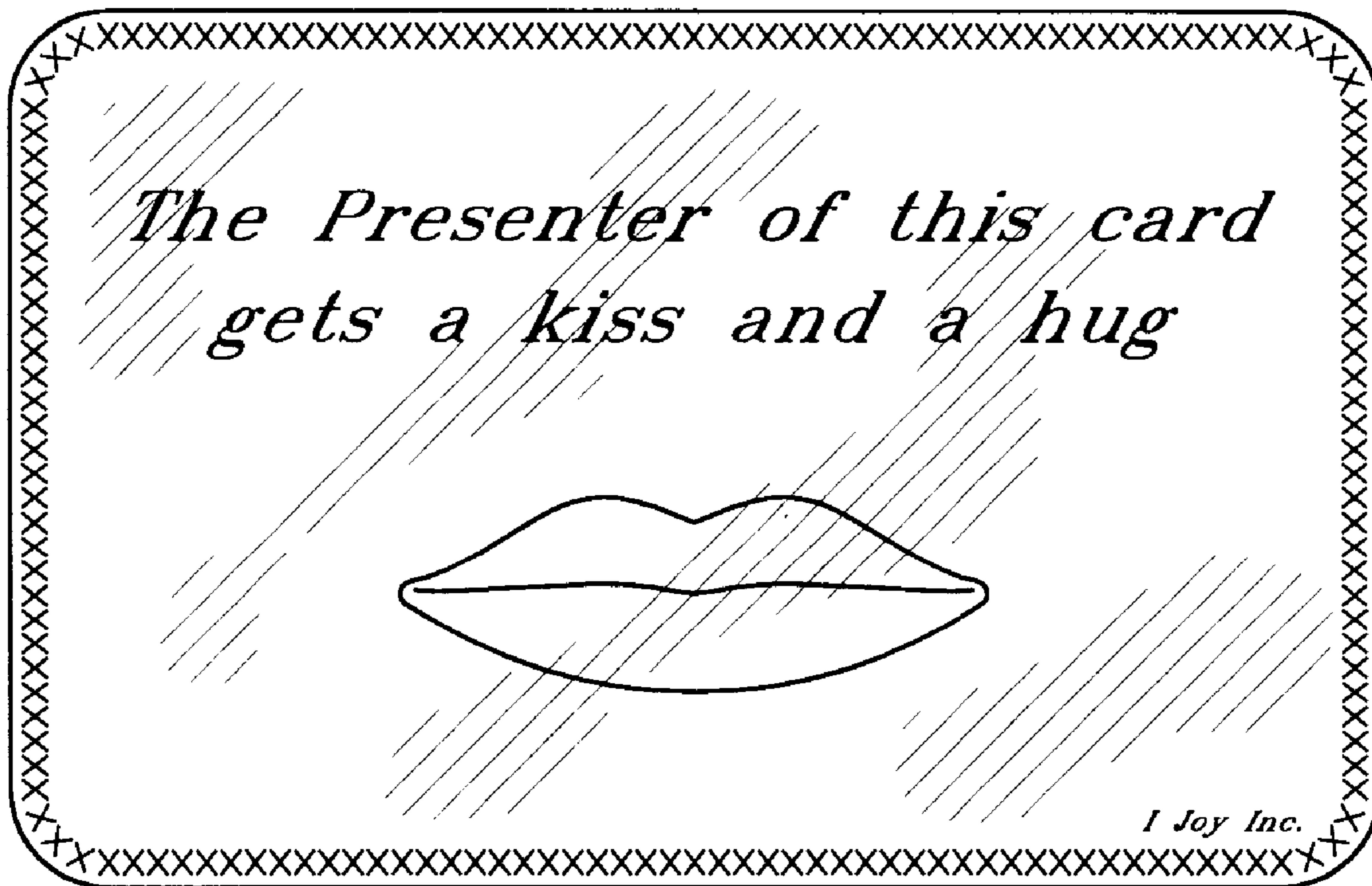
[57] **CLAIM**

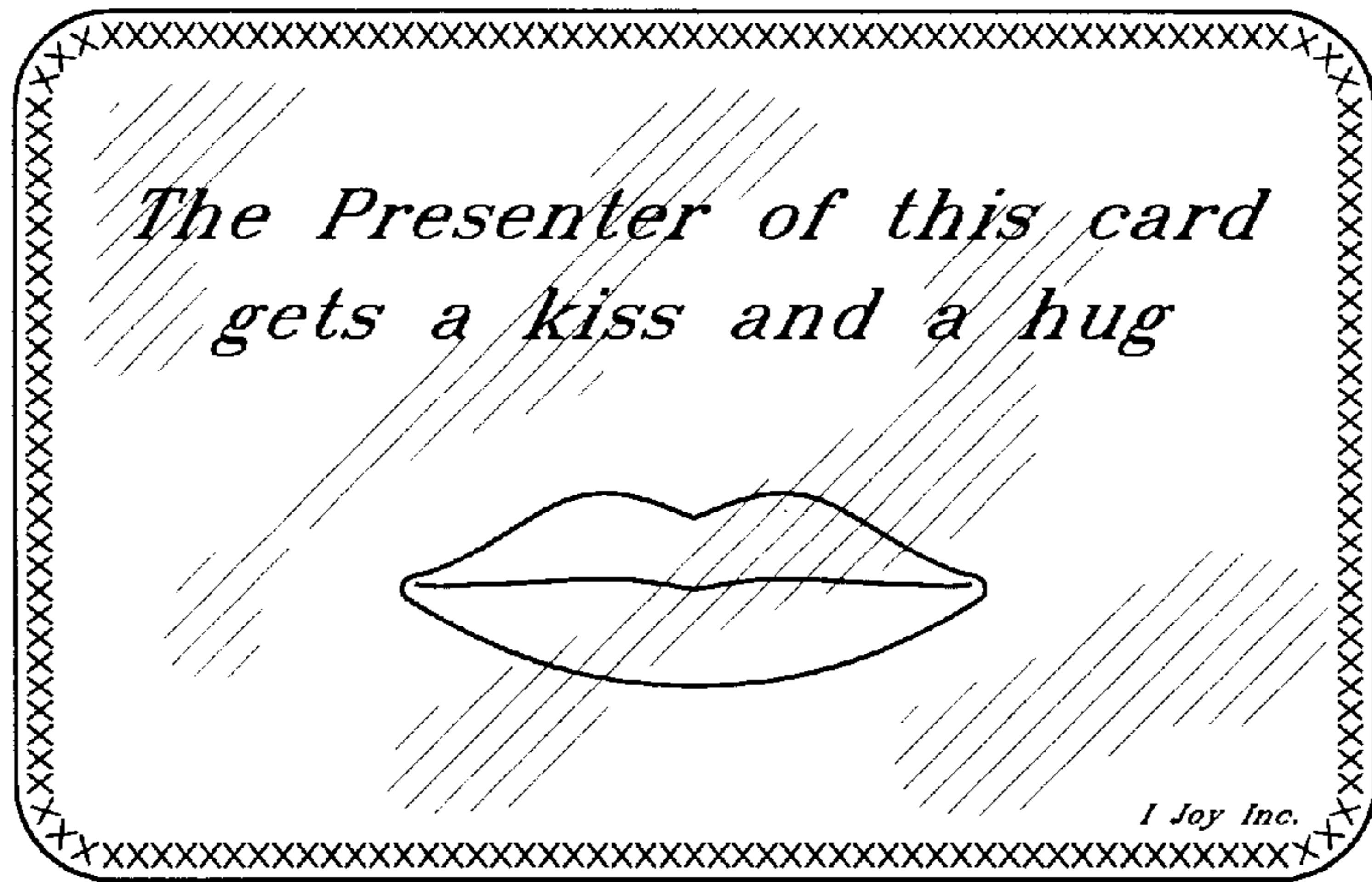
The ornamental design for a novelty card, as shown.

**DESCRIPTION**

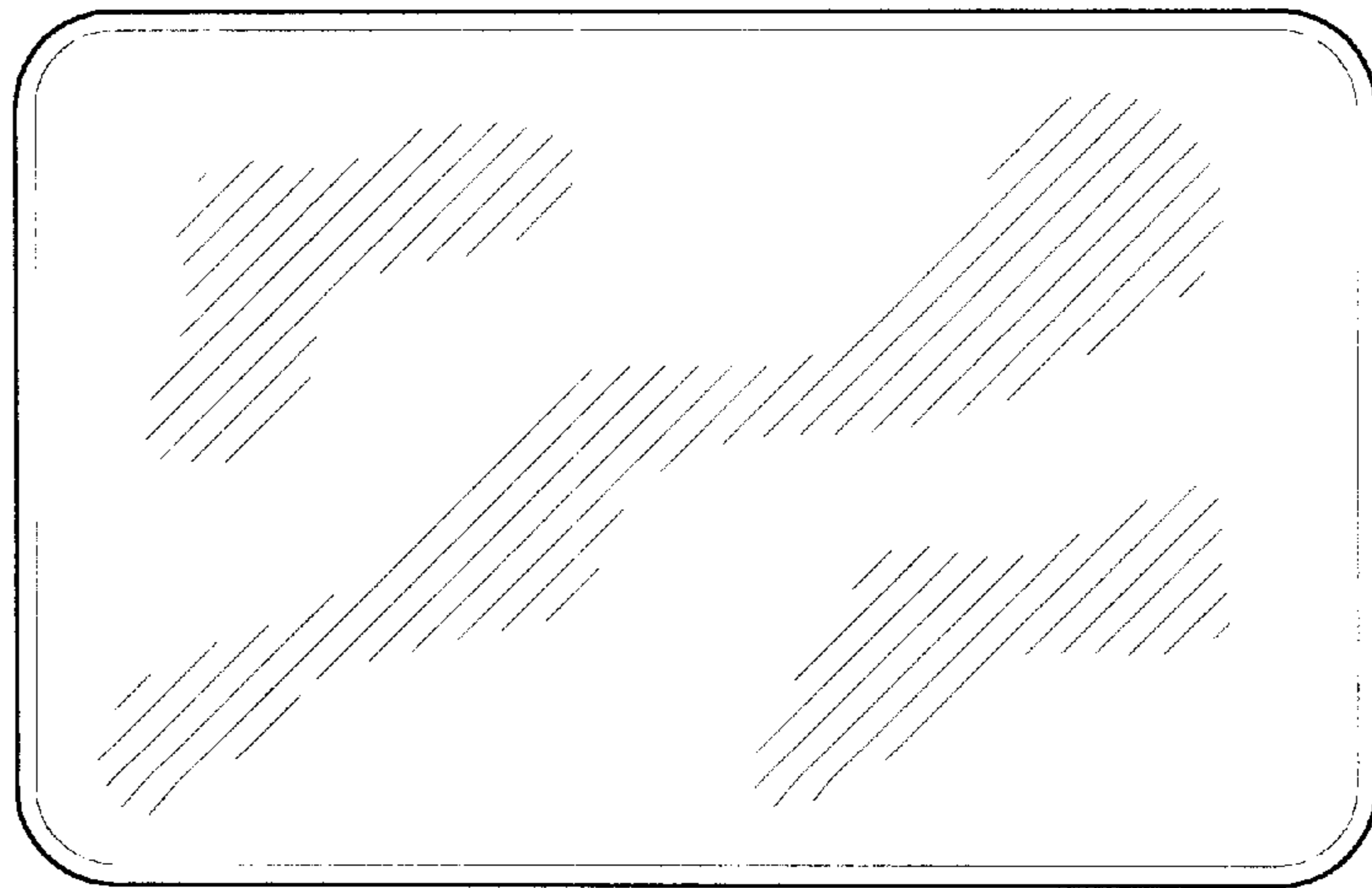
FIG. 1 is a front elevational view of the novelty card of the present invention;  
FIG. 2 is a back elevational view of the novelty card of FIG. 1;  
FIG. 3 is a left side elevational view of the novelty card of FIG. 1;  
FIG. 4 is a right side elevational view of the novelty card of FIG. 1;  
FIG. 5 is a top plan view of the novelty card of FIG. 1; and,  
FIG. 6 is a bottom plan view of the novelty card of FIG. 1.

**1 Claim, 2 Drawing Sheets**






*Fig. 1*




*Fig. 2*




*Fig. 3*

*Fig. 4*



*Fig. 5*



*Fig. 6*