



US00D416597S

United States Patent [19]
Grove et al.

[11] **Patent Number: Des. 416,597**
[45] **Date of Patent: ** Nov. 16, 1999**

[54] **GOLF CLUB GRIP**
[75] Inventors: **James E. Grove**, Marina Del Rey;
Andy Siew Fun Vong, Venice, both of
Calif.
[73] Assignee: **L.A. Products Design, LLC**, Marina
Del Ray, Calif.
[**] Term: **14 Years**
[21] Appl. No.: **29/093,955**
[22] Filed: **Sep. 22, 1998**
[51] **LOC (6) Cl.** **21-02**
[52] **U.S. Cl.** **D21/756**
[58] **Field of Search** D21/756; 473/300-303,
473/201-203

4,867,453 9/1989 Winters .
5,005,254 4/1991 Uffindell .
5,398,930 3/1995 Gibson .
5,405,139 4/1995 Gagarin .
5,480,146 1/1996 Comer 473/203

Primary Examiner—Ted Shooman
Assistant Examiner—Mitchell I. Siegel
Attorney, Agent, or Firm—Richardson & Folise

[57] **CLAIM**

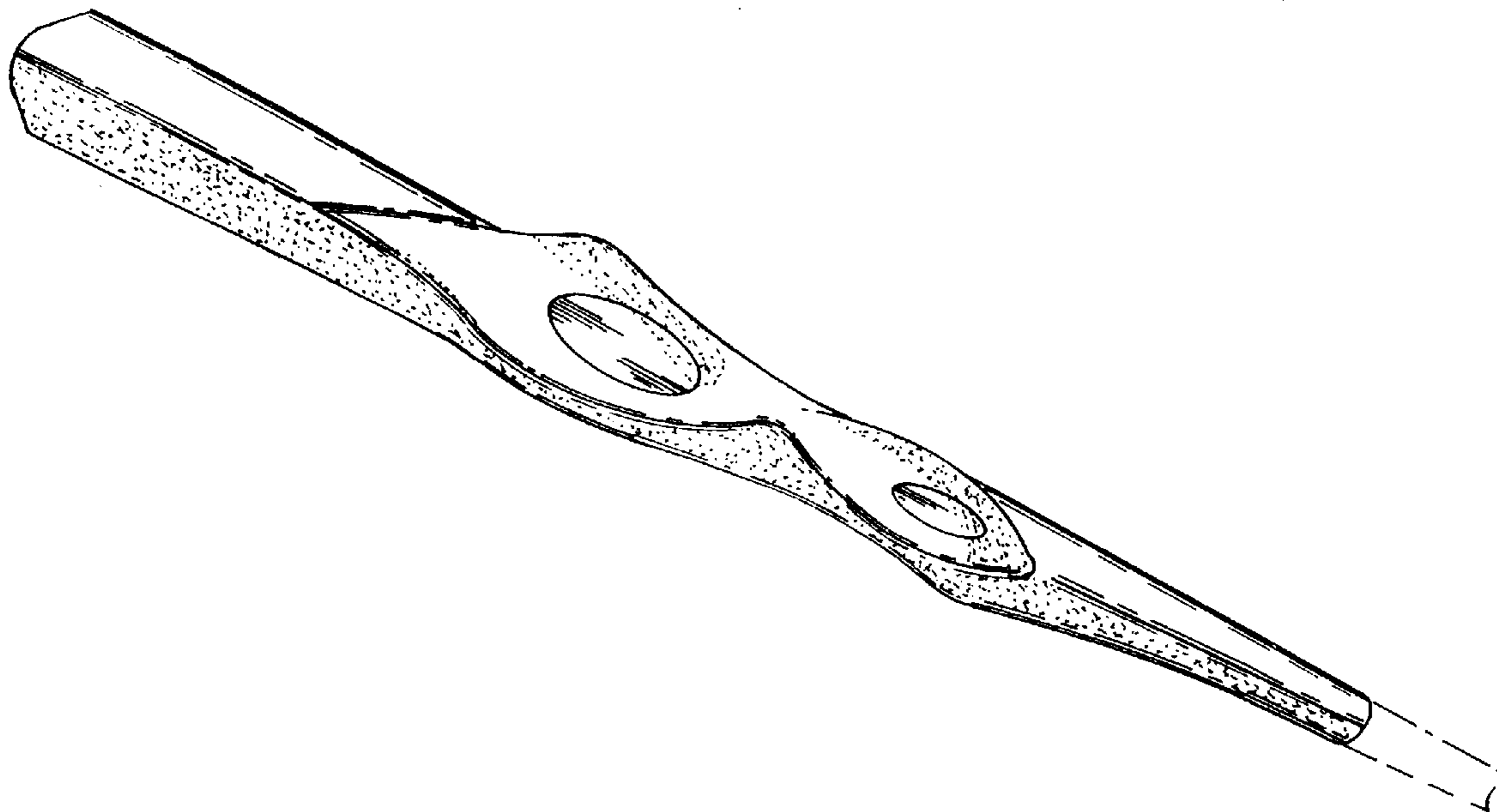
The ornamental design for a golf club grip, as shown and described.

DESCRIPTION

FIG. 1 is a top, left isometric environmental view of the golf club grip including a portion of a golf club shaft shown in phantom lines.
FIG. 2 is a left side elevational view of the golf club grip shown in FIG. 1.
FIG. 3 is a rear elevational view of the golf club grip.
FIG. 4 is a right side elevational view of the golf club grip.
FIG. 5 is a top plan view of the golf club grip; and,
FIG. 6 is a bottom plan view of the golf club grip.
The broken line showing of a fragmented shaft is for illustrative purposes only and forms no part of the claimed design.

[56] **References Cited**
U.S. PATENT DOCUMENTS
D. 314,600 2/1991 Tosti D21/756
D. 319,278 8/1991 Tosti D21/756
D. 361,110 8/1995 Koeneman et al. D21/756
2,046,191 6/1936 Smith .
2,146,048 2/1939 Barnhart .
2,628,100 2/1953 Beebe .
4,511,147 4/1985 Olsen .

1 Claim, 2 Drawing Sheets



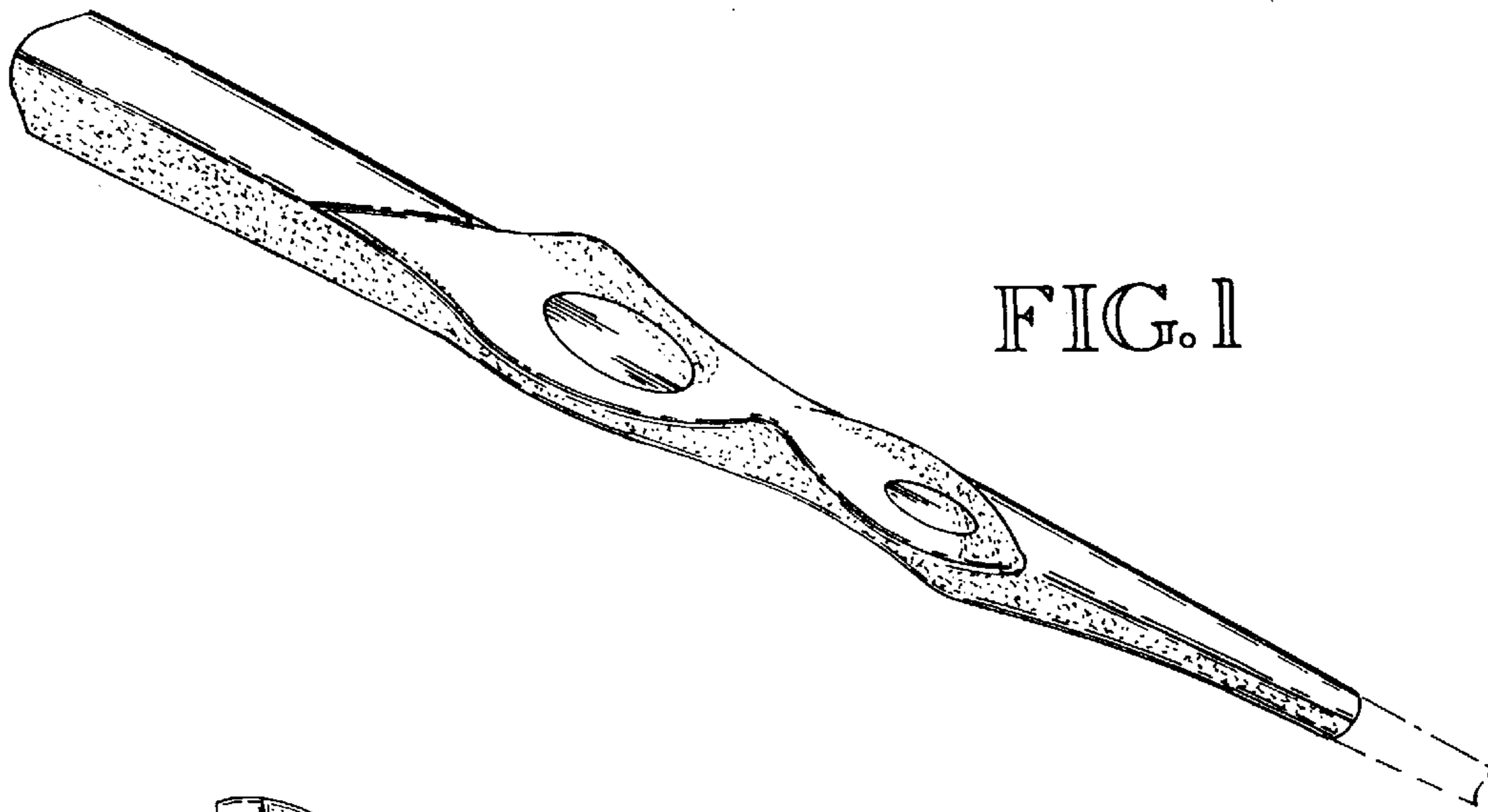


FIG. 1

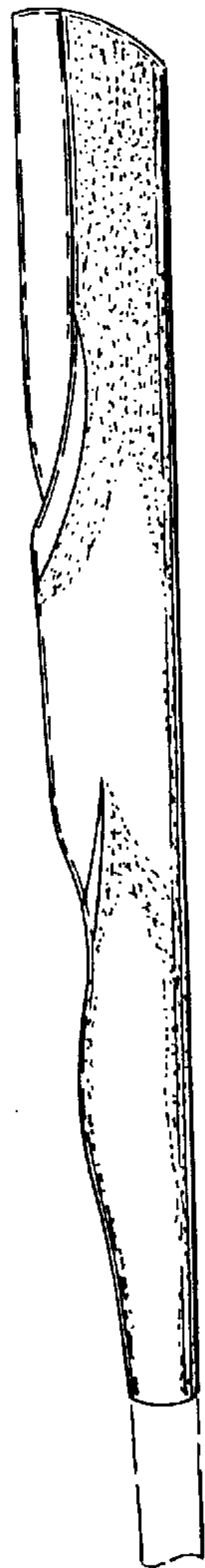


FIG. 2

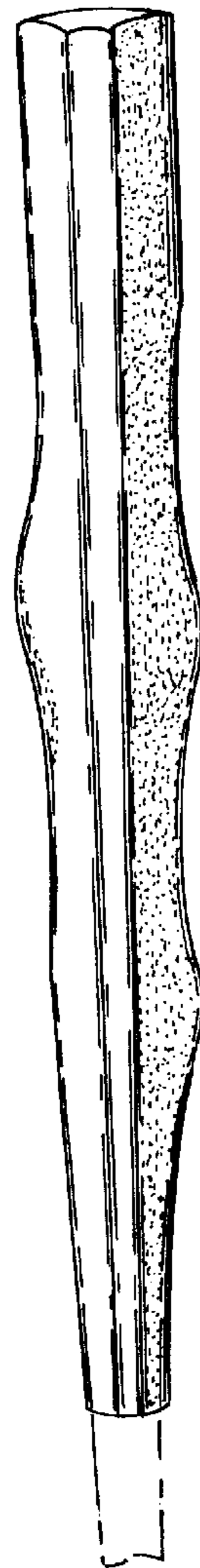


FIG. 3

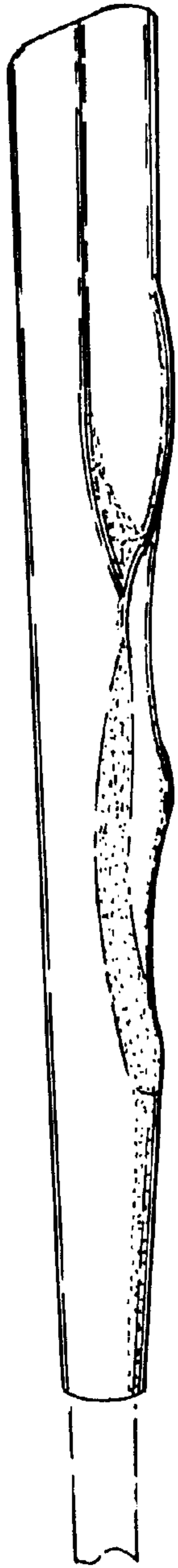


FIG. 4



FIG. 5



FIG. 6