



US00D412078S

United States Patent [19] Bidwell

[11] **Patent Number: Des. 412,078**
[45] **Date of Patent: ** Jul. 20, 1999**

[54] **PRODUCT MERCHANDISING UNIT**

[75] Inventor: **Christopher C. Bidwell**, Dunwoody, Ga.

[73] Assignee: **Paul Flum Ideas, Inc.**, St. Louis, Mo.

[**] Term: **14 Years**

[21] Appl. No.: **29/096,180**

[22] Filed: **Nov. 6, 1998**

Related U.S. Application Data

[62] Division of application No. 29/077,281, Oct. 1, 1997, Pat. No. Des. 406,712.

[51] **LOC (6) Cl.** **06-04**

[52] **U.S. Cl.** **D6/510**

[58] **Field of Search** D6/509-511, 450, D6/408, 466-468, 475-479; 211/131, 85.4, 85.26, 49.1, 59.2, 59.3, 126.1, 133.1; 312/42, 71

[56] References Cited

U.S. PATENT DOCUMENTS

D. 296,397 6/1988 Cugley D6/476

D. 363,840	11/1995	Weshler	D6/476
D. 364,987	12/1995	Chow	D6/629
D. 385,438	10/1997	Jay	D6/450
3,581,681	6/1971	Newton	108/56.1
4,579,233	4/1986	Hepp	211/126.1
4,887,724	12/1989	Pielechowski et al.	211/126.1 X
4,901,872	2/1990	Lang	211/133.1
4,981,224	1/1991	Reushing	211/126.1

Primary Examiner—Doris V. Coles
Assistant Examiner—Linda Brooks
Attorney, Agent, or Firm—Haverstock, Garrett and Roberts

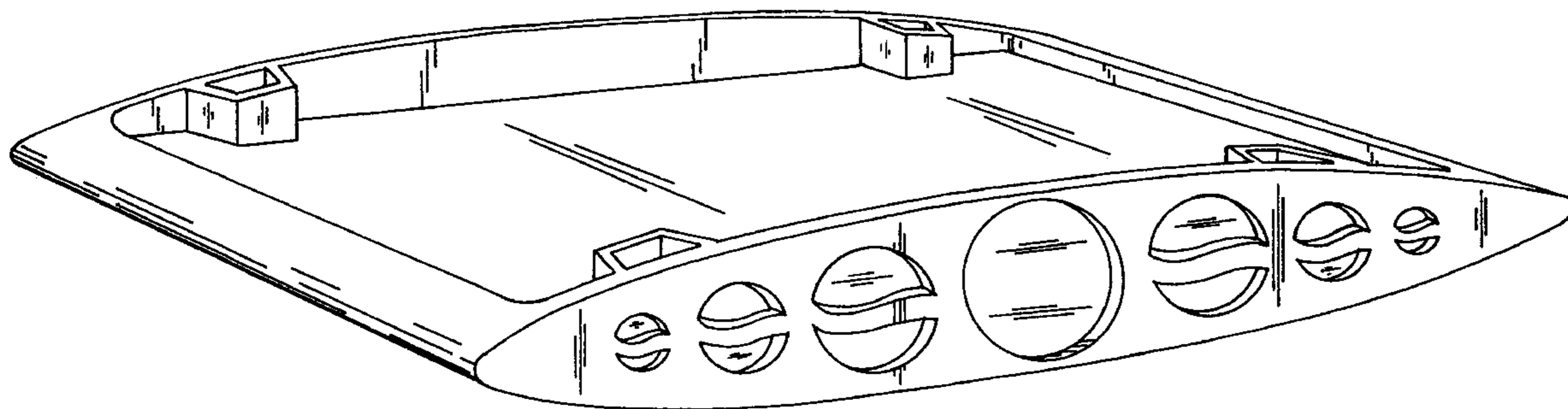
[57] CLAIM

The ornamental design for a product merchandising unit, as shown and deccribed.

DESCRIPTION

FIG. 1 is a perspective view of a product merchandising display unit showing my new design;
FIG. 2 is a top plan view thereof;
FIG. 3 is a front elevational view thereof, the rear elevational view being a mirror image thereof;
FIG. 4 is a bottom plan view thereof; and,
FIG. 5 is a left side elevational view thereof, the right side being a mirror image thereof.

1 Claim, 4 Drawing Sheets



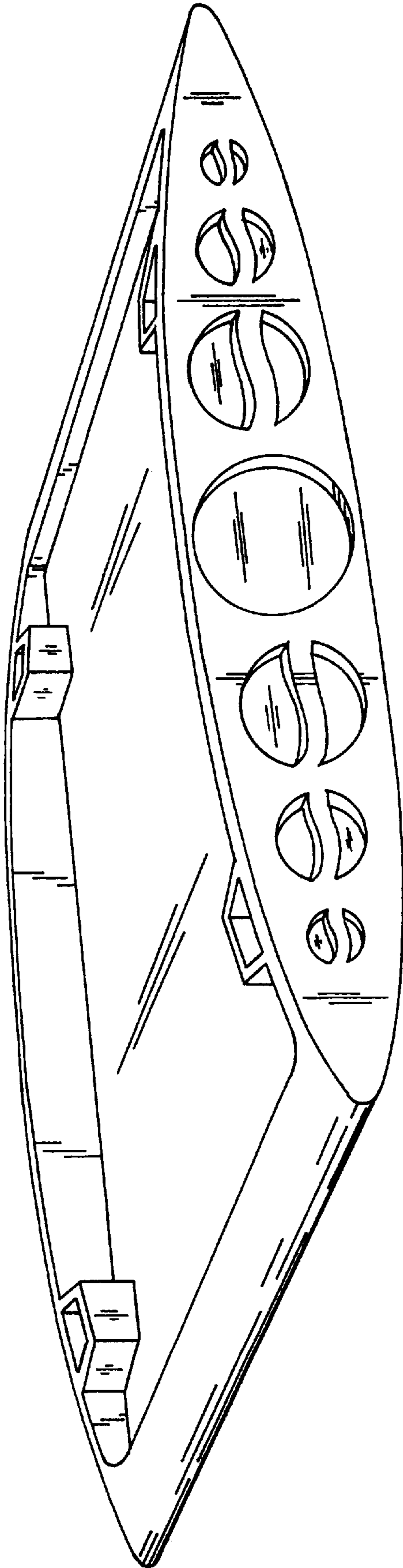


Fig. 1

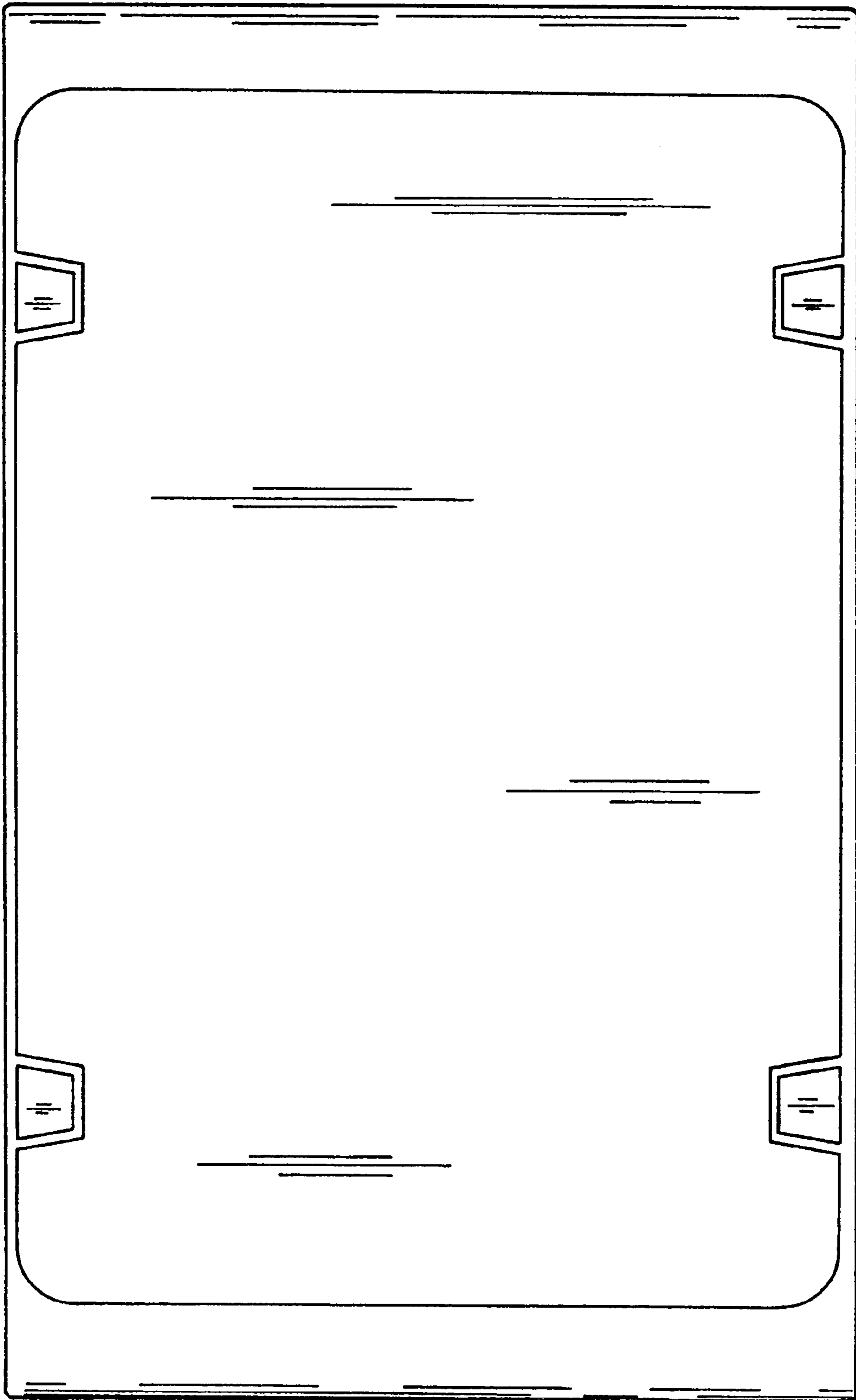


Fig. 2

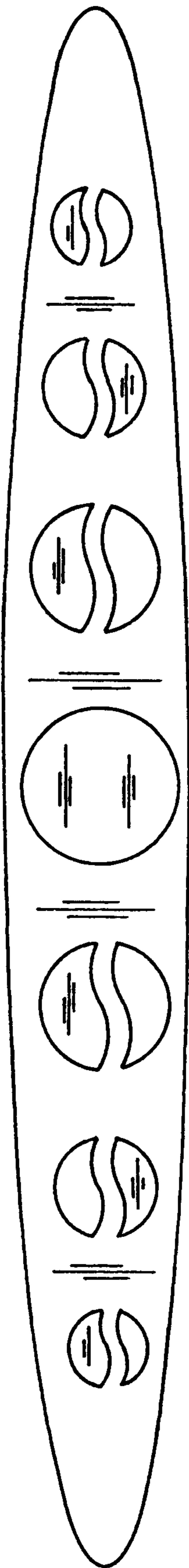


Fig. 3



Fig. 5

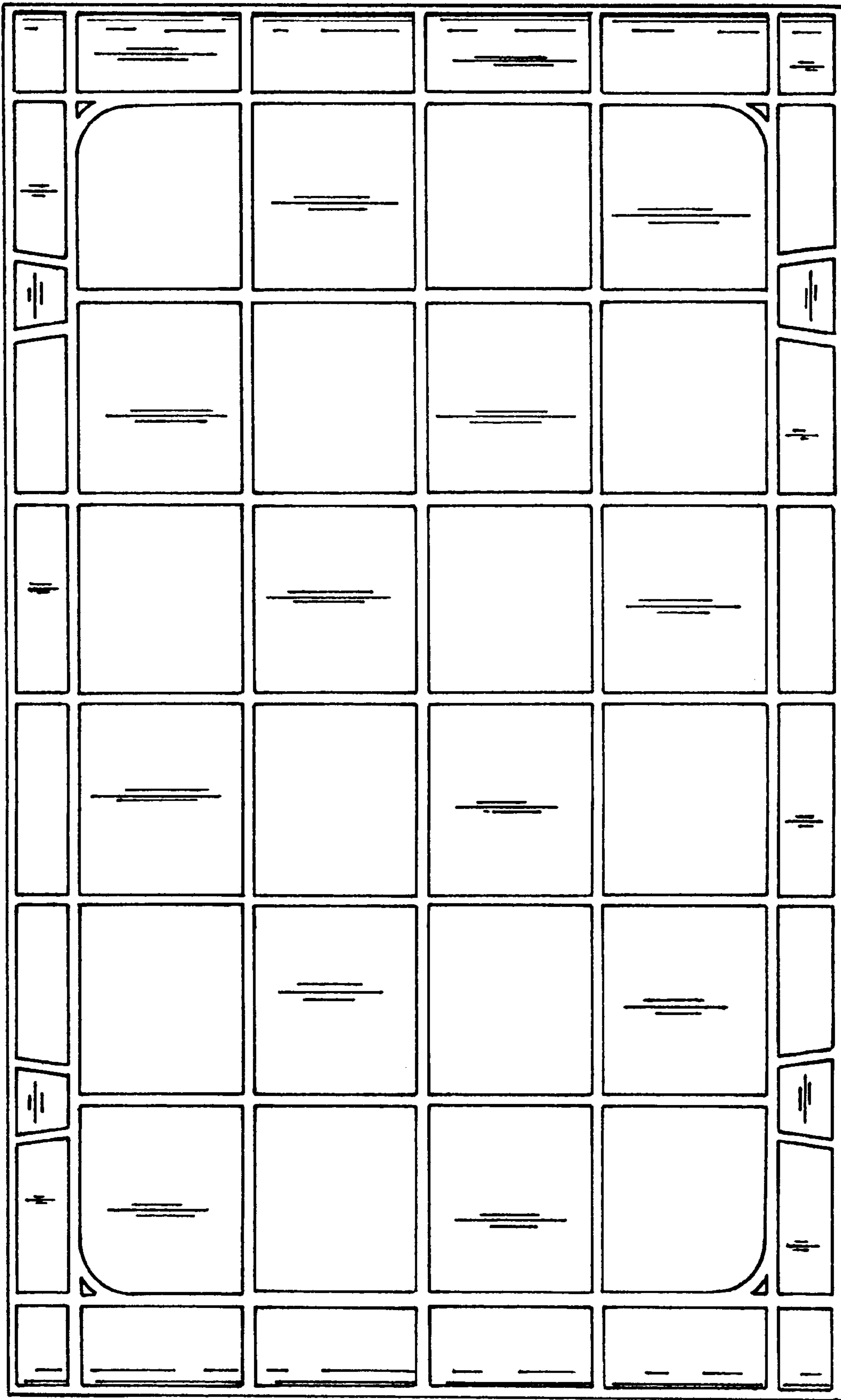


Fig. 4