



US00D411546S

# United States Patent [19] Chapman

[11] **Patent Number: Des. 411,546**

[45] **Date of Patent: \*\* Jun. 29, 1999**

[54] **TILLAGE POINT**

[75] Inventor: **Thomas George Chapman**, Freeling, Australia

[73] Assignee: **Farmland Pty Ltd**, Australia

[\*\*] Term: **14 Years**

[21] Appl. No.: **29/087,528**

[22] Filed: **May 4, 1998**

[30] **Foreign Application Priority Data**

Nov. 13, 1997 [AU] Australia ..... 3753/97

[51] **LOC (6) Cl.** ..... **15-03**

[52] **U.S. Cl.** ..... **D15/11; D15/29**

[58] **Field of Search** ..... D15/10-12, 28, D15/29; 111/149, 150, 152

[56] **References Cited**

**U.S. PATENT DOCUMENTS**

- D. 200,653 3/1965 Lex ..... D15/28
- D. 237,644 11/1975 Williams et al. .... D15/29
- D. 285,205 8/1986 Johnson ..... D15/29

- D. 285,691 9/1986 Johnson ..... D15/29
- 4,911,090 3/1990 Schimke ..... 111/150

*Primary Examiner*—Sandra L. Morris  
*Attorney, Agent, or Firm*—Brown, Martin, Haller & McClain, LLP

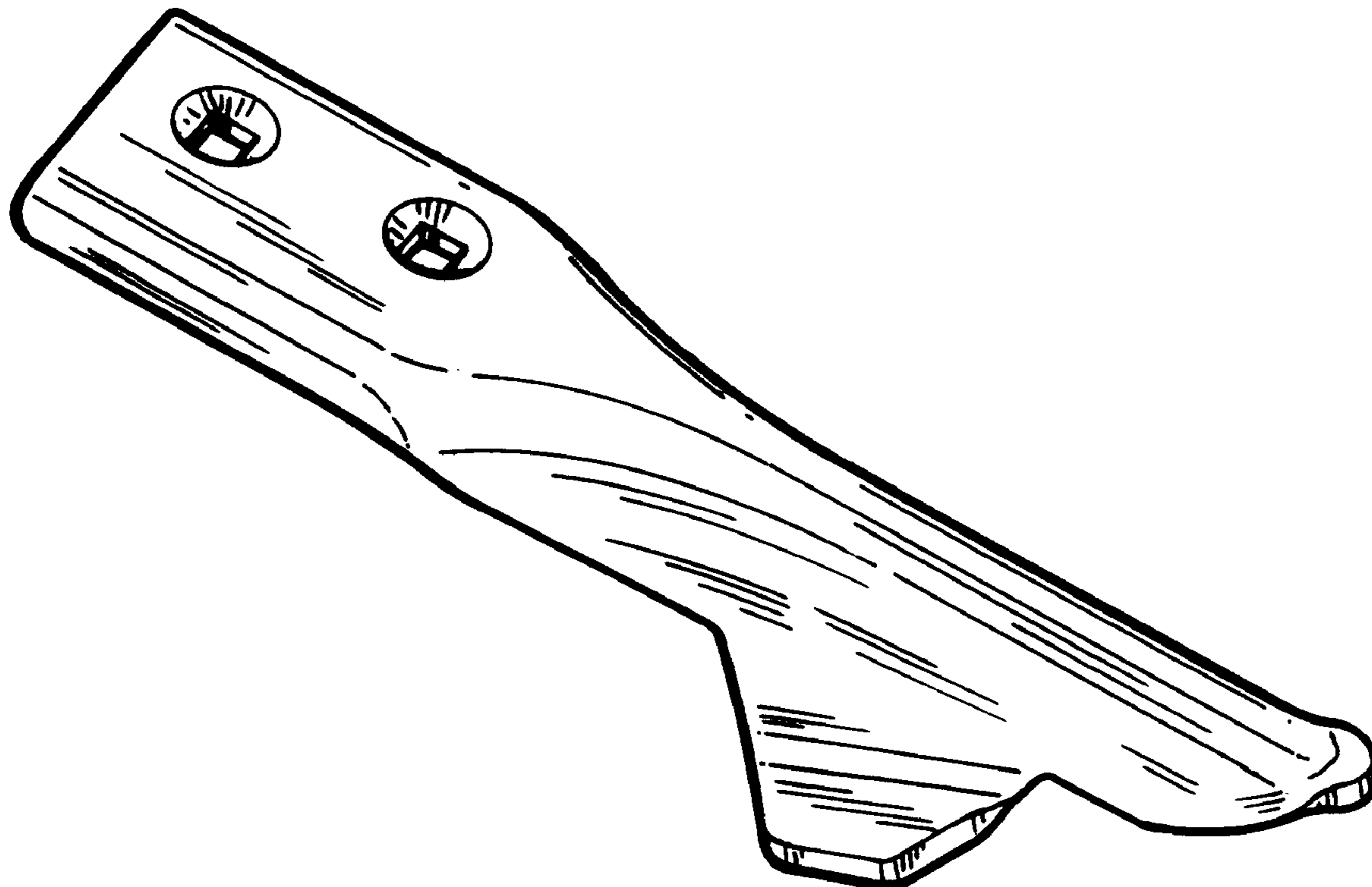
[57] **CLAIM**

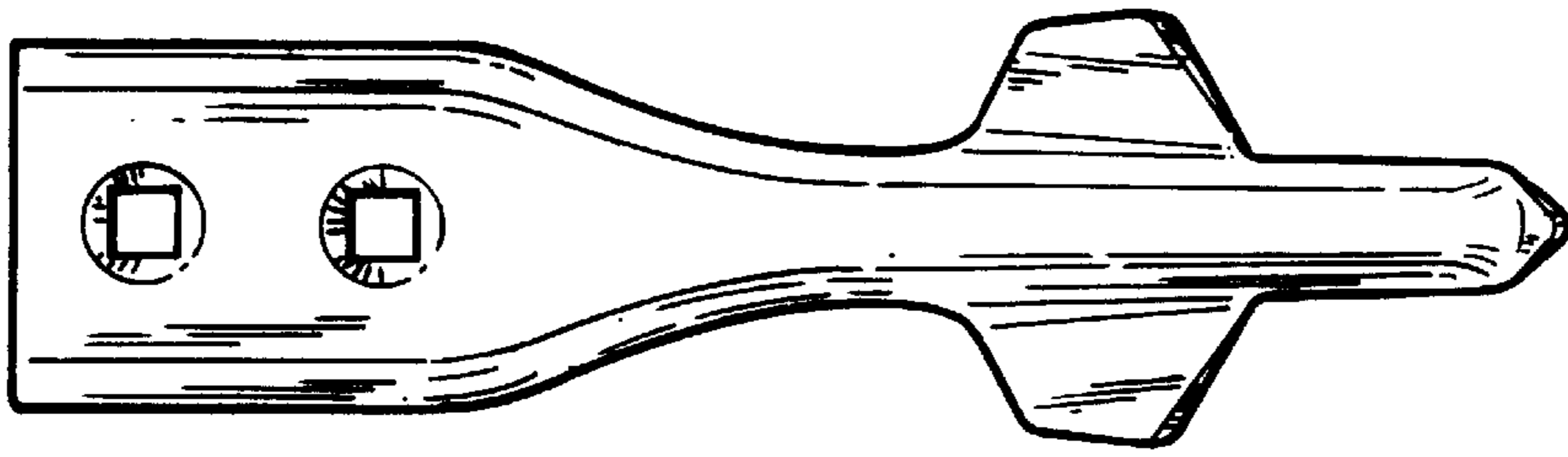
The ornamental design for a tillage point, as shown and described.

**DESCRIPTION**


FIG. 1 is a top perspective view of a tillage point made according to the preferred embodiment of the present invention;  
 FIG. 2 is an underside perspective view of the tillage point shown in FIG. 1;  
 FIG. 3 is a top view of the article;  
 FIG. 4 is a side elevational view of the article;  
 FIG. 5 is an end elevational view of the tillage point as viewed from its mounting end in the direction of its point; and,  
 FIG. 6 is an underside view of the article.

**1 Claim, 1 Drawing Sheet**

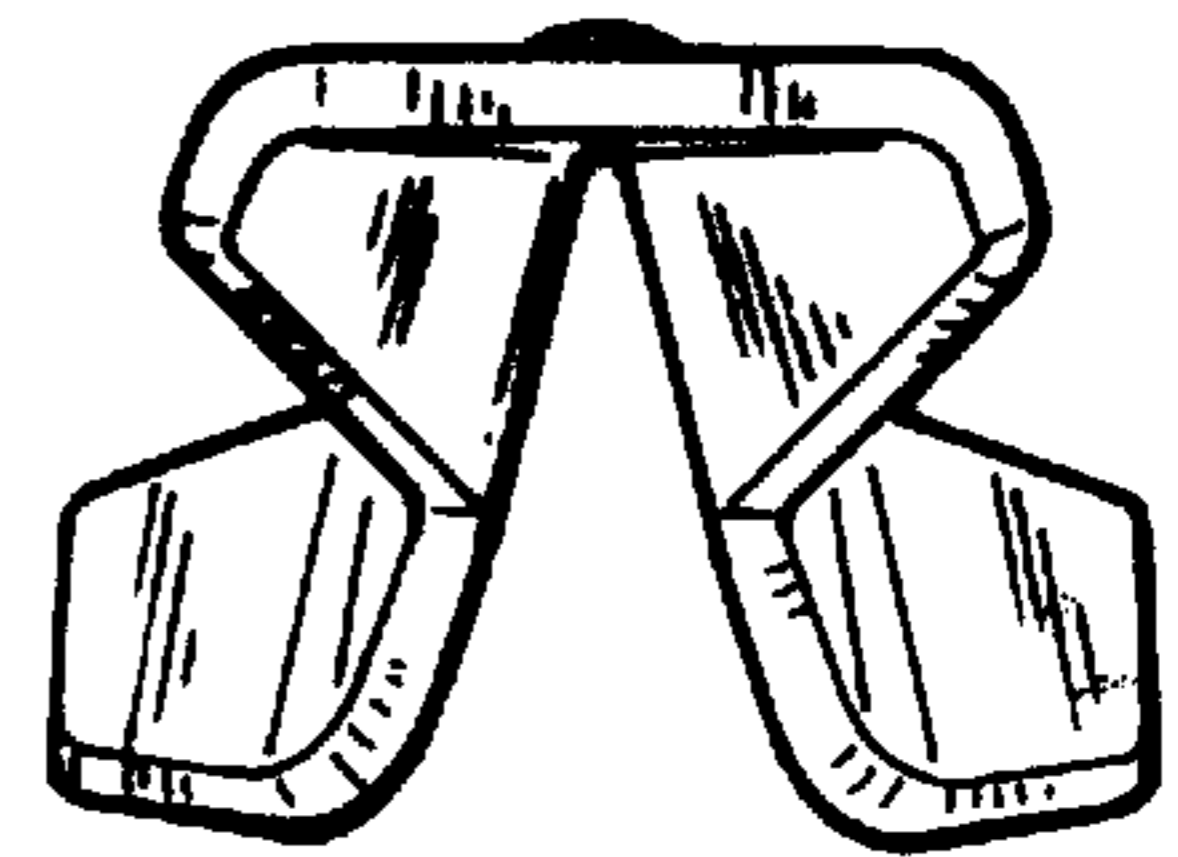




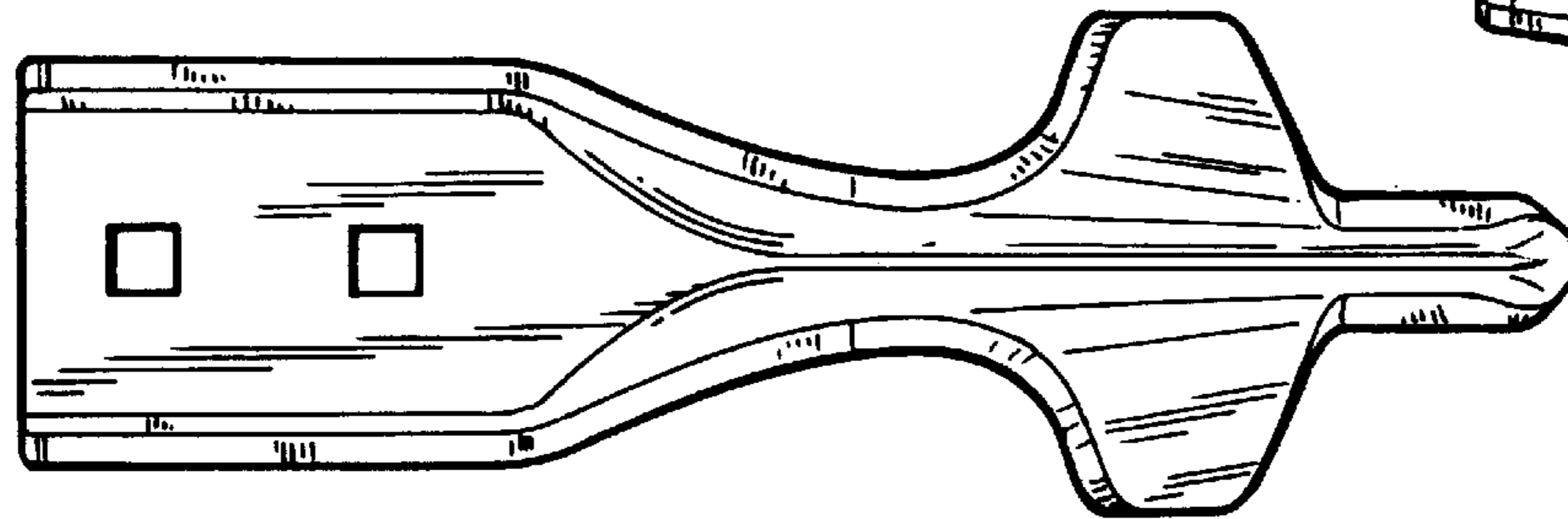
**FIG 3**



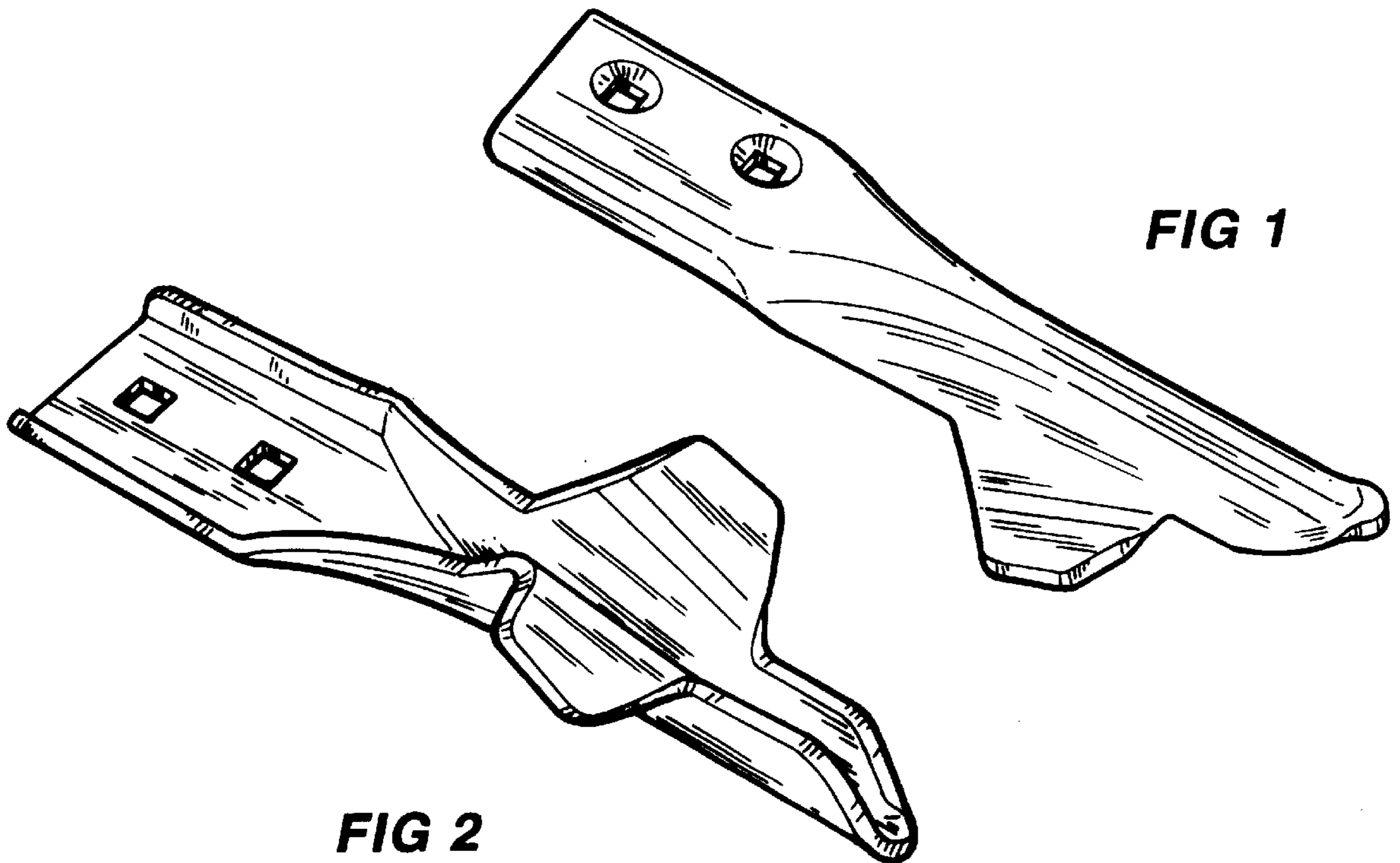
**FIG 4**



**FIG 5**



**FIG 6**



**FIG 1**

**FIG 2**