



US00D408626S

**United States Patent** [19]  
**Lage**

[11] **Patent Number: Des. 408,626**

[45] **Date of Patent: \*\*Apr. 27, 1999**

[54] **BANDAGE CONTAINER**

[75] Inventor: **David P. Lage**, Manchester, Mo.

[73] Assignee: **Quick Point, Inc.**, Fenton, Mo.

[\*\*] Term: **14 Years**

[21] Appl. No.: **29/083,070**

[22] Filed: **Feb. 4, 1998**

[51] **LOC (6) Cl.** ..... **03-01**

[52] **U.S. Cl.** ..... **D3/203**

[58] **Field of Search** ..... D3/201, 203, 205,  
D3/206; 206/214, 371, 379, 382, 5, 440,  
441

[56] **References Cited**

**U.S. PATENT DOCUMENTS**

- D. 140,925 4/1945 Christner et al. .... D2/203
- D. 291,947 9/1987 Nakata ..... D3/206
- D. 386,001 11/1997 Saffran ..... D3/203

**OTHER PUBLICATIONS**

Quick Point Catalog—1996 New Ideas—Cover page and p. 43.

*Primary Examiner*—Dominic Simone  
*Attorney, Agent, or Firm*—Polster, Lieder, Woodruff & Lucchesi, L.C.

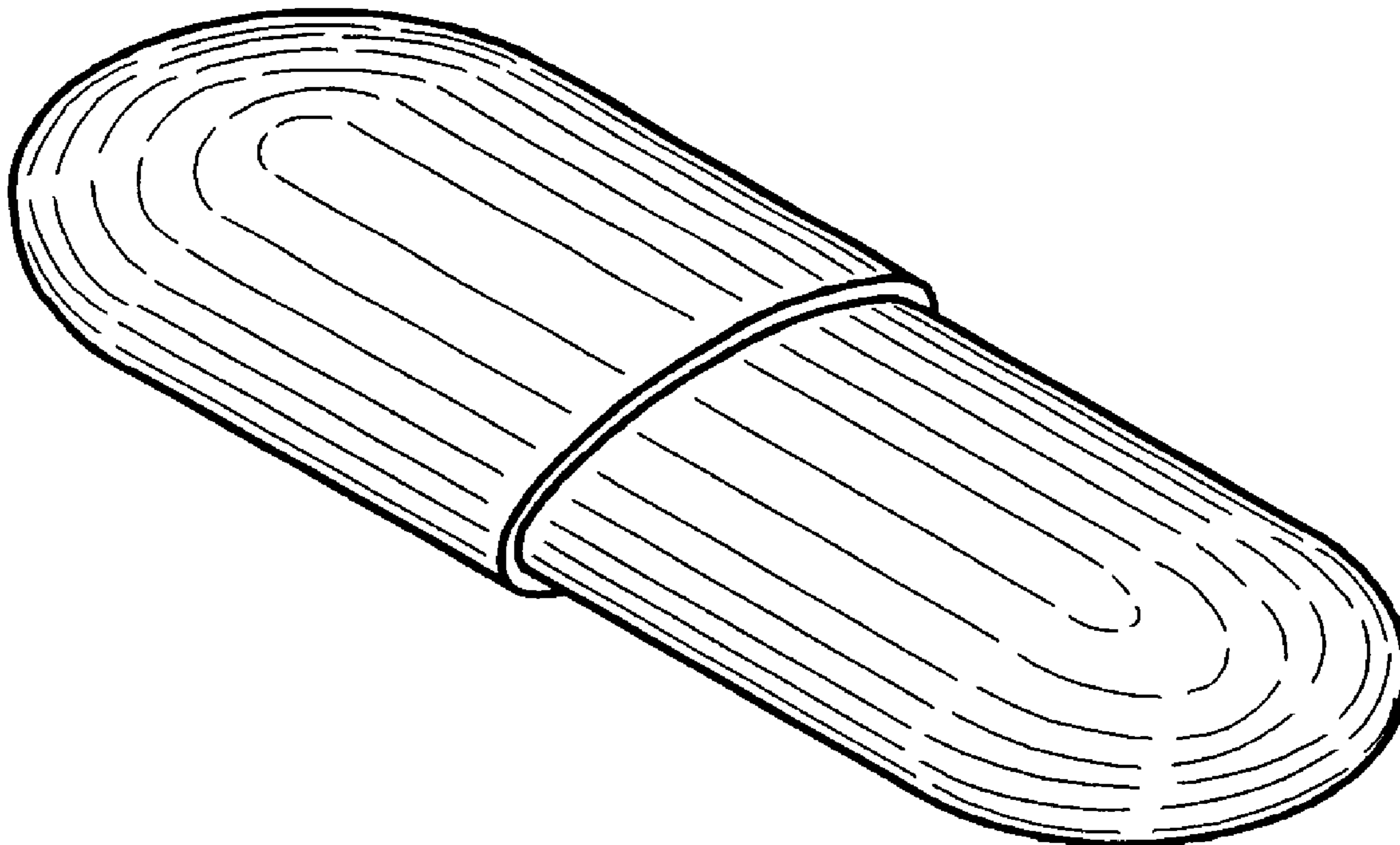
[57] **CLAIM**

The ornamental design for a bandage container, as shown and described.

**DESCRIPTION**

FIG. 1 is a top, front and right side perspective view of a bandage container showing my new design;  
FIG. 2 is a top plan view thereof;  
FIG. 3 is a bottom plan view thereof;  
FIG. 4 is a front elevational view thereof;  
FIG. 5 is a rear side elevational view thereof;  
FIG. 6 is a right side elevational view thereof;  
FIG. 7 is a left side elevational view thereof; and,  
FIG. 8 is a sectional view taken along line 8—8 of FIG. 1.

**1 Claim, 1 Drawing Sheet**



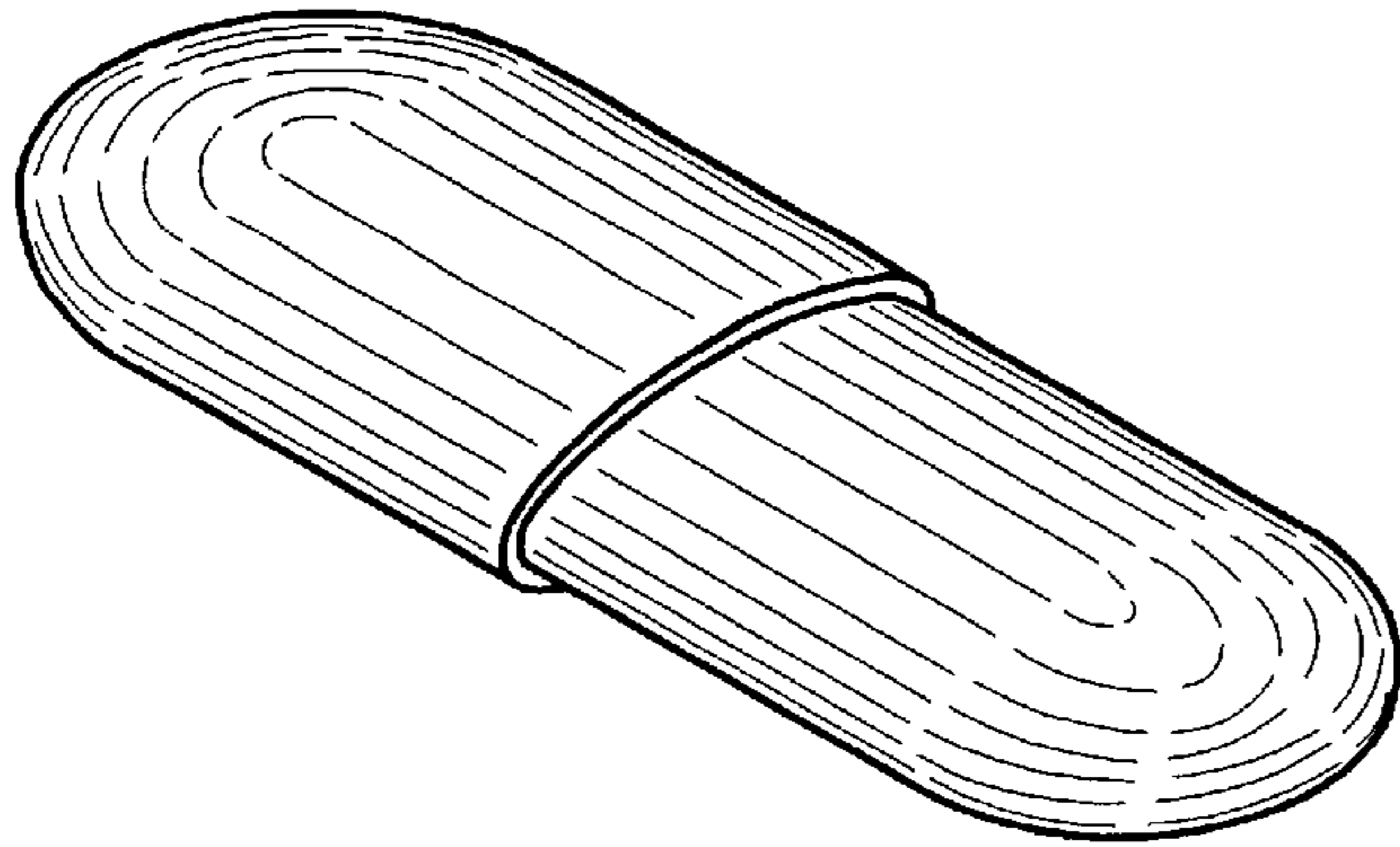


FIG. 1




FIG. 2

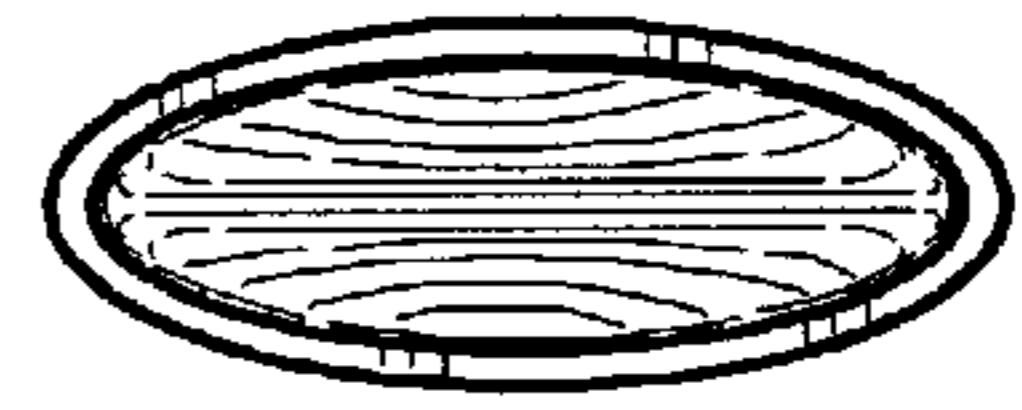


FIG. 6




FIG. 3



FIG. 7




FIG. 4




FIG. 5




FIG. 8