



US00D405826S

United States Patent [19]
Wörther

[11] **Patent Number: Des. 405,826**

[45] **Date of Patent: **Feb. 16, 1999**

[54] **WRITING INSTRUMENT**

[76] Inventor: **Gerhard Wörther**, Hermannstrasse 5,
D-76530 Baden-Baden, Germany

[**] Term: **14 Years**

[21] Appl. No.: **76,389**

[22] Filed: **Sep. 9, 1997**

[30] **Foreign Application Priority Data**

Jul. 24, 1997 [DE] Germany M 97 06 802.0

[51] **LOC (6) Cl.** **19-06**

[52] **U.S. Cl.** **D19/49; D19/43; D19/57**

[58] **Field of Search** D19/35, 36, 41-51,
D19/53-58, 81-85; 401/221, 6, 7, 202,
243-247

[56] **References Cited**

U.S. PATENT DOCUMENTS

D. 94,375 1/1935 Back D19/49

D. 117,839 11/1939 Zoll D19/49
D. 273,396 4/1984 Hechter D19/56 X
D. 328,311 7/1992 Nitta D19/43 X
D. 383,162 9/1997 Wörther D19/49

Primary Examiner—Martie K. Holtje
Attorney, Agent, or Firm—Collard & Roe, P.C.


[57] **CLAIM**

The ornamental design for a writing instrument, as shown and described.

DESCRIPTION

FIG. 1 is a left side elevational view of a writing instrument showing my new design;
FIG. 2 is a front elevational view;
FIG. 3 is a right side elevational view;
FIG. 4 is a rear elevational view;
FIG. 5 is a top plan view; and,
FIG. 6 is a bottom plan view thereof.

1 Claim, 1 Drawing Sheet



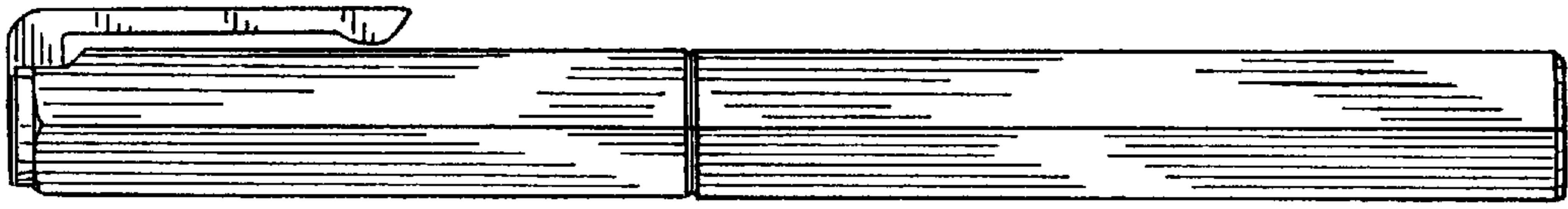


FIG. 1




FIG. 2




FIG. 3




FIG. 4

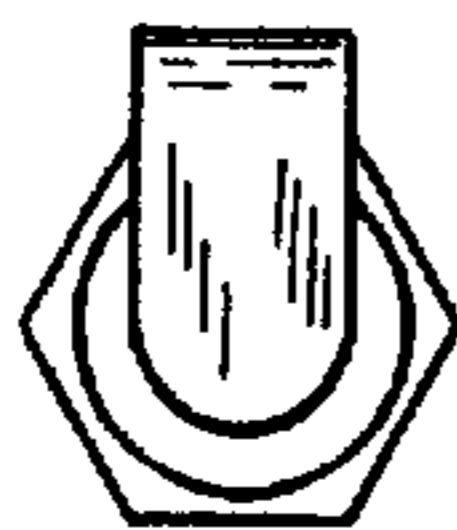


FIG. 5



FIG. 6