



US00D398745S

United States Patent [19] Cass

[11] **Patent Number: Des. 398,745**

[45] **Date of Patent: **Sep. 29, 1998**

[54] **PORTION OF A SHOE OUTSOLE**

[75] Inventor: **William J. Cass**, Hillsboro, Oreg.

[73] Assignee: **Nike, Inc.**, Beaverton, Oreg.

[**] Term: **14 Years**

[21] Appl. No.: **85,256**

[22] Filed: **Mar. 19, 1998**

[51] **LOC (6) Cl.** **02-04**

[52] **U.S. Cl.** **D2/954; D2/952**

[58] **Field of Search** D2/897, 902, 906,
D2/808, 914, 916, 919, 946-962, 964;
36/44, 85, 101, 103, 104, 106, 113-115,
124, 126, 127-130, 3 B, 11.5, 12-15, 22 R,
25 R, 30 R, 32 R, 32 A, 33, 172

[56] **References Cited**

U.S. PATENT DOCUMENTS

- D. 39,747 1/1909 McKenna .
- D. 234,930 4/1975 Arambasic .
- D. 259,595 6/1981 Famolare, Jr. .
- D. 275,146 8/1984 Kilgore .
- D. 281,543 12/1985 Nagano .
- D. 281,641 12/1985 Shiki .
- D. 293,503 1/1988 Mitsui et al. .
- D. 296,040 6/1988 Le .
- D. 298,483 11/1988 Liggett et al. .
- D. 301,934 7/1989 Simonin .
- D. 305,279 1/1990 Hase .
- D. 325,808 5/1992 Austin D2/955
- D. 342,376 12/1993 James .
- D. 343,505 1/1994 James .
- D. 350,430 9/1994 Pallera D2/952
- D. 366,754 2/1996 Valverde .
- D. 379,862 6/1997 Morgan .

- D. 384,796 10/1997 Smith, III .
- 1,710,976 4/1929 Harshberger 36/35 R
- 4,653,206 3/1987 Tanel .

OTHER PUBLICATIONS

- Nike Footwear Catalog, Fall 1998, p. 104. Published Dec. 1997.
- Nike Footwear Catalog, Fall 1997, p. 81. Published Dec. 1996.
- Nike Footwear Catalog, Fall 1996, p. 24. Published Dec. 1995.
- Nike Footwear Catalog, Spring 1995, p. 21. Published Jun. 1994.
- Nike Footwear Catalog, Spring 1992, p. 126. Published May 1991.
- Nike Footwear Catalog, Spring 1986, p. 34. Published Jun. 1985.

Primary Examiner—Celia Murphy
Attorney, Agent, or Firm—Banner & Witcoff, Ltd.

[57] **CLAIM**

The ornamental design for a portion of a shoe outsole, as shown and described.

DESCRIPTION

FIG. 1 is a bottom perspective view of a portion of a shoe outsole showing my new design;
FIG. 2 is a bottom plan view thereof;
FIG. 3 is a cross section taken through line 3—3 of FIG. 2;
FIG. 4 is a cross section taken through line 4—4 of FIG. 2;
and,
FIG. 5 is a cross section taken through line 5—5 of FIG. 2. The broken line showing of the oval elements and the remainder of the shoe is for illustrative purposes and forms no part of the claimed design.

1 Claim, 2 Drawing Sheets

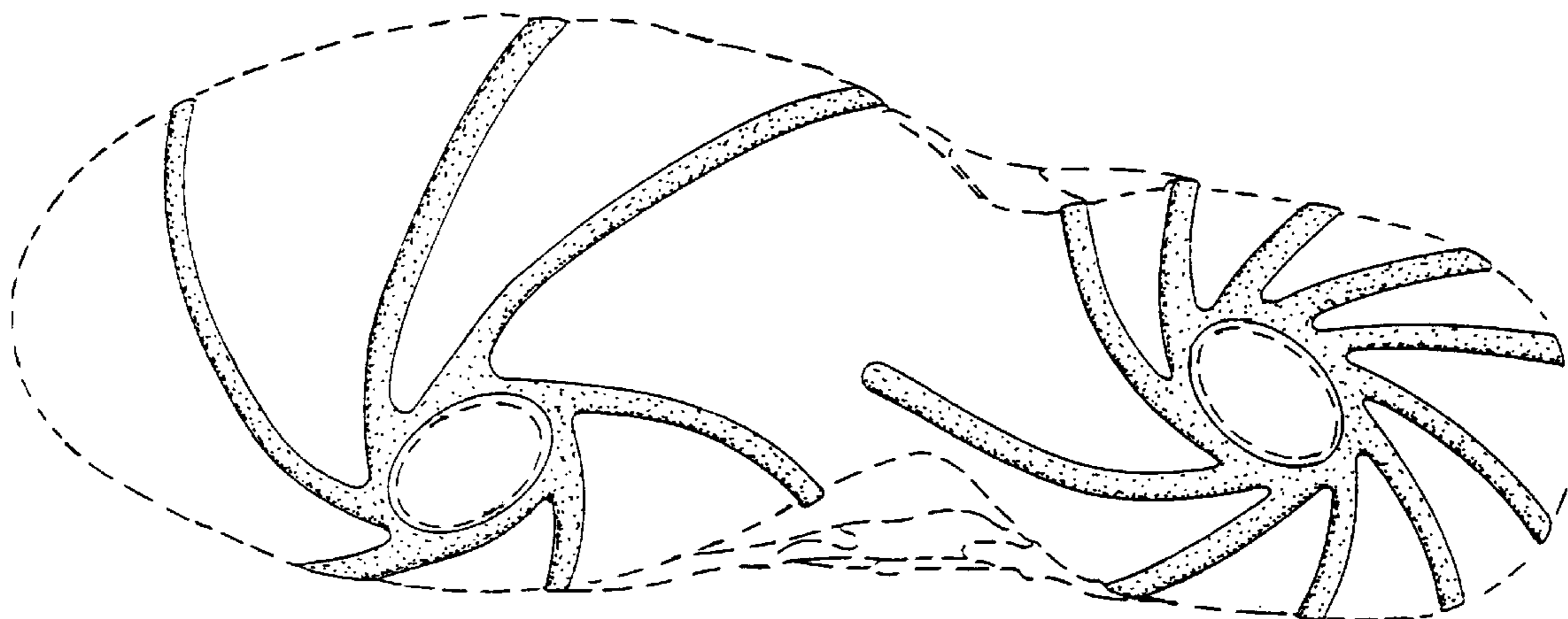


FIG. 1

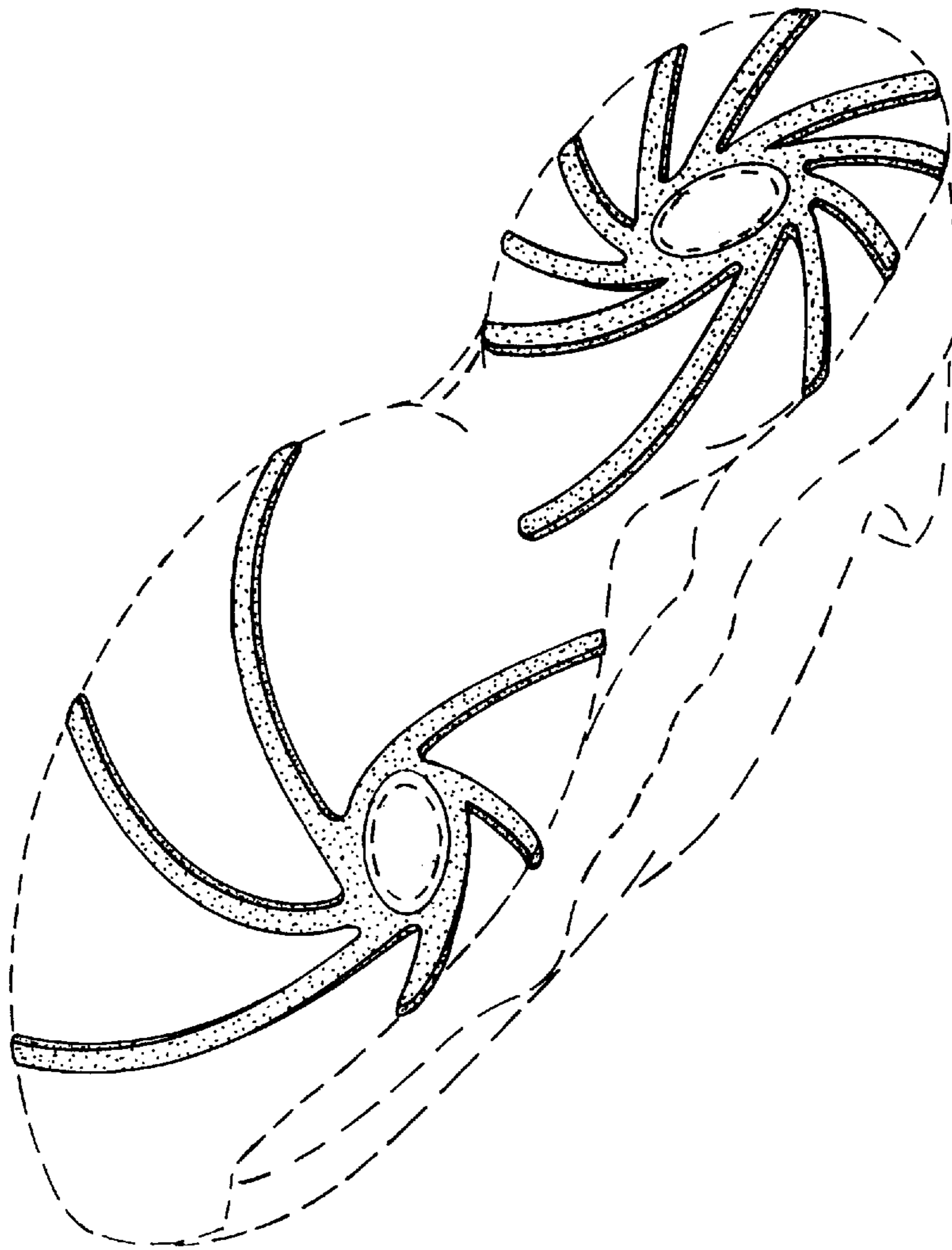
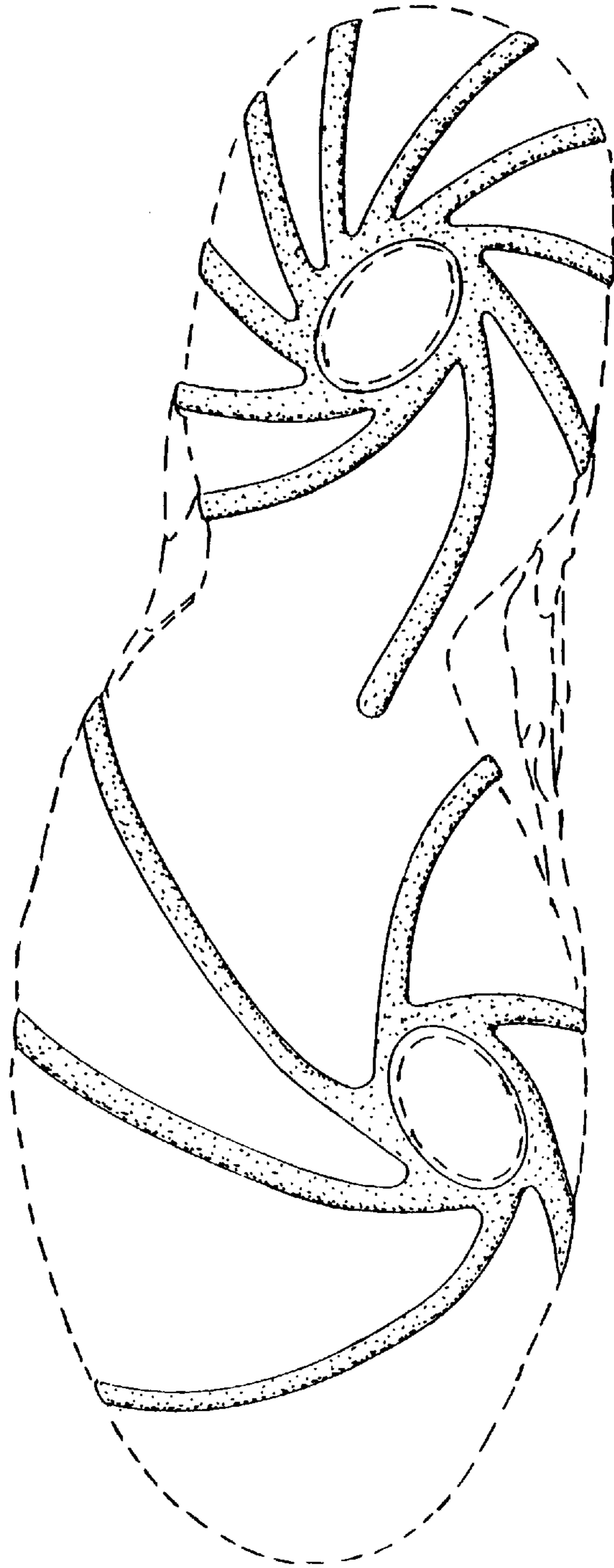


FIG. 2



UNITED STATES PATENT AND TRADEMARK OFFICE
CERTIFICATE OF CORRECTION

PATENT NO. : Des. 398,745
DATED : September 29, 1998
INVENTOR(S) : William J. Cass

It is certified that error appears in the above-identified patent and that said Letters Patent is hereby corrected as shown below:

On the title page,

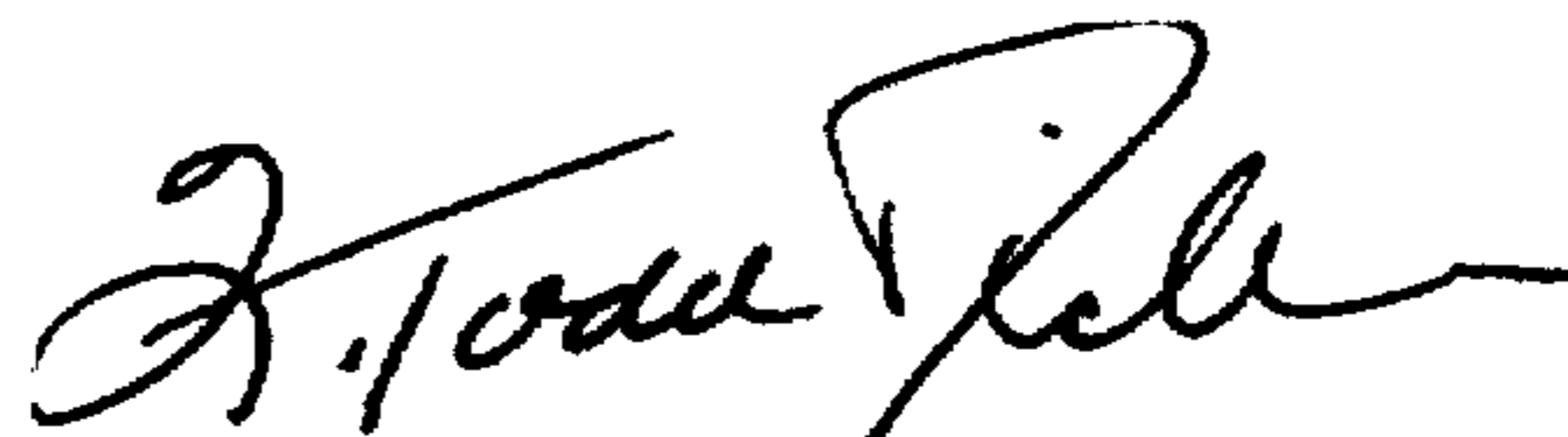
Item [56] References Cited

U. S. PATENT DOCUMENTS

Please add --Des. 396,549 8/1998 von Conta et al.--

Signed and Sealed this
Eighteenth Day of May, 1999

Attest:



Q. TODD DICKINSON

Attesting Officer

Acting Commissioner of Patents and Trademarks