



US00D397022S

United States Patent [19]

Caugh et al.

[11] Patent Number: **Des. 397,022**

[45] Date of Patent: ****Aug. 18, 1998**

[54] **KNOB**

D. 232,621 9/1974 Zagaroli D8/305

[75] Inventors: **Gerald Caugh**, Rockford; **Kevin DeWald**, Spring Lake; **Deborah Mattson**, Plainwell, all of Mich.

OTHER PUBLICATIONS

Belwith Cat.; p. 6; Knob p. 227, ©1978.

Phylrich Cat; p. 42-B; Knob ©1965.

[73] Assignee: **Belwith International**, Grandville, Mich.

[**] Term: **14 Years**

Primary Examiner—B. J. Bullock

Attorney, Agent, or Firm—Rader, Fishman & Grauer PLLC

[21] Appl. No.: **65,451**

[57] CLAIM

[22] Filed: **Aug. 8, 1996**

The ornamental design for the knob, as shown and described.

Related U.S. Application Data

DESCRIPTION

[62] Division of Ser. No. 43,393, Sep. 1, 1995, Pat. No. Des. 377,445, which is a division of Ser. No. 15,019, Nov. 5, 1993, Pat. No. Des. 369,289.

FIG. 1 is a front perspective view of the knob of the present invention;

[51] LOC (6) CL **08-06**

[52] U.S. Cl. **D8/310**

FIG. 2 is a front elevational view of the knob of the present invention; and,

[58] Field of Search D8/300, 305, 307, D8/310; 16/110 R, 121

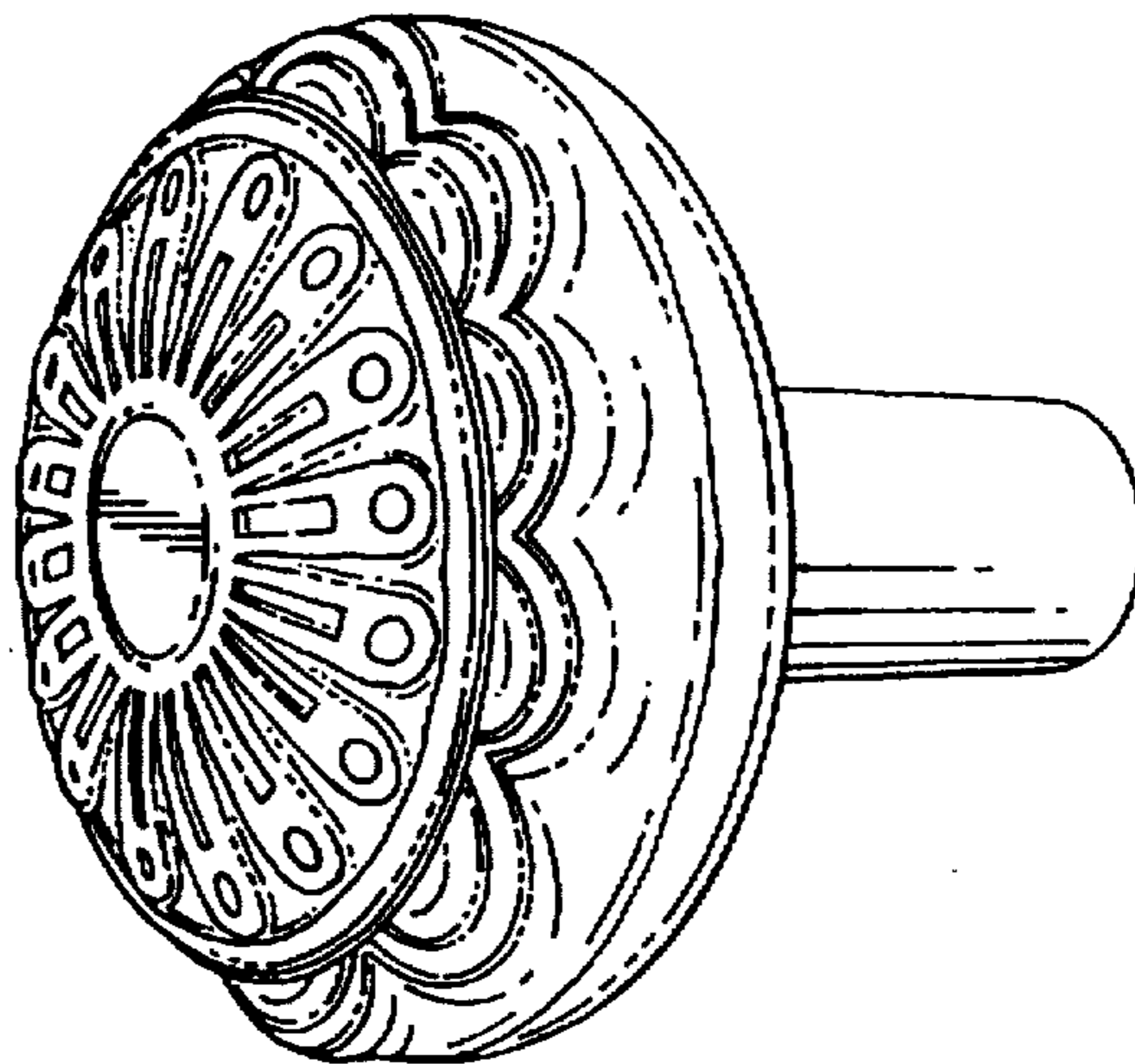
FIG. 3 is a cross sectional view taken substantially through lines 3—3 of FIG. 2.

[56] References Cited

U.S. PATENT DOCUMENTS

D. 211,778 7/1968 Stone D8/310

1 Claim, 1 Drawing Sheet



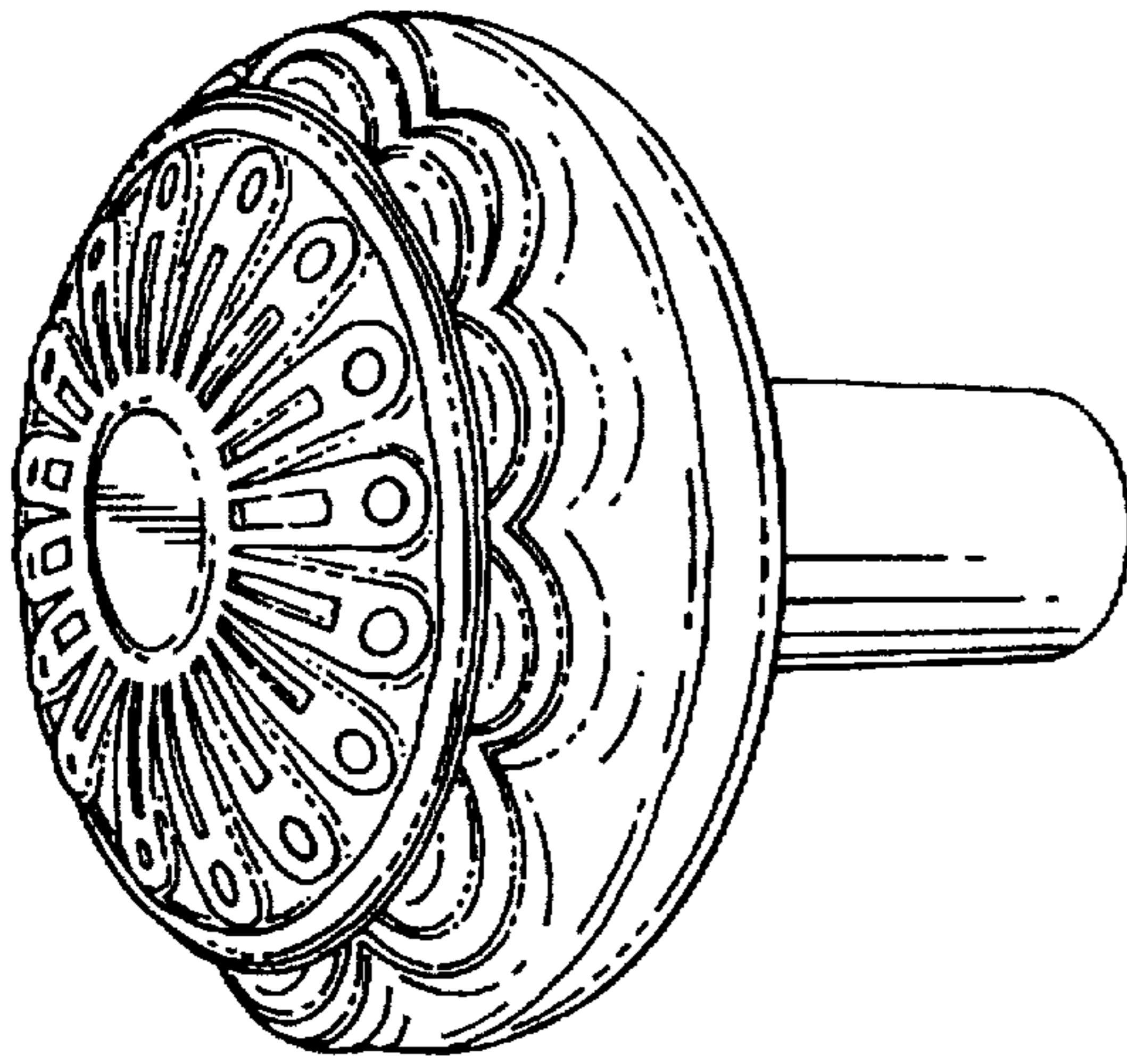


FIG. 1




FIG. 2

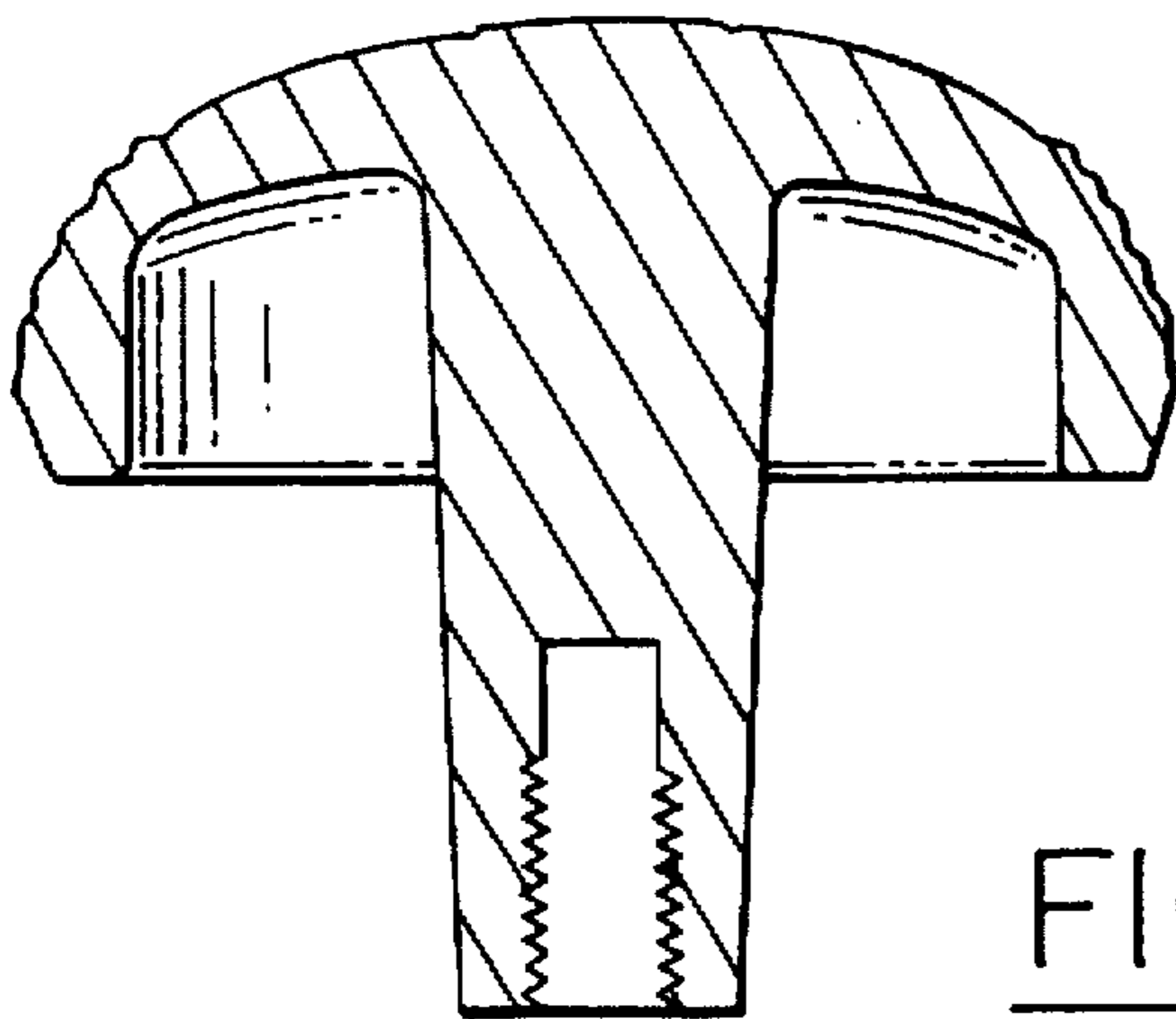


FIG. 3