



US00D395361S

United States Patent [19]

Zionts et al.

[11] Patent Number: **Des. 395,361**

[45] Date of Patent: ****Jun. 23, 1998**

[54] **WHEELED UPRIGHT LUGGAGE CASE**

[75] Inventors: **Andrew Zionts**, Providence; **Mark Salander**, Barrington; **Charles E. Waddell, Jr.**, Bristol; **Coryndon M. Luxmoore**, Providence, all of R.I.; **Glenn Schmierer**, Boulder, Colo.

[73] Assignee: **Samsonite Corporation**, Denver, Colo.

[**] Term: **14 Years**

[21] Appl. No.: **51,356**

[22] Filed: **Mar. 7, 1996**

[51] LOC (6) Cl. **03-01**

[52] U.S. Cl. **D3/279**

[58] Field of Search D3/273, 274, 276, D3/279, 283, 285, 289; 190/18 A, 103, 110, 111, 113, 115

[56] **References Cited**

U.S. PATENT DOCUMENTS

- D. 354,396 1/1995 Lowenstein D3/279
- D. 357,808 5/1995 Aumasson D3/276
- D. 358,031 5/1995 Aumasson D3/276

- D. 364,504 11/1995 Bieber et al. D3/276
- D. 374,773 10/1996 Domotor D3/276
- D. 374,987 10/1996 Hughes D3/279
- 5,253,739 10/1993 King 190/18 A
- 5,307,908 5/1994 Shyr et al. 190/18 A
- 5,351,793 10/1994 Gibbs 1980/18 A

Primary Examiner—Philip S. Hyder
Attorney, Agent, or Firm—Gregory W. O'Connor; Rod D. Baker


[57] **CLAIM**

The ornamental design for a wheeled upright luggage case, as shown and described.

DESCRIPTION

FIG. 1 is a perspective view taken from the left side of the case embodying my new design;
FIG. 2 is a front view of the case shown in FIG. 1;
FIG. 3 is a back view thereof;
FIG. 4 is a left side view thereof;
FIG. 5 is a right side view thereof, showing the side opposite that shown in FIG. 4;
FIG. 6 is a top plan view thereof; and,
FIG. 7 is a bottom view thereof.

1 Claim, 3 Drawing Sheets






Fig. 1




Fig. 2

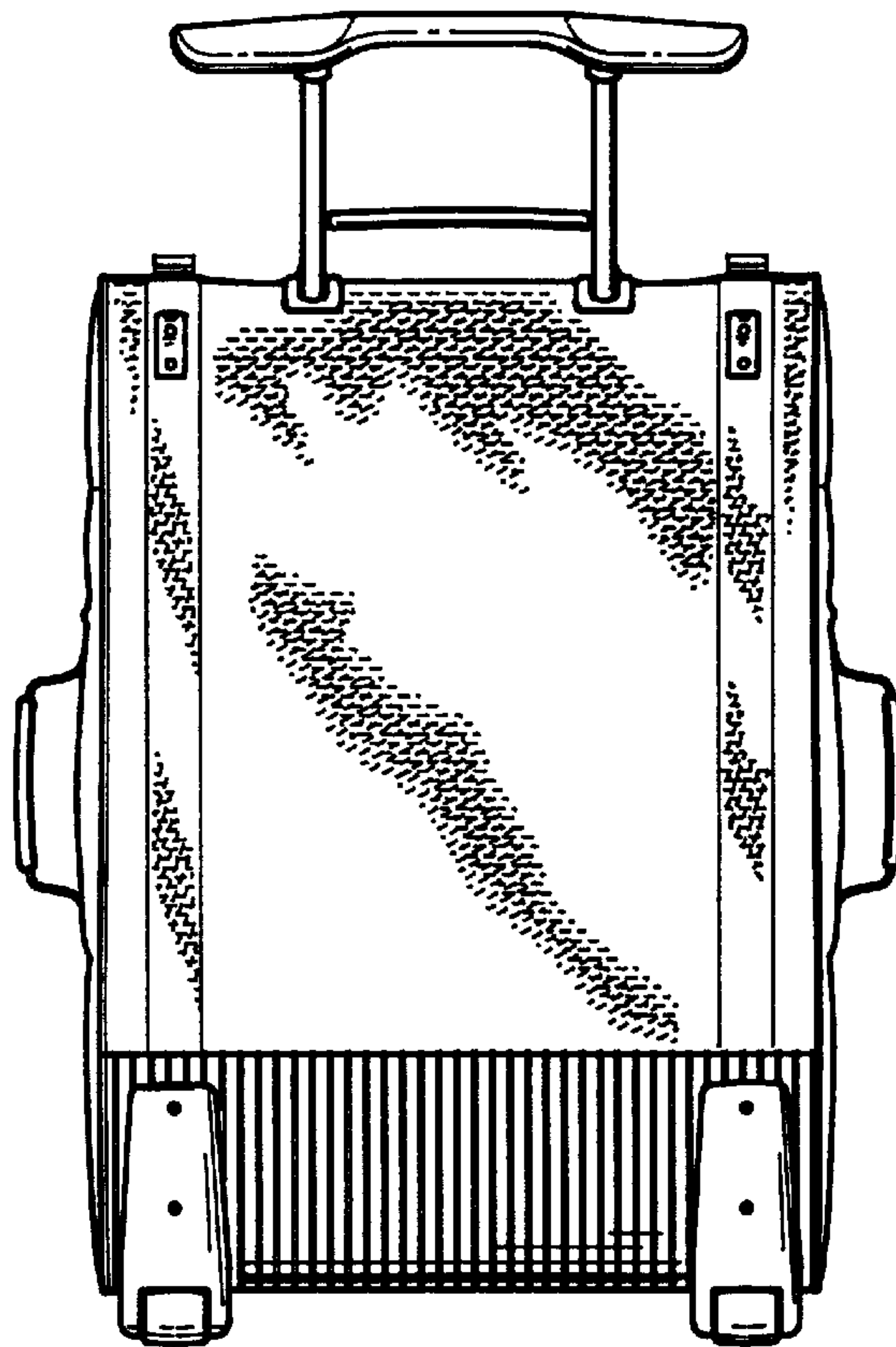


Fig.3

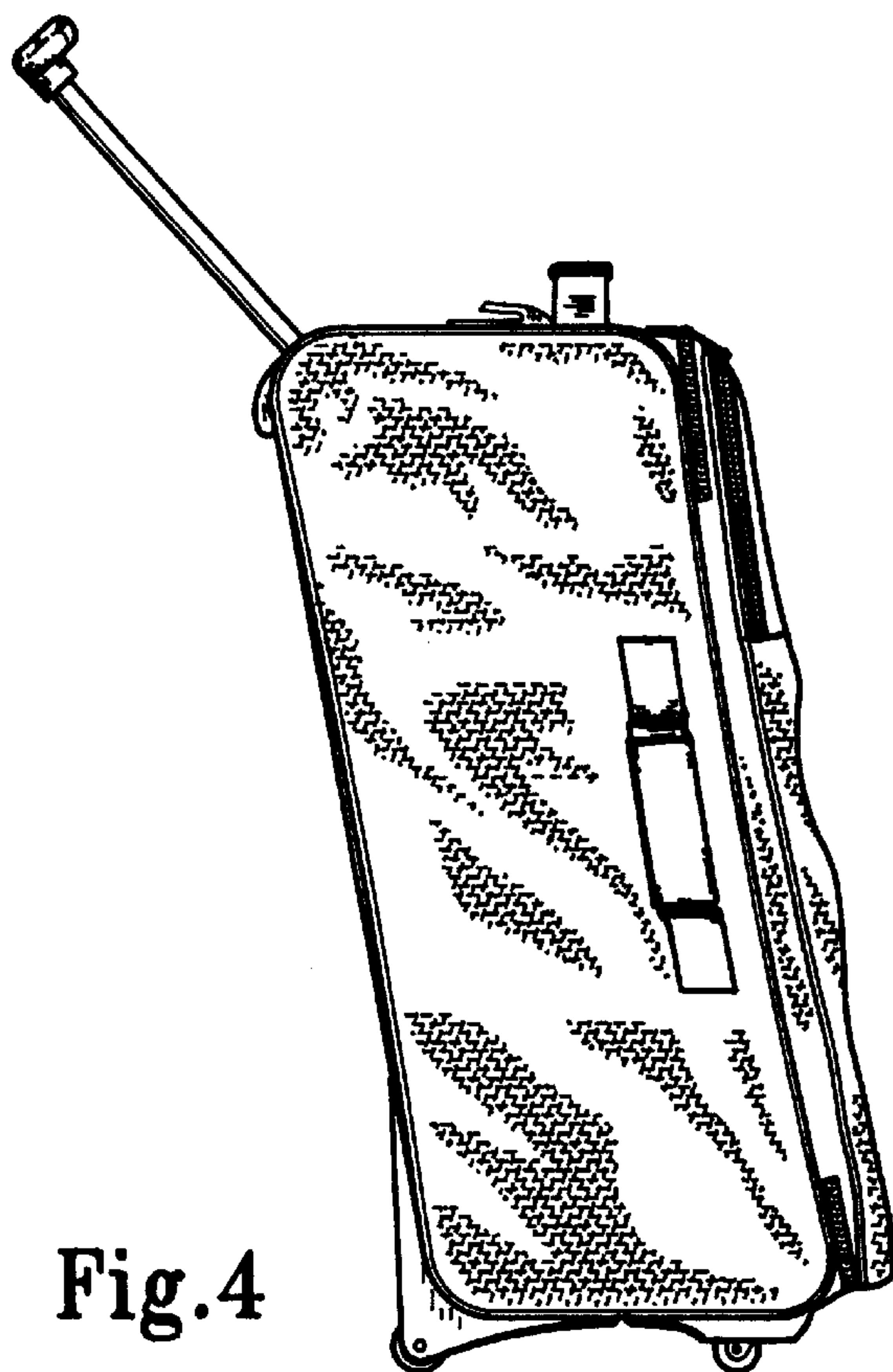


Fig.4

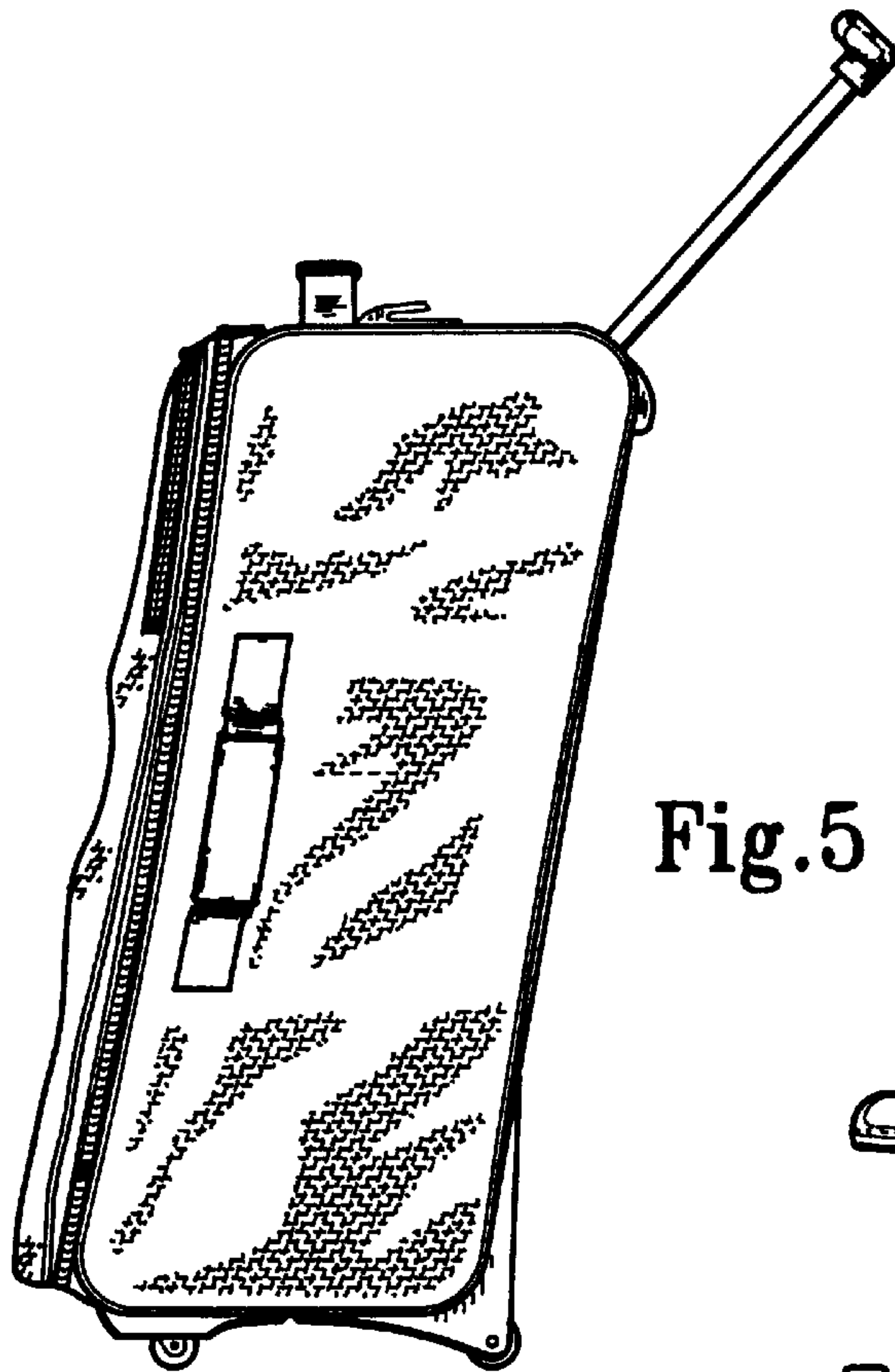


Fig. 5

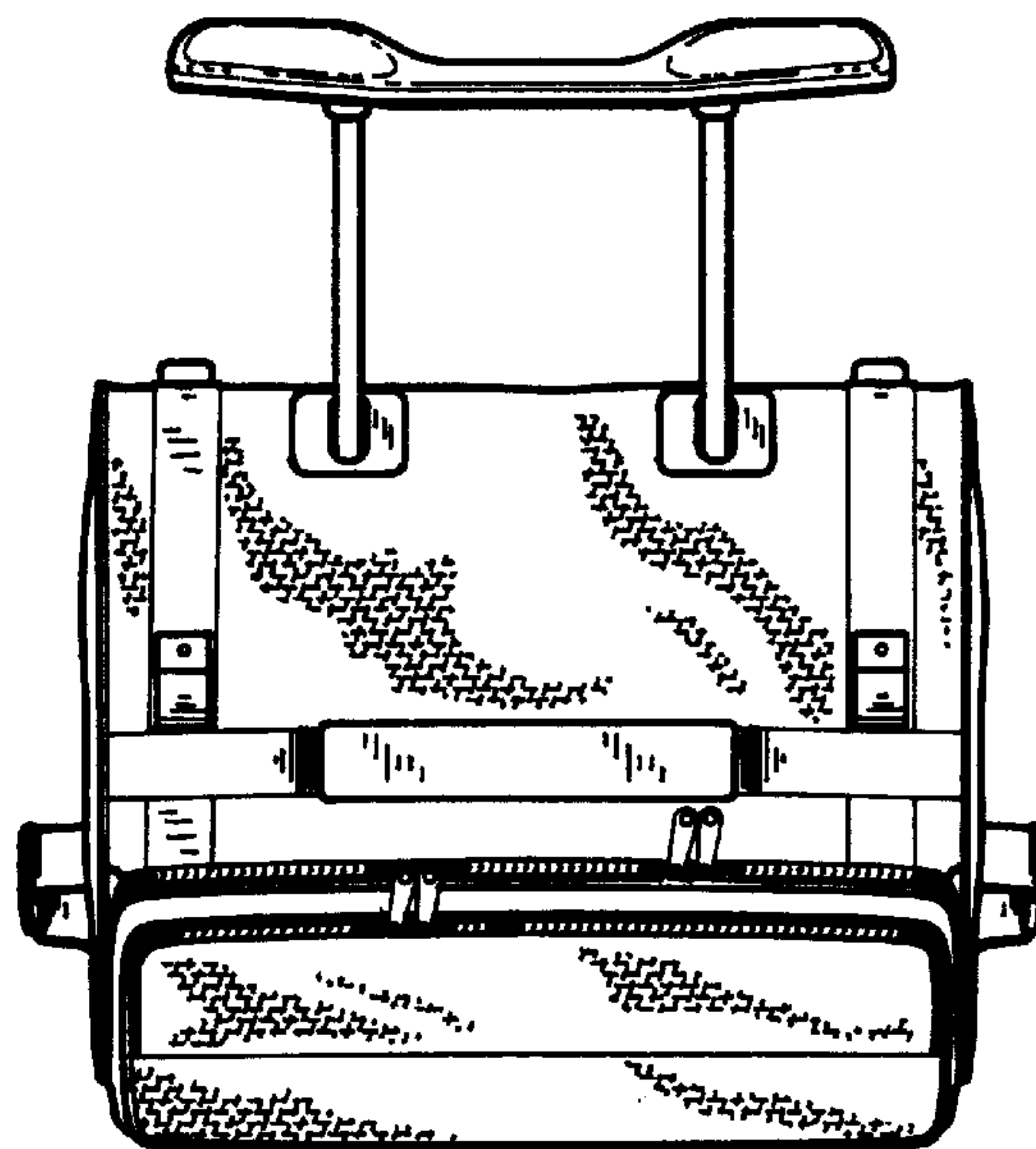


Fig. 6




Fig. 7