



US00D388758S

United States Patent [19]
Johnson

[11] **Patent Number:** **Des. 388,758**
[45] **Date of Patent:** ****Jan. 6, 1998**

[54] **BICYCLE WHEEL**

[76] **Inventor:** **Gregory Johnson, 15399 Wisconsin, Detroit, Mich. 48238**

[**] **Term:** **14 Years**

[21] **Appl. No.:** **61,323**

[22] **Filed:** **Oct. 22, 1996**

[51] **LOC (6) Cl.** **12-16**

[52] **U.S. Cl.** **D12/206**

[58] **Field of Search** **D12/204-213;**
301/6.9, 64.1, 65, 37.1

[56] **References Cited**

U.S. PATENT DOCUMENTS

D. 56,136	8/1920	Gilbert	D12/206 X
D. 157,822	6/1950	Wolfe	D12/205
D. 256,686	9/1980	Zielinski	D12/205
D. 256,687	9/1980	Zielinski	D12/205
D. 256,688	9/1980	Zielinski	D12/205
D. 293,233	12/1987	Berg	D12/204

Primary Examiner—Jeffrey Asch
Assistant Examiner—Stacia Sinuik
Attorney, Agent, or Firm—Brooks & Kushman P.C.

[57] **CLAIM**

The ornamental design for a bicycle wheel, as shown and described.

DESCRIPTION

FIG. 1 is a side perspective view of a bicycle wheel showing the new design;

FIG. 2 is a side view of a bicycle wheel showing the new design;

FIG. 3 is a rear view thereof;

FIG. 4 is a front view thereof; and,

FIG. 5 is a top view thereof.

The broken line showing of the tire and of the bolt in the central hub area is for illustrative purposes only and forms no part of the claimed design.

1 Claim, 1 Drawing Sheet

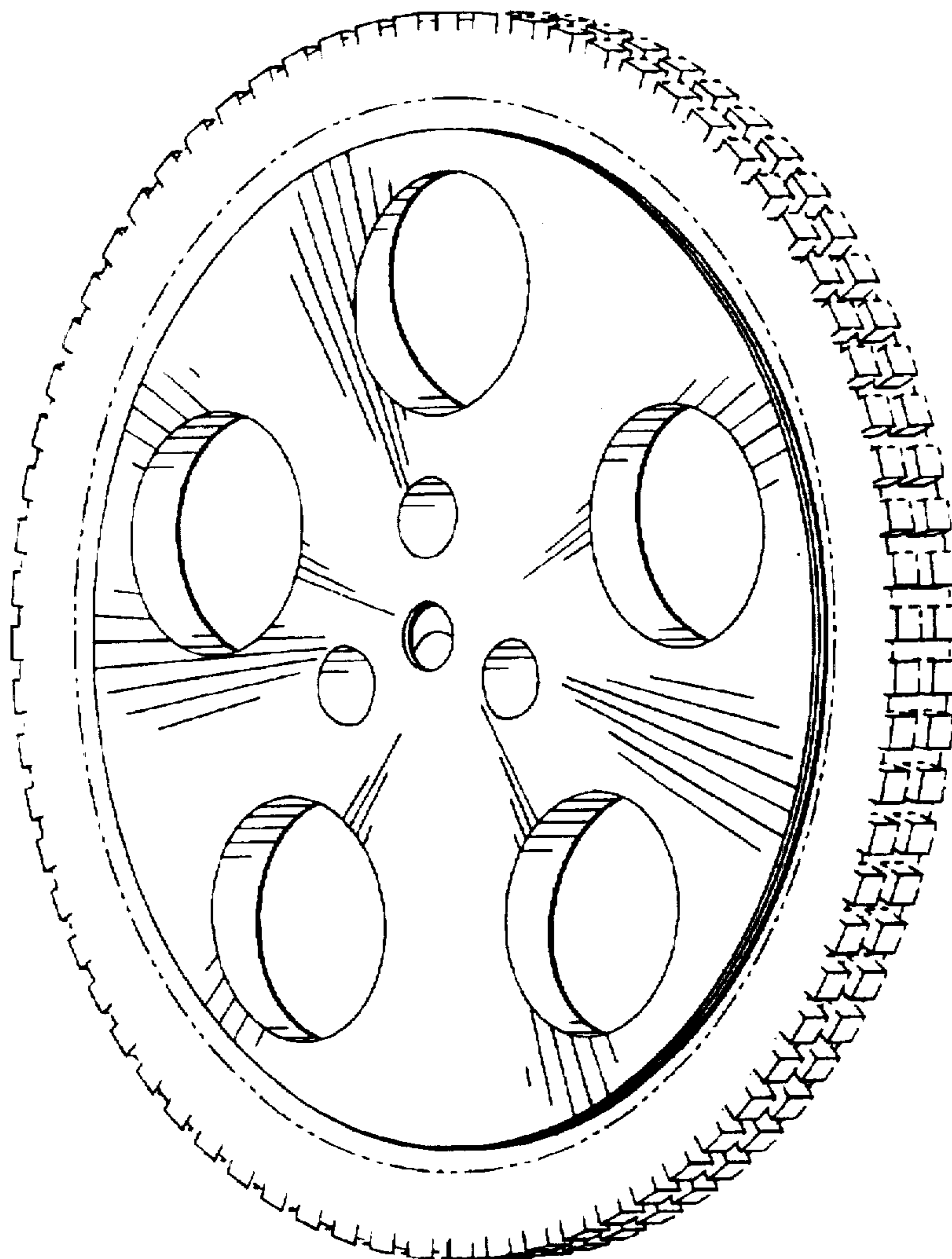


Fig. 1

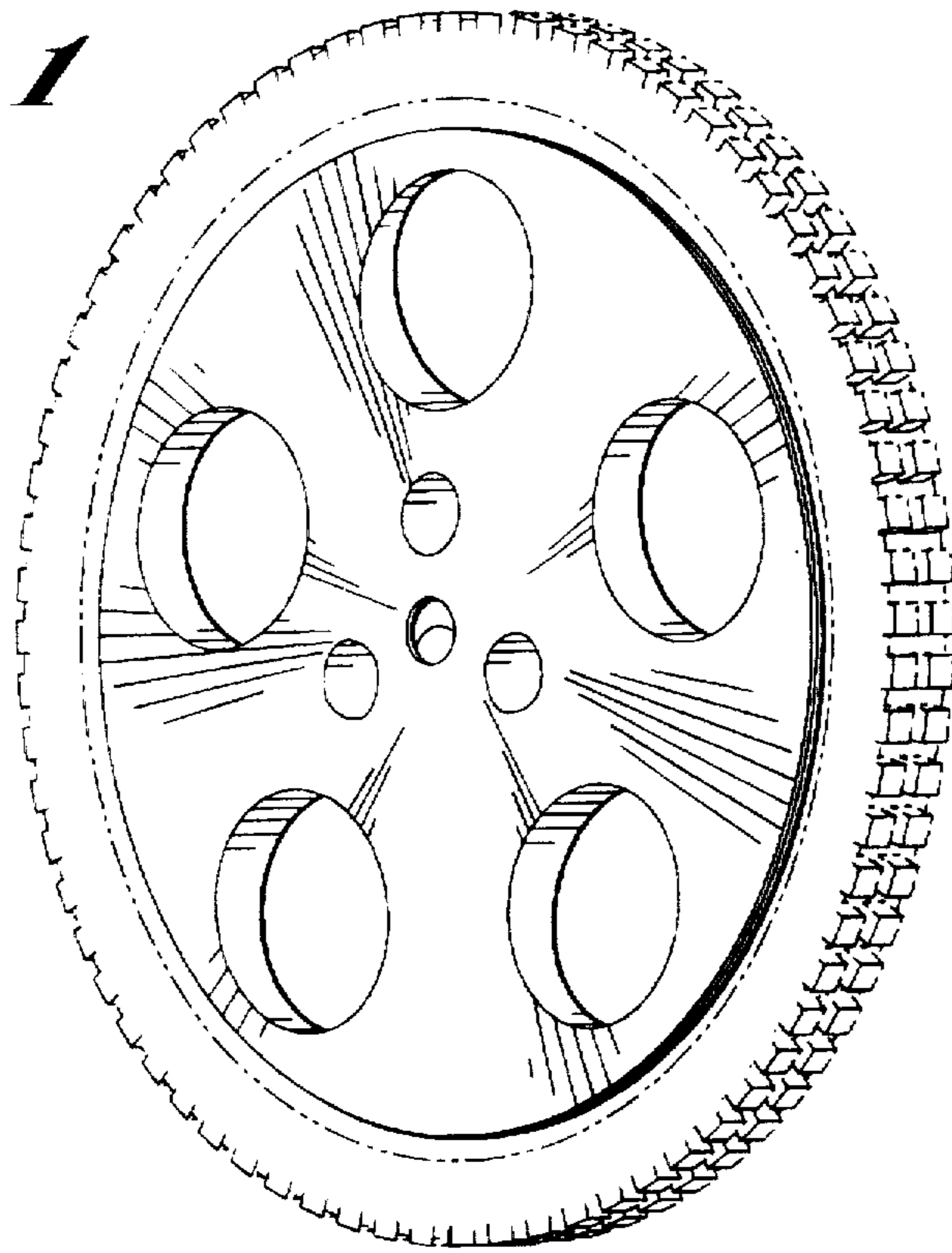


Fig. 3

Fig. 2

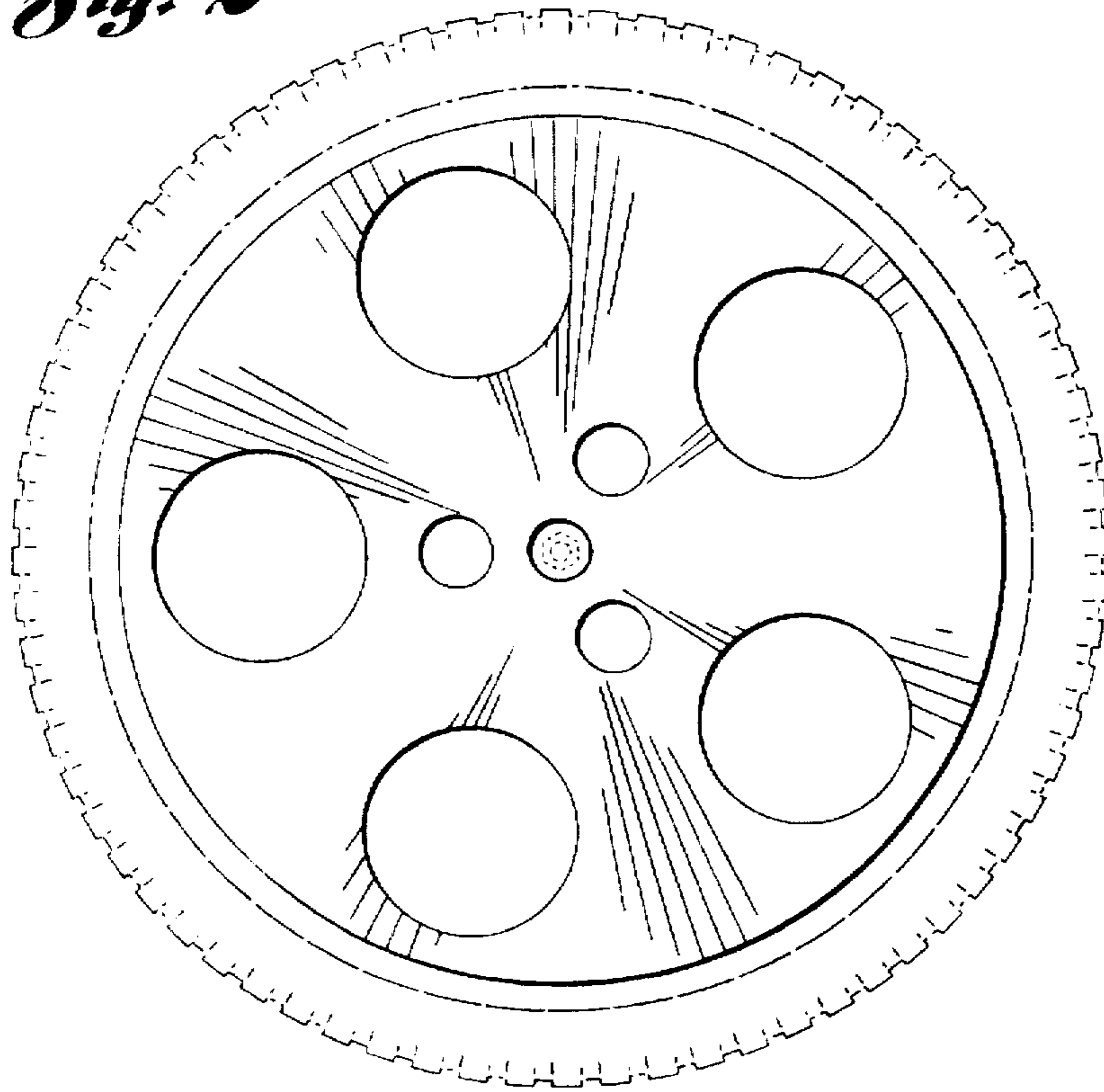


Fig. 4



Fig. 5