

US00D384320S

United States Patent [19]
Bhambra

[11] **Patent Number:** **Des. 384,320**
[45] **Date of Patent:** ****Sep. 30, 1997**

[54] **FRONT FACE OF A VEHICLE WHEEL**

[75] **Inventor:** **Randjit Bhambra, Stuttgart, Germany**

[73] **Assignee:** **Dr. Ing. h.c.F Porsche AG, Weissach, Germany**

[**] **Term:** **14 Years**

[21] **Appl. No.:** **43,727**

[22] **Filed:** **Sep. 11, 1995**

[30] **Foreign Application Priority Data**

Mar. 11, 1995 [DE] Germany 95 02 093.4

[51] **LOC (6) Cl.** **12-16**

[52] **U.S. Cl.** **D12/209**

[58] **Field of Search** **D12/209, 211;**
301/64.1, 65, 37.1

[56] **References Cited**

U.S. PATENT DOCUMENTS

D. 249,787 10/1978 Tanaka D12/205

D. 255,233 6/1980 Watanabe D12/209
D. 267,564 1/1983 Wright D12/211
D. 361,547 8/1995 Weld D12/211
D. 361,976 9/1995 Echazabal et al. D12/211

Primary Examiner—James Gandy
Assistant Examiner—Stacia Sinuik
Attorney, Agent, or Firm—Evenson, McKeown, Edwards & Lenahan, P.L.L.C.

[57] **CLAIM**

The ornamental design for a front face of a vehicle wheel, as shown and described.

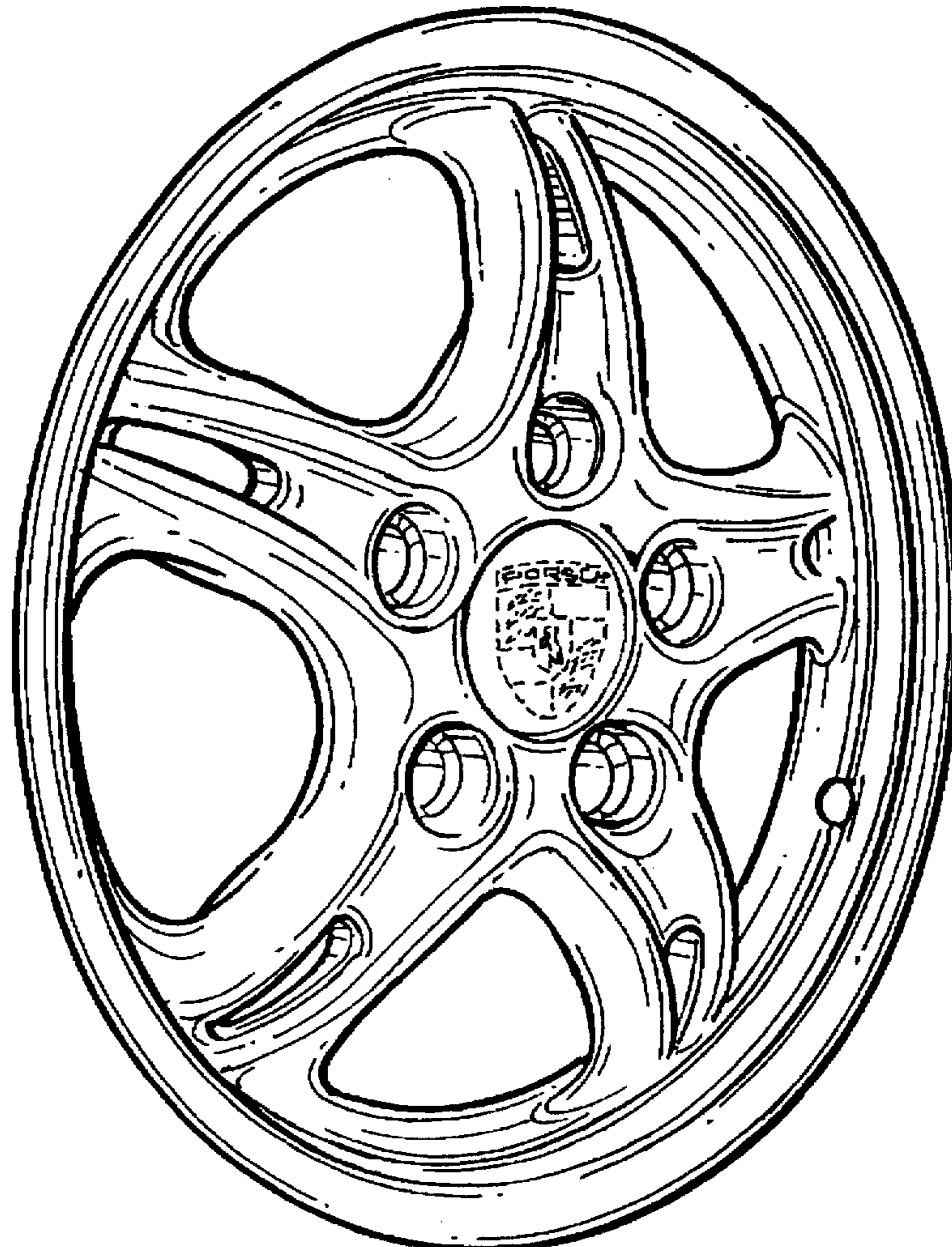
DESCRIPTION

FIG. 1 is a front view of a front face of a vehicle wheel according to my novel design; and,

FIG. 2 is a front perspective view of a front face of a vehicle wheel according to my novel design.

The broken lines are for illustrative purposes only and form no part of the claimed design.

1 Claim, 2 Drawing Sheets



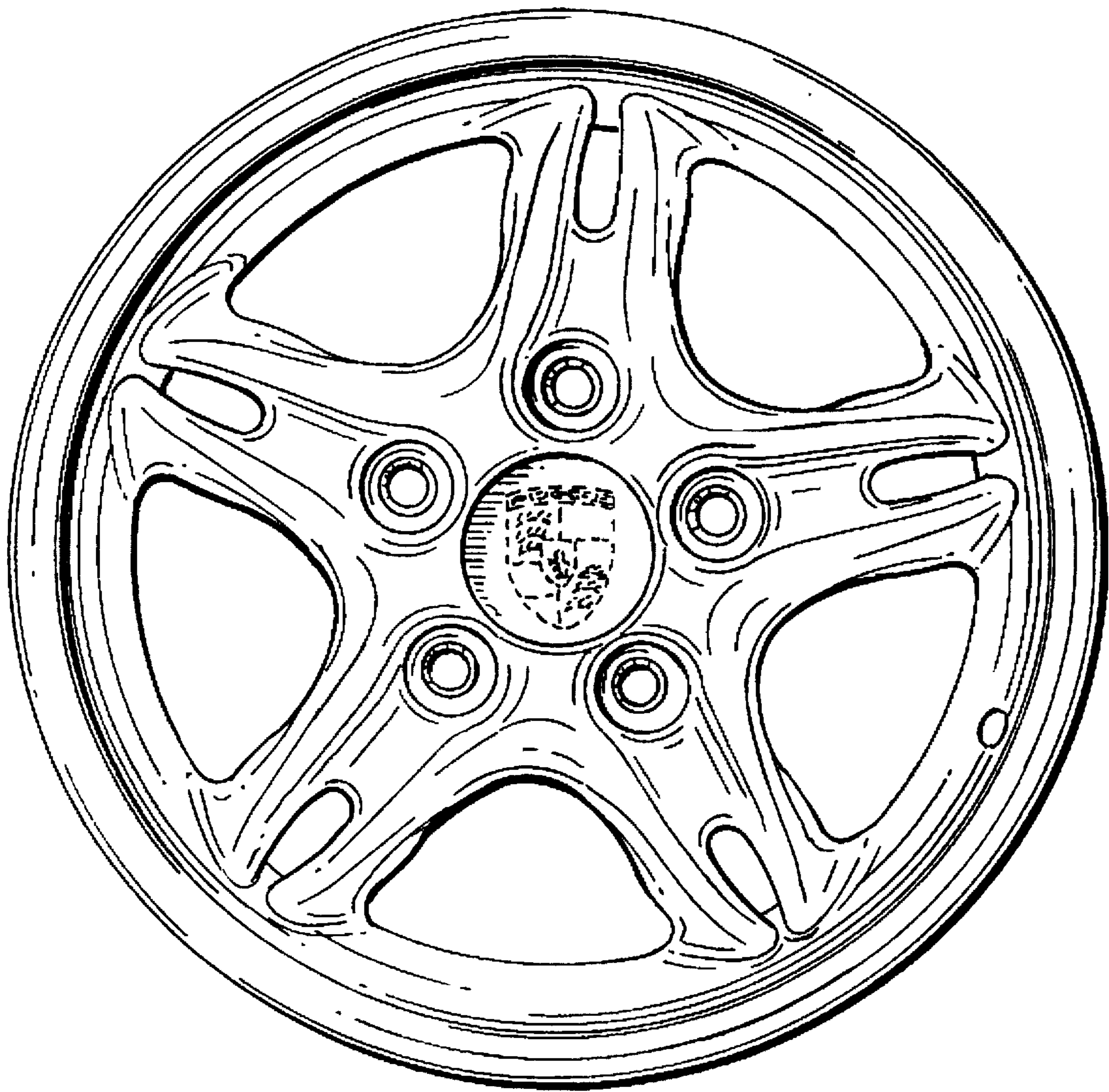


FIG. 1

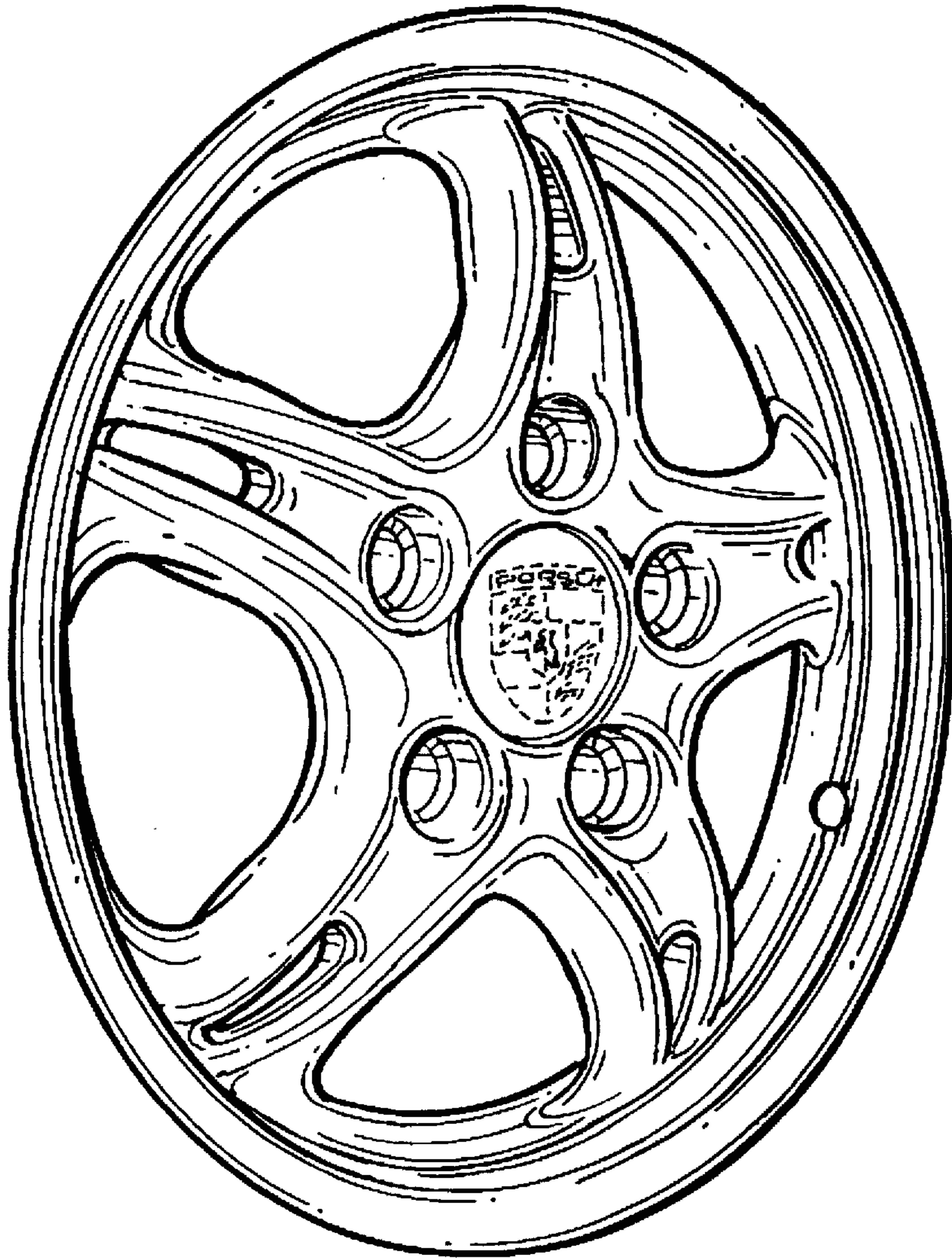


FIG. 2