



US00D382966S

**United States Patent** [19]  
**Haber et al.**

[11] **Patent Number:** **Des. 382,966**  
[45] **Date of Patent:** **\*\*Aug. 26, 1997**

[54] **SELF-ADHERING, ANTI-COMPRESSIVE  
WOUND COVERING SHIELD**

3,260,261 7/1966 Gallovich ..... 128/889  
4,212,296 7/1980 Schaar ..... 128/888 X  
4,754,750 7/1988 Imonti ..... D24/189 X

[76] Inventors: **Terry M. Haber**, 25011 Castlewood, El  
Toro, Calif. 92630; **Jenny Y. Jechart**,  
30762 Steeplechase Dr., San Juan  
Capistrano, Calif. 92675

**FOREIGN PATENT DOCUMENTS**

014555 8/1895 United Kingdom ..... 128/888

[\*\*] Term: **14 Years**

*Primary Examiner*—Lucy Lieberman  
*Attorney, Agent, or Firm*—Morland C. Fischer

[21] Appl. No.: **44,957**

[57] **CLAIM**

[22] Filed: **Oct. 3, 1995**

The ornamental design for a self-adhering, anti-compressive wound covering shield, as shown and described.

[51] **LOC (6) Cl.** ..... **24-04**

**DESCRIPTION**

[52] **U.S. Cl.** ..... **D24/189**

[58] **Field of Search** ..... D24/189; 602/41-59;  
128/888, 889, 890, 893, 894; 604/20, 304,  
307, 306

FIG. 1 is a top perspective view of a self-adhering, anti-compressive wound covering shield showing our new design;

FIG. 2 is a top plan view thereof;

FIG. 3 is a bottom plan view thereof;

FIG. 4 is a front elevational view thereof;

FIG. 5 is a rear elevational view thereof; and,

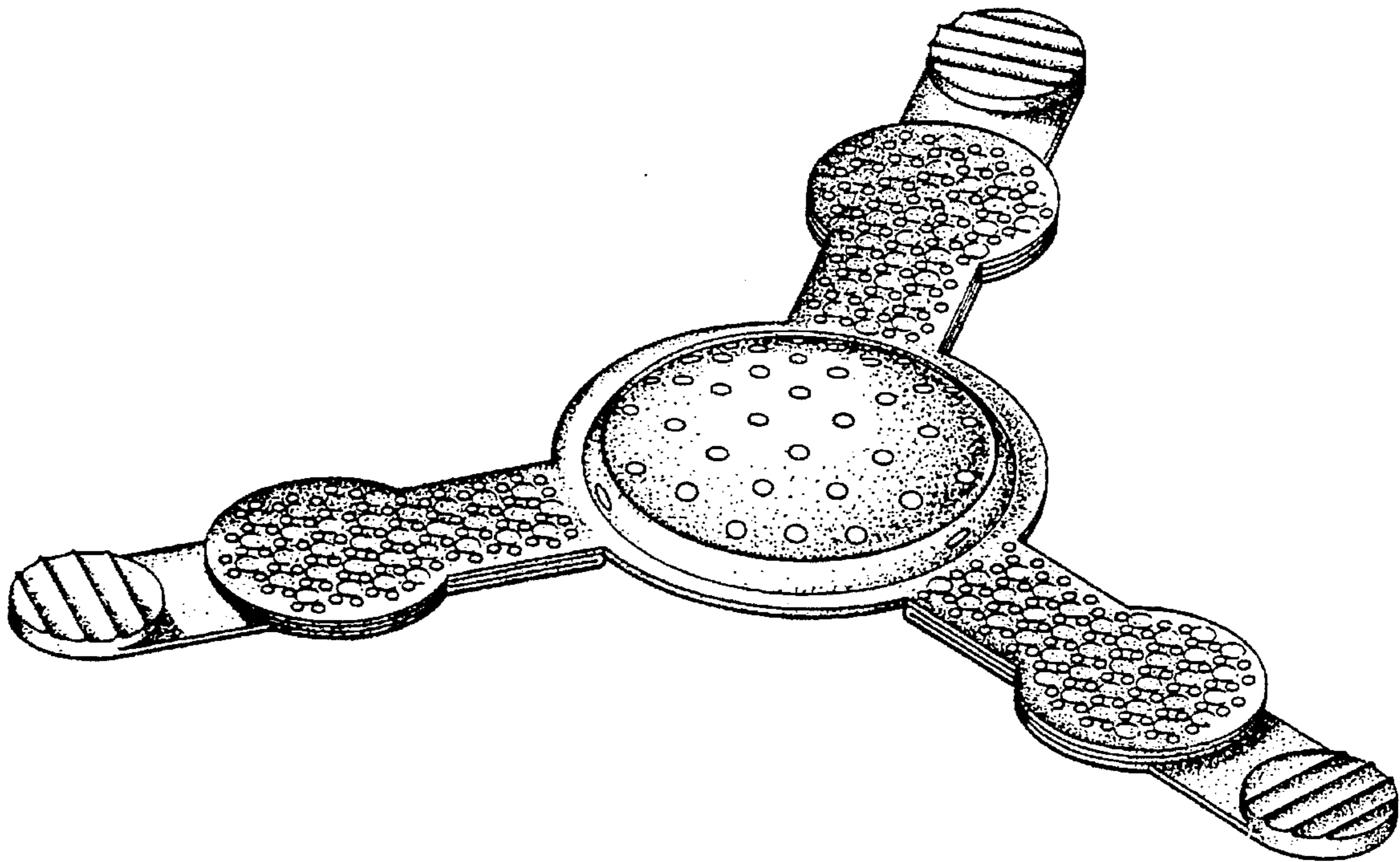
FIG. 6 is a side elevational view thereof, this view being a mirror image of the opposite side elevational view.

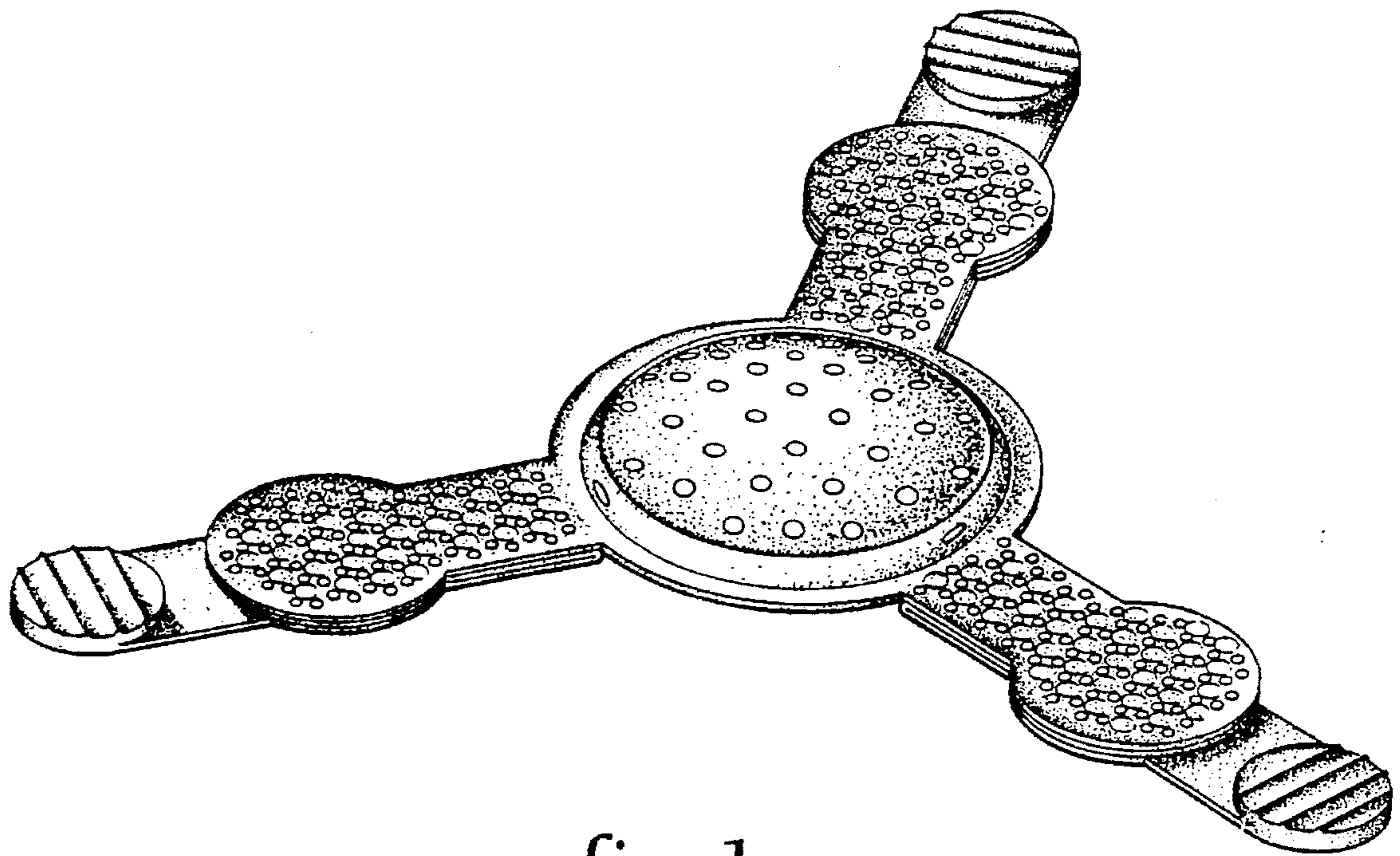
[56] **References Cited**

**U.S. PATENT DOCUMENTS**


775,897 11/1904 Degen ..... 128/894  
2,057,722 10/1936 Koppe ..... 128/894  
2,443,140 6/1948 Larsen ..... 128/888  
3,234,941 2/1966 Tucker ..... 604/307 X

**1 Claim, 3 Drawing Sheets**

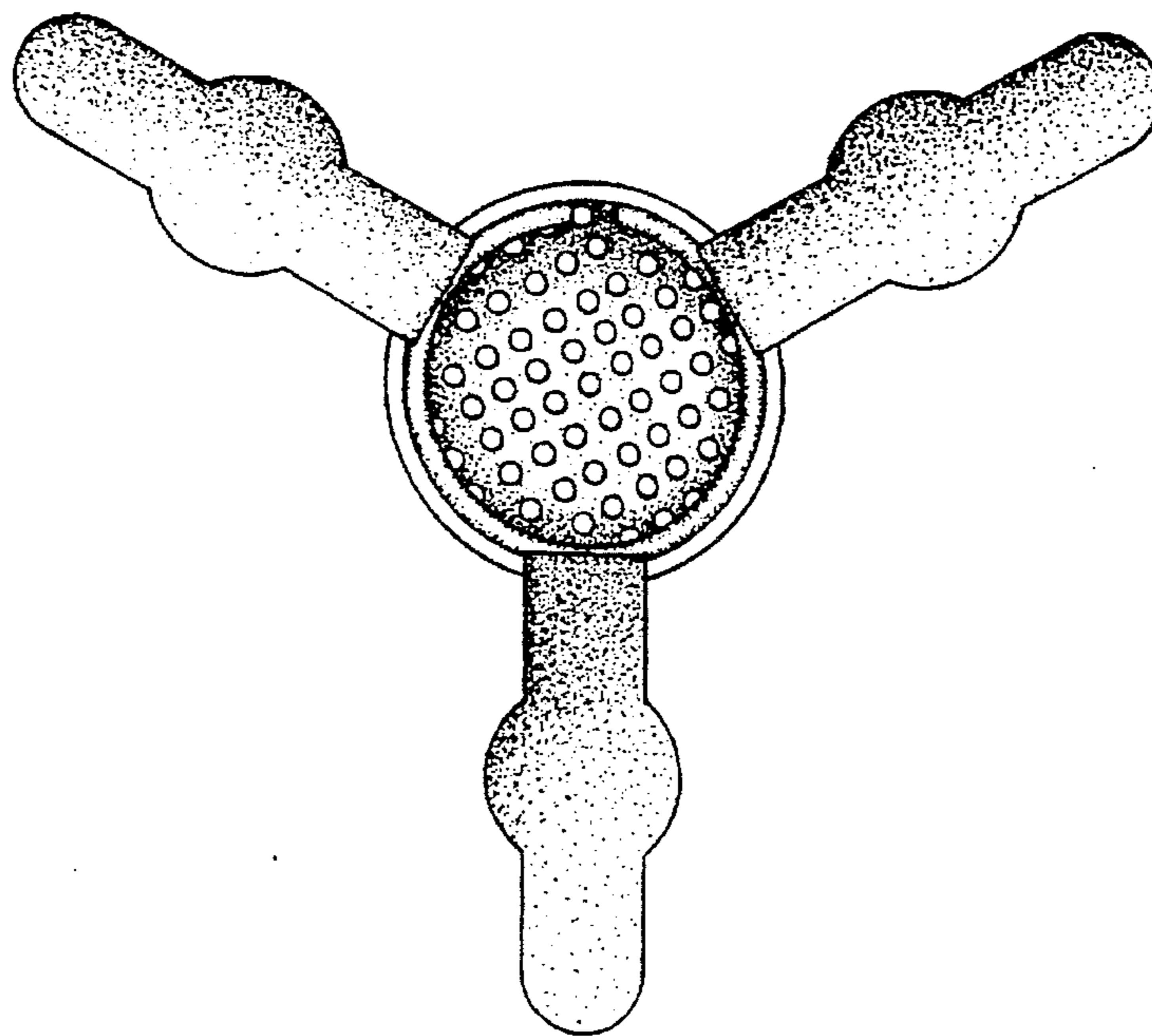




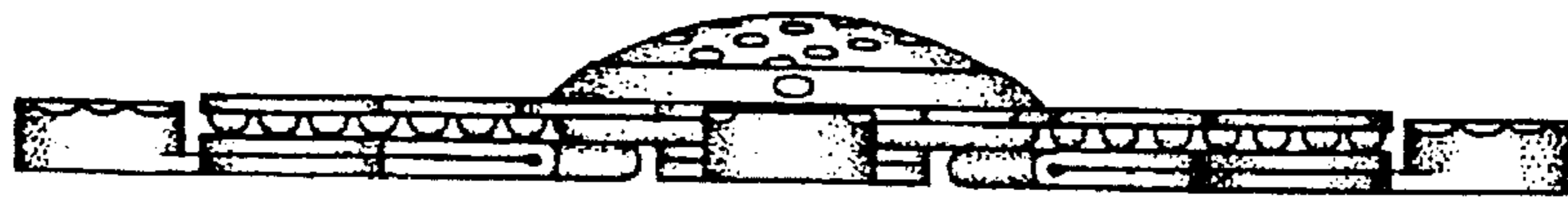
*fig. 1*



*fig. 2*




*fig. 3*



*fig. 5*



*fig. 6*



*fig. 4*