



US00D380141S

United States Patent [19]
McMichael

[11] **Patent Number: Des. 380,141**
[45] **Date of Patent: **Jun. 24, 1997**

[54] **CURTAIN HANGER**

[75] **Inventor: Dannie L. McMichael, West Kingston, R.I.**

[73] **Assignee: Kenney Manufacturing Company, Warwick, R.I.**

[**] **Term: 14 Years**

[21] **Appl. No.: 36,236**

[22] **Filed: Mar. 16, 1995**

Related U.S. Application Data

[62] **Division of Ser. No. 11,395, Aug. 3, 1993, Pat. No. Des. 356,725.**

[51] **LOC (6) Cl. 08-05**

[52] **U.S. Cl. D8/368; D6/580**

[58] **Field of Search D6/575, 576, 577, D6/578, 579, 580; D8/325, 373, 367, 374, 396, 368, 369; 160/23.1, 24, 38, 52, 230, 235, 236, 330, 348, 349.1, 349.2**

[56] **References Cited**

U.S. PATENT DOCUMENTS

D. 121,488 7/1940 DeRooj D8/367

D. 208,426 8/1967 Lodermeier D8/367 X
D. 253,079 10/1979 Hill D8/373 X
1,730,979 10/1929 Liebchen 160/349.2 X
2,565,719 8/1951 Church D8/367
3,362,053 1/1968 Land D6/580 X

Primary Examiner—Louis S. Zarfes
Assistant Examiner—Monica A. Hannon
Attorney, Agent, or Firm—Fish & Neave; Edward Etkin

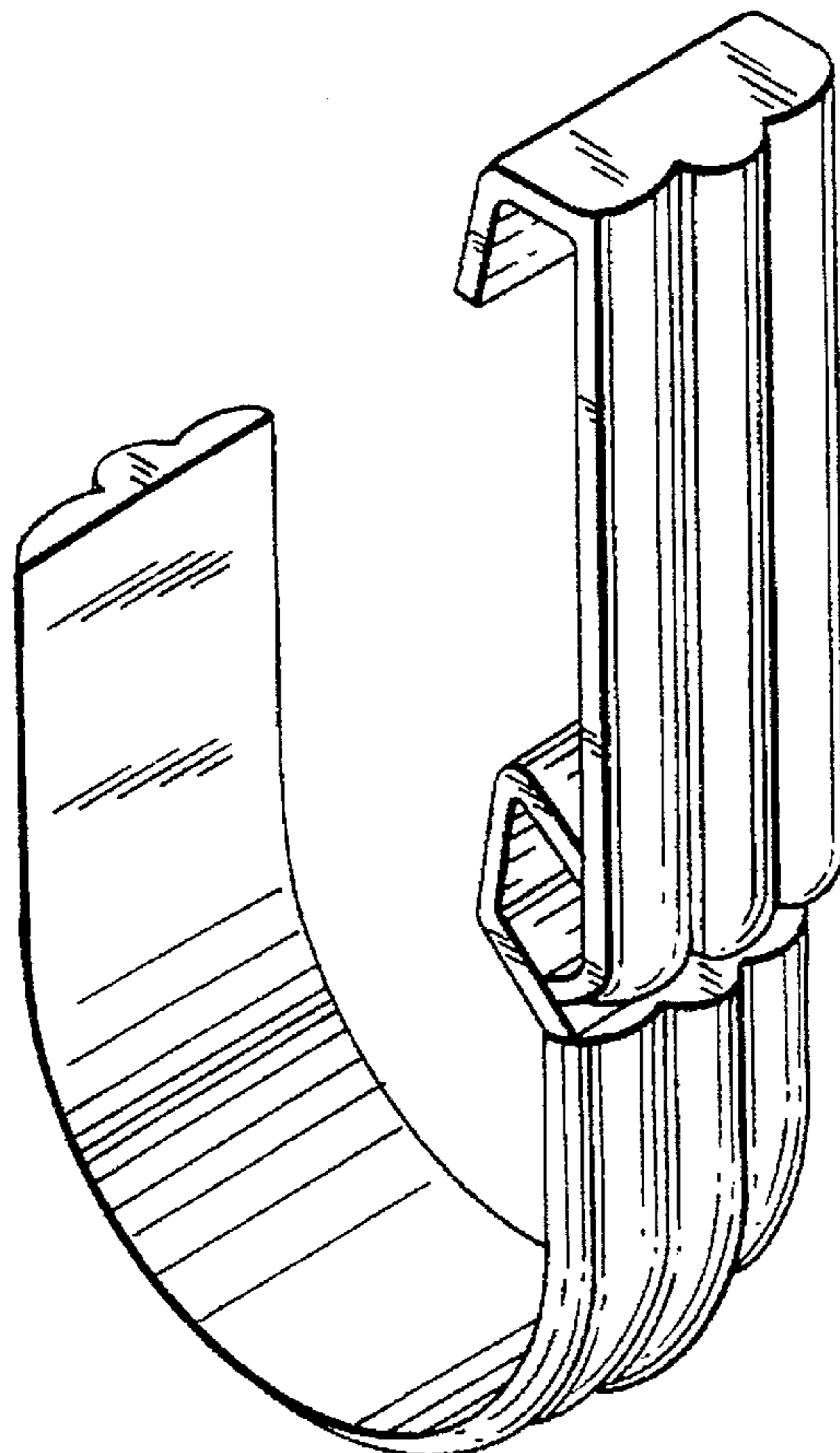
[57] **CLAIM**

The ornamental design for curtain hanger, as shown and described.

DESCRIPTION

FIG. 1 is a top, front, left-side perspective view of the curtain draping hardware showing my new design;
FIG. 2 is a top plan view thereof;
FIG. 3 is a right-side elevational view thereof;
FIG. 4 is a front elevational view thereof;
FIG. 5 is a rear elevational view thereof; and,
FIG. 6 is a bottom plan view thereof.

1 Claim, 3 Drawing Sheets



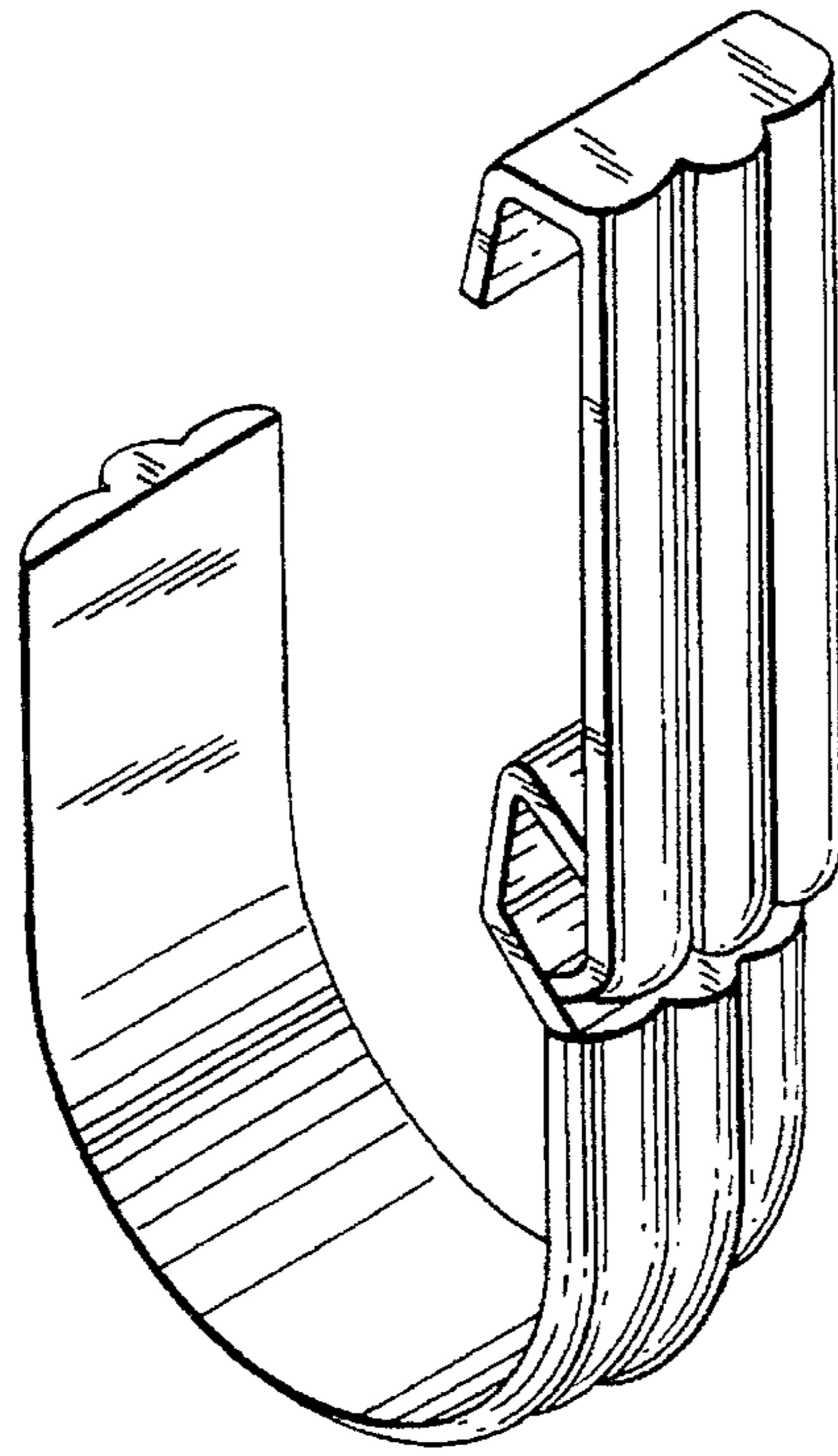


FIG. 1

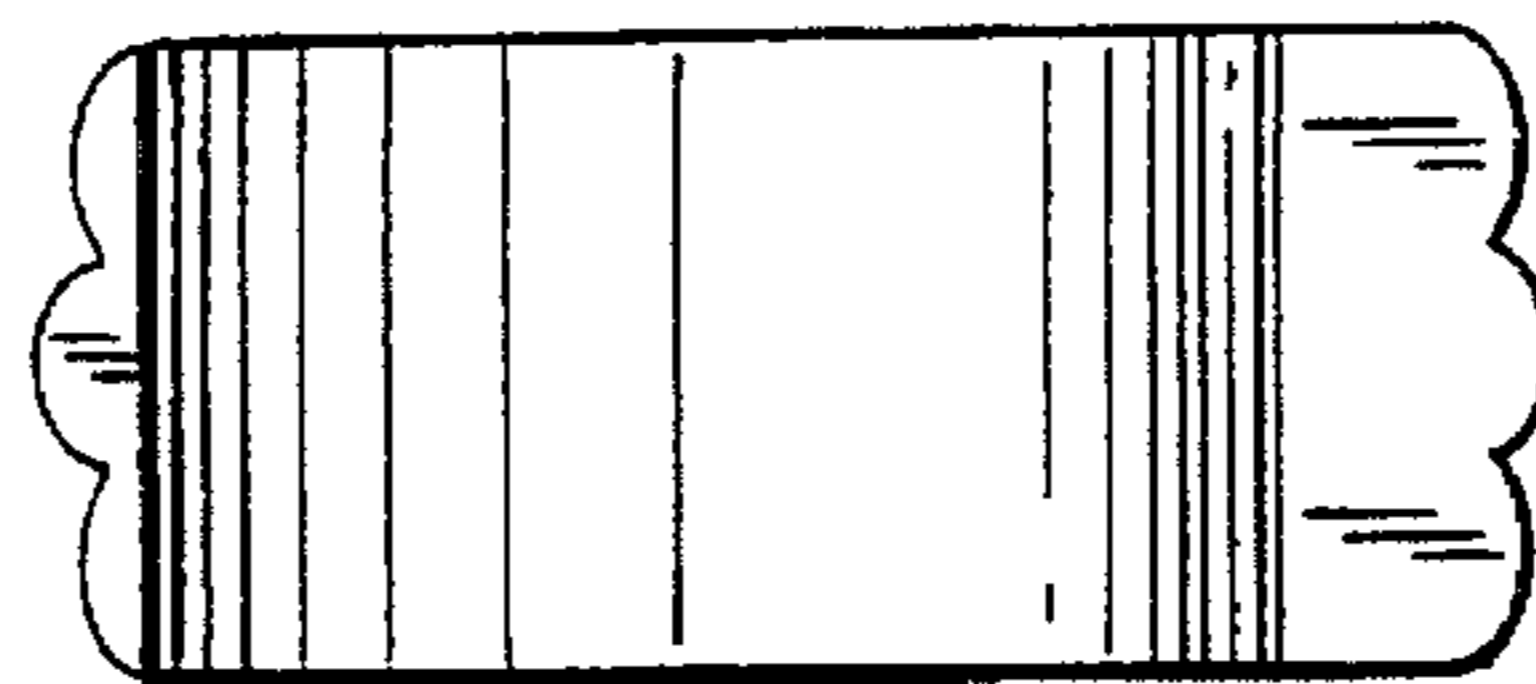


FIG. 2

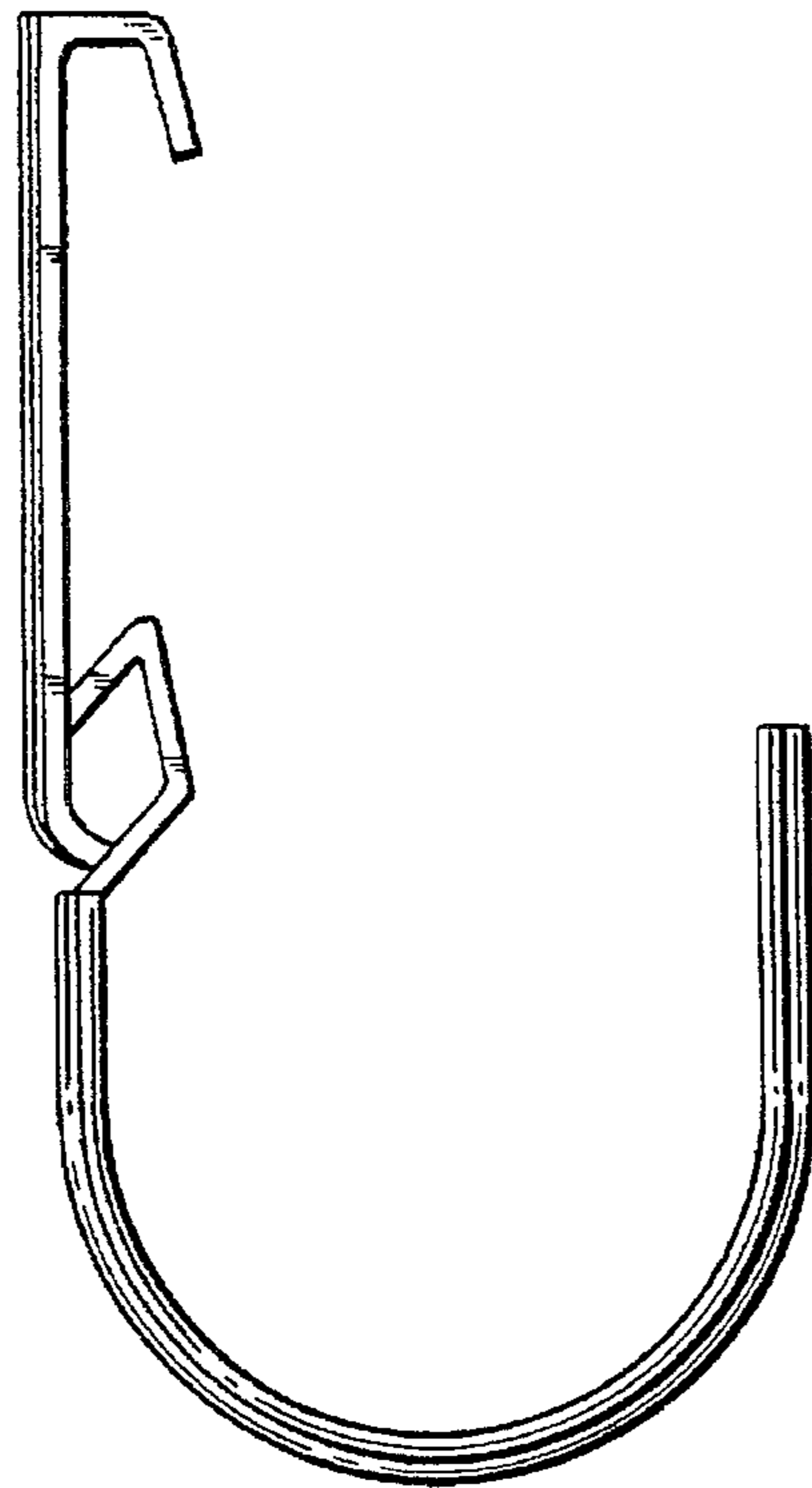


FIG. 3




FIG. 4




FIG. 5




FIG. 6