



US00D377614S

United States Patent [19]
Wunderman

[11] **Patent Number: Des. 377,614**

[45] **Date of Patent: **Jan. 28, 1997**

[54] **WATCH**

[75] **Inventor: Severin S. Wunderman, Irvine, Calif.**

[73] **Assignee: Severin Montres AG (Severin Montres SA) (Severin Montres Ltd.), Lengnau, Switzerland**

[**] **Term: 14 Years**

[21] **Appl. No.: 40,773**

[22] **Filed: Jun. 19, 1995**

[30] **Foreign Application Priority Data**

Feb. 20, 1995 [WO] WIPO DMA/002791

[52] **U.S. Cl. D10/32; D10/39**

[58] **Field of Search D10/1-40, 122-132; 368/280-282, 285, 223, 232, 228; D11/3, 5, 12, 19-25**

[56] **References Cited**

U.S. PATENT DOCUMENTS

D. 288,066 2/1987 Kanoui D10/32

D. 318,238 7/1991 Fong D10/32
D. 326,822 6/1992 Wuest D10/32
D. 327,021 6/1992 Burgener D10/38 X
D. 354,445 1/1995 Wunderman D10/32

Primary Examiner—Nelson C. Holtje
Attorney, Agent, or Firm—Sughrue, Mion, Zinn, Macpeak & Seas

[57] **CLAIM**

The ornamental design for a watch, as shown and described.

DESCRIPTION

FIG. 1 is a perspective view of a wristwatch showing my new design;

FIG. 2 is a top plan view thereof;

FIG. 3 is a bottom plan view thereof;

FIG. 4 is a side elevational view of one side thereof;

FIG. 5 is a side elevational view of an opposite side thereof;

FIG. 6 is an end elevational view of one end thereof; and,

FIG. 7 is an end elevational view of an opposite end thereof.

1 Claim, 2 Drawing Sheets






FIG. 2




FIG. 3



FIG. 1




FIG. 4




FIG. 5




FIG. 6

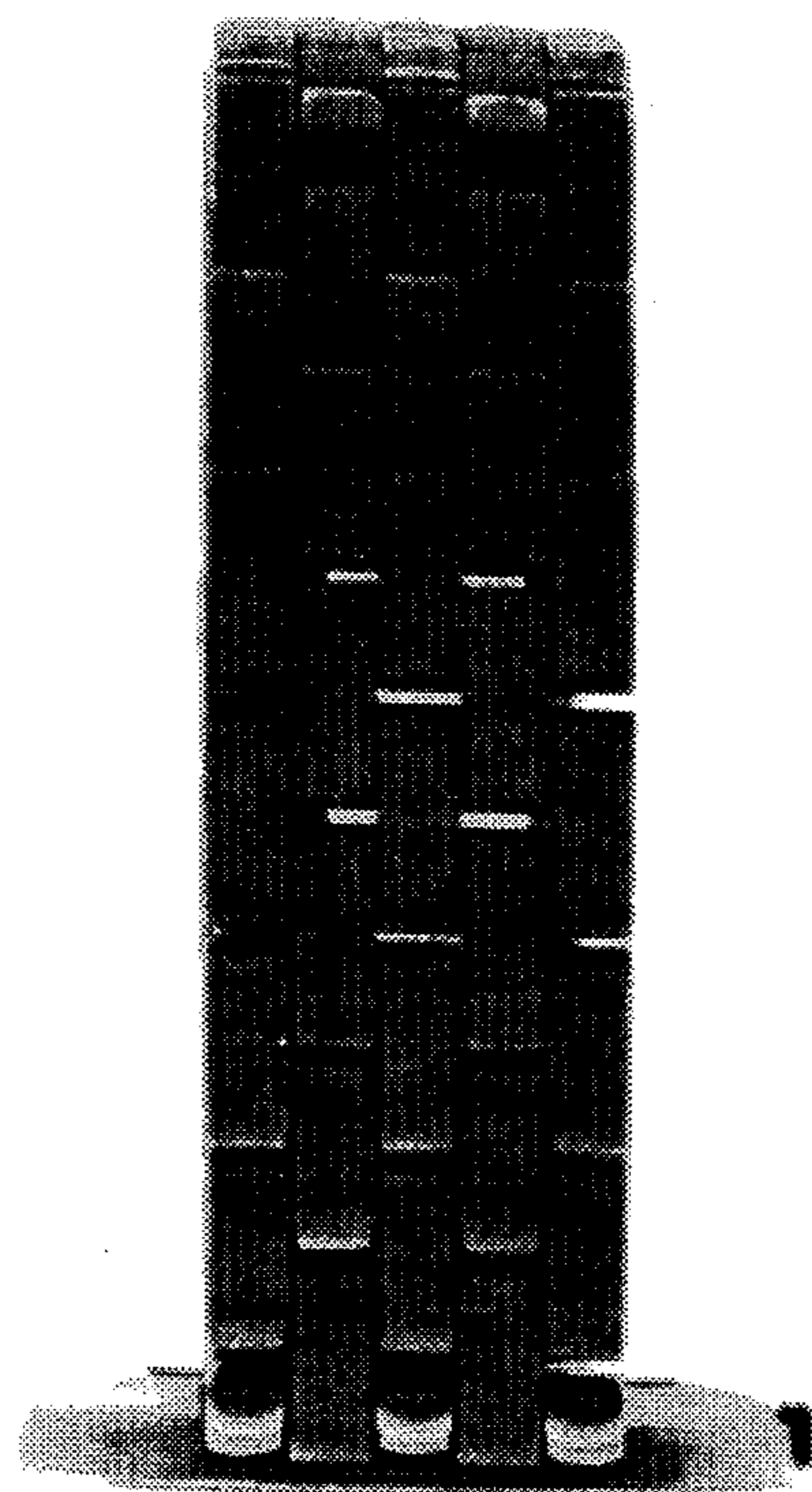


FIG. 7