



US00D377467S

United States Patent [19]

Weimer

[11] Patent Number: **Des. 377,467**

[45] Date of Patent: ****Jan. 21, 1997**

[54] **BODY LIFTING STRAP**

5,211,186 5/1993 Shoemaker et al. 128/870

[76] Inventor: **Jerry J. Weimer**, P.O. Box 1505,
Livingston, Mont. 59047-1505

Primary Examiner—Kay H. Chin
Attorney, Agent, or Firm—Richard C. Conover

[**] Term: **14 Years**

[57] **CLAIM**

[21] Appl. No.: **34,464**

The ornamental design for a body lifting strap, as shown and described.

[22] Filed: **Feb. 6, 1995**

DESCRIPTION

[52] U.S. Cl. **D12/133; D24/190**

[58] Field of Search D12/128, 133;
5/628; 128/869, 870; 182/3; D30/153; D29/100;
24/16 R; 297/482; D24/190

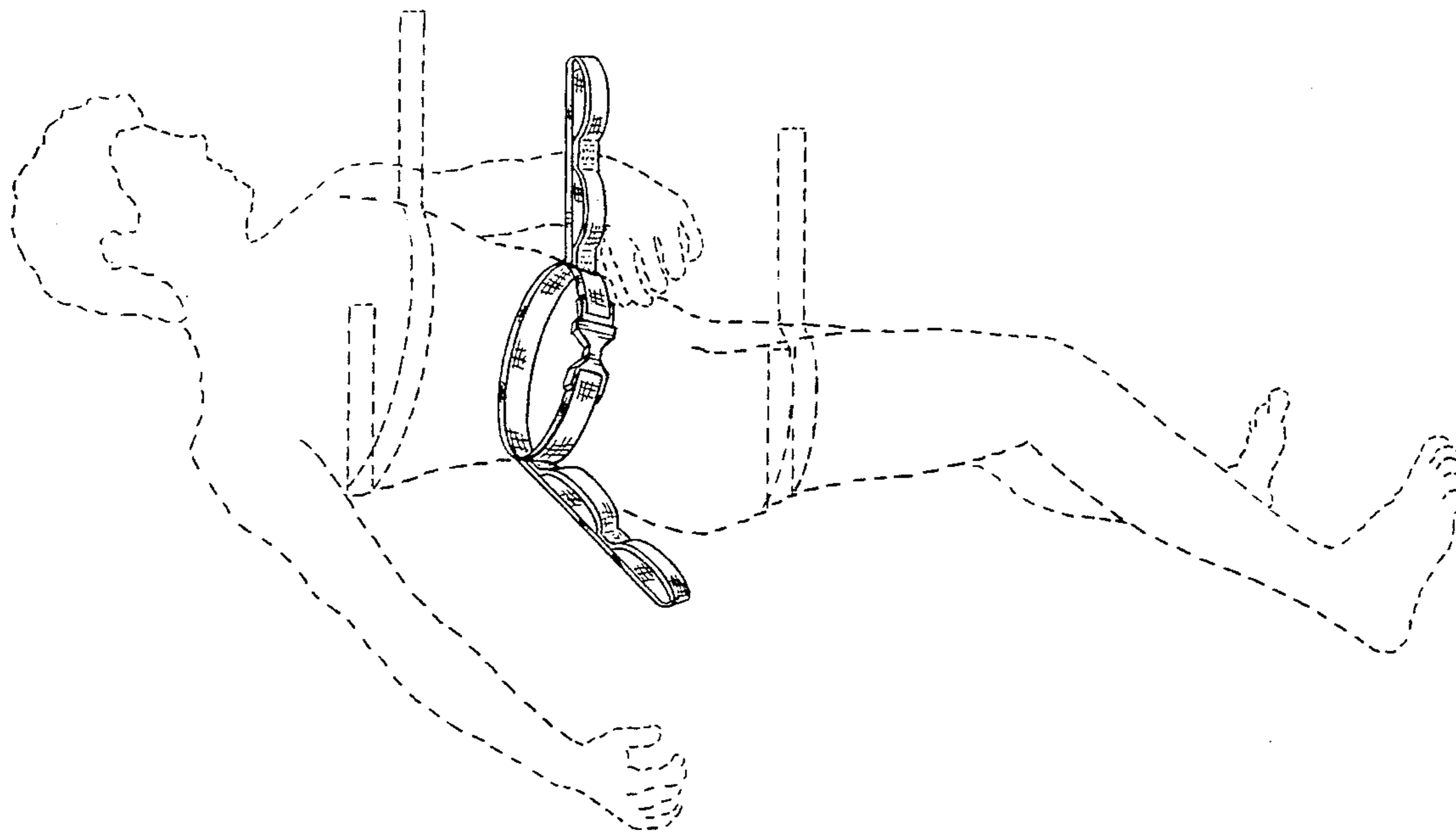
FIG. 1 is a perspective view of a body lifting strap on a body shown in phantom in accordance with the present design; FIG. 2 is a top plan view of the body lifting strap shown in FIG. 1 with an upper belt skewed for clarity; FIG. 3 is an elevational view of the body lifting strap shown in FIG. 2; and, FIG. 4 is a bottom view of the body lifting strap shown in FIG. 2.

[56] References Cited

U.S. PATENT DOCUMENTS

D. 324, 010	2/1992	Russell et al.	D12/133
5,031,639	7/1991	Wolfer	128/869
5,083,574	1/1992	Schlutow	128/870
5,190,055	3/1993	O'Connor	128/869

1 Claim, 2 Drawing Sheets



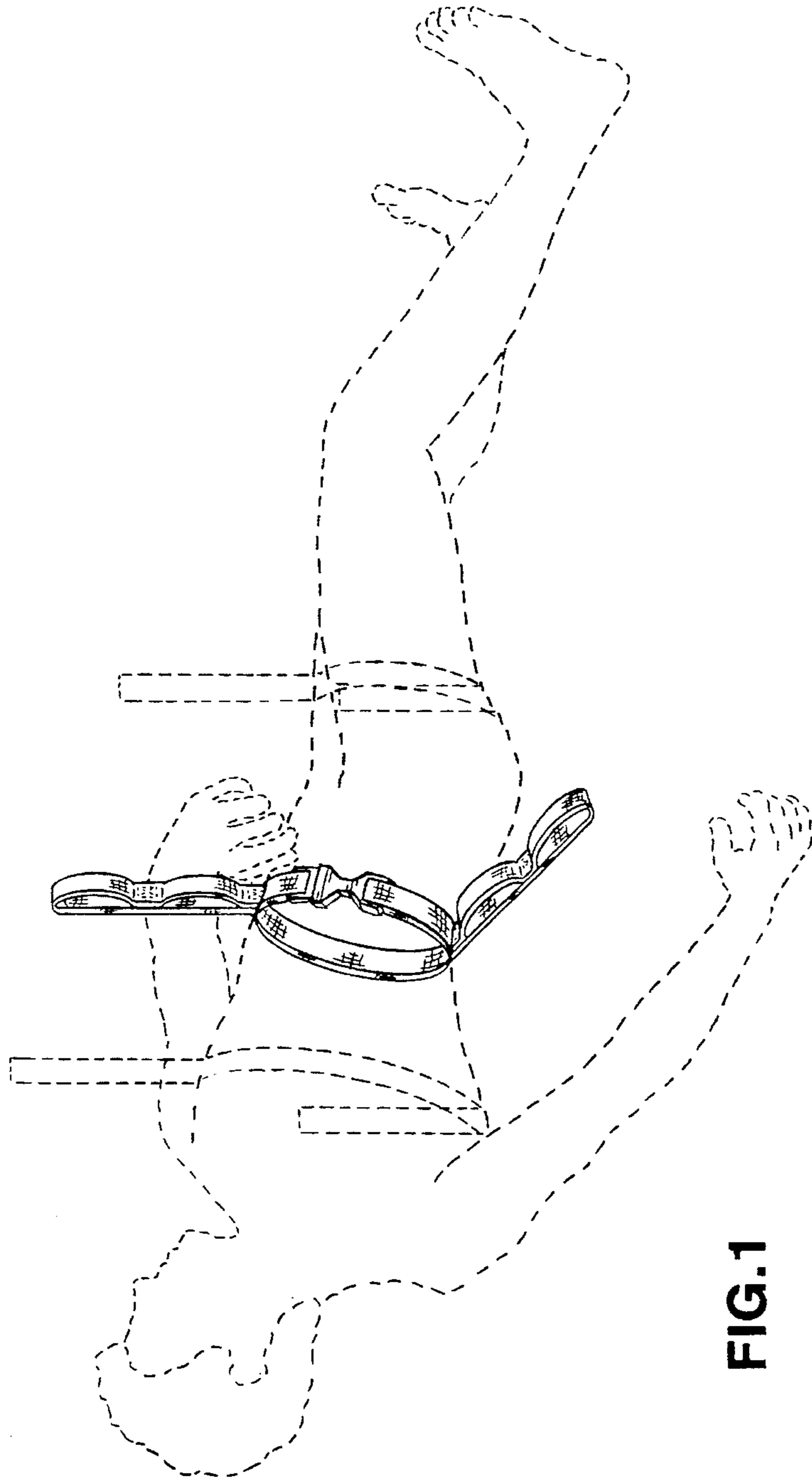


FIG. 1

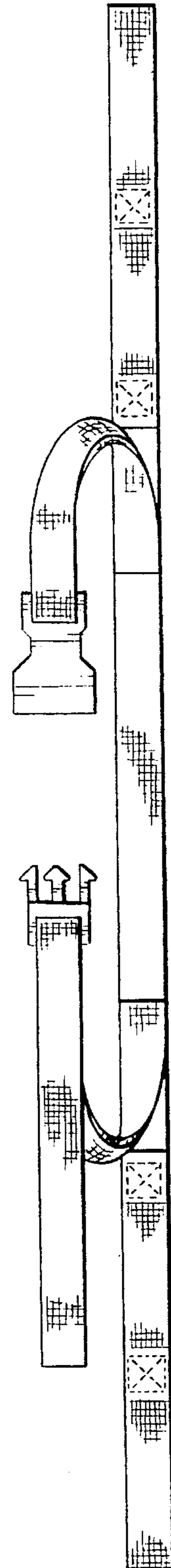


FIG. 2




FIG. 3

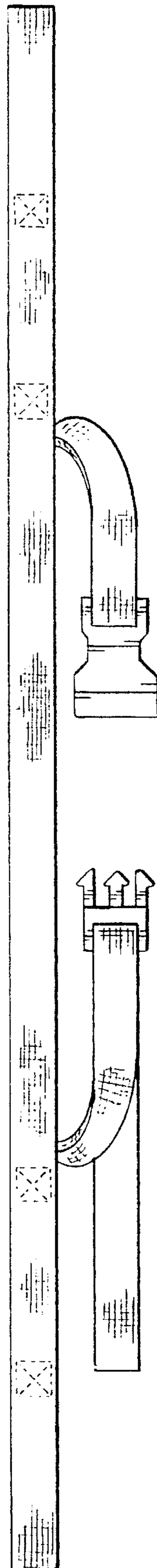


FIG. 4