



US00D376514S

# United States Patent [19]

Torkelson

[11] Patent Number: **Des. 376,514**

[45] Date of Patent: **\*\*Dec. 17, 1996**

[54] **FOUR FUNCTION EATING UTENSIL**

[76] Inventor: **Torkel E. Torkelson**, 1429 Don St.,  
P.O. Box 7667, Naples, Fla. 33941

[\*\*] Term: **14 Years**

[21] Appl. No.: **52,904**

[22] Filed: **Apr. 8, 1996**

[52] U.S. Cl. .... **D7/643**

[58] Field of Search ..... D7/642, 643, 644,  
D7/645, 649, 650, 653, 662, 663, 401.2;  
30/147-150, 322, 324, 346, 355

[56] **References Cited**

**U.S. PATENT DOCUMENTS**

147,119	2/1874	Francis	.....	D7/643 X
D. 192,970	6/1962	Loertz, Jr.	.....	D7/643
4,535,538	8/1985	Nelson	.....	30/147

*Primary Examiner*—James M. Gandy  
*Assistant Examiner*—Caron D. Veynar  
*Attorney, Agent, or Firm*—Merrill N. Johnson

[57] **CLAIM**

The ornamental design for a four function eating utensil, as shown.

**DESCRIPTION**

FIG. 1 is a perspective view of the four function eating utensil;

FIG. 2 is a top plan view of the four function eating utensil;

FIG. 3 is a bottom plan view of the four function eating utensil;

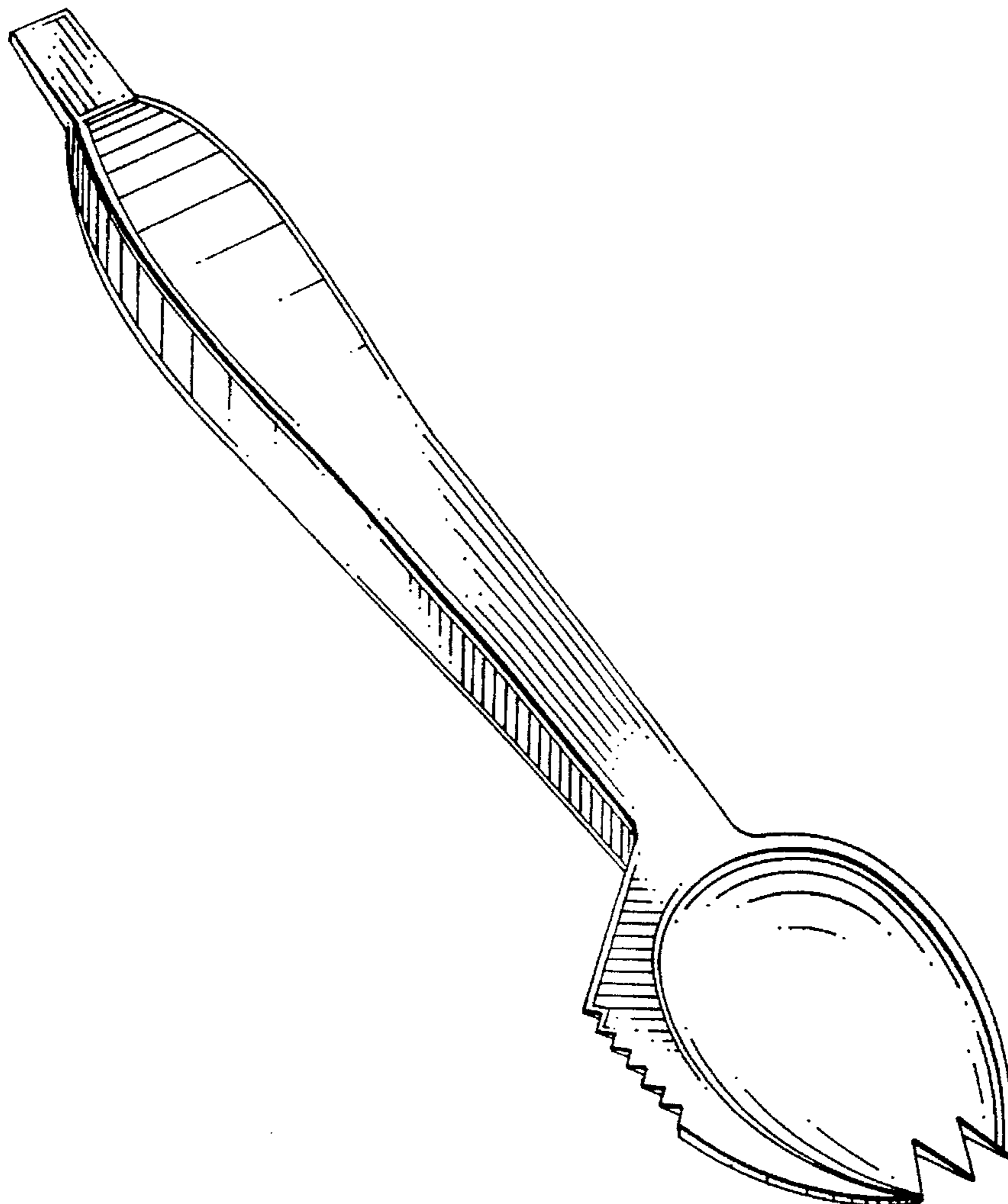
FIG. 4 is a left side elevational view of the four function eating utensil;

FIG. 5 is a right side elevational view of the four function eating utensil;

FIG. 6 is a front elevational view of the four function eating utensil; and,

FIG. 7 is a rear elevational view of the four function eating utensil.

**1 Claim, 1 Drawing Sheet**



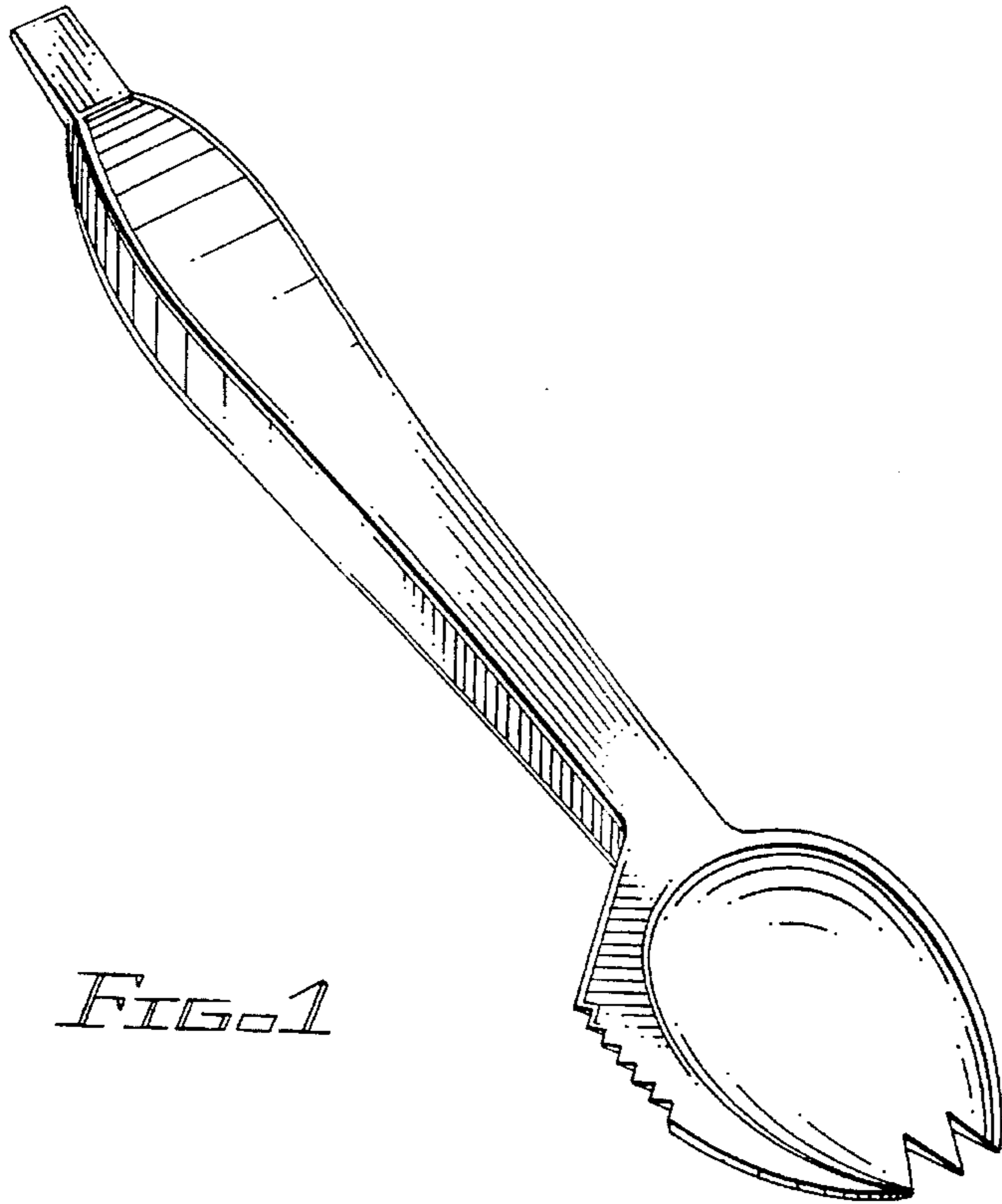


FIG. 1



FIG. 6



FIG. 7

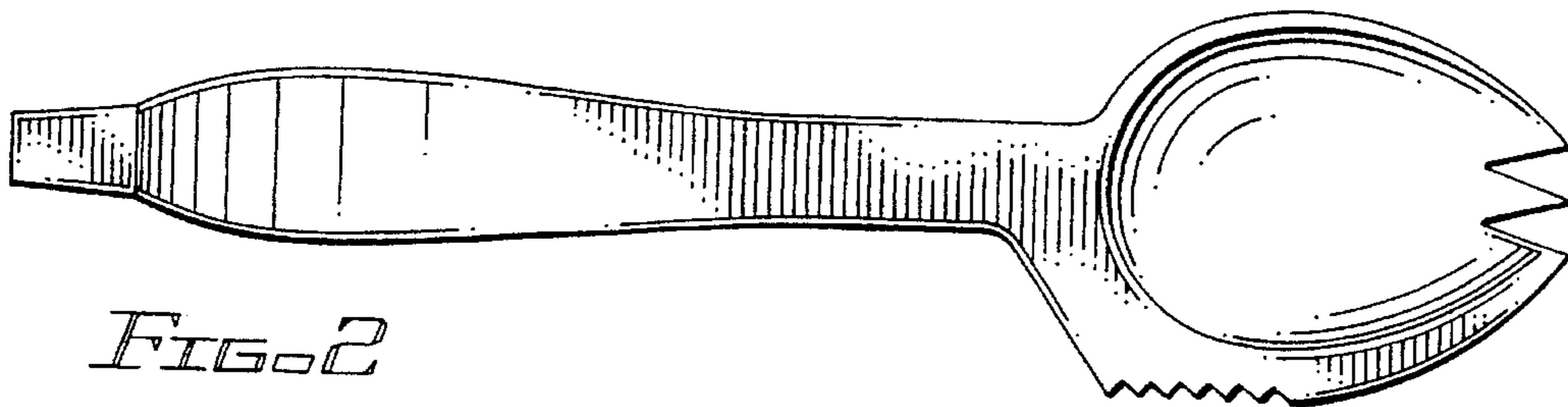


FIG. 2

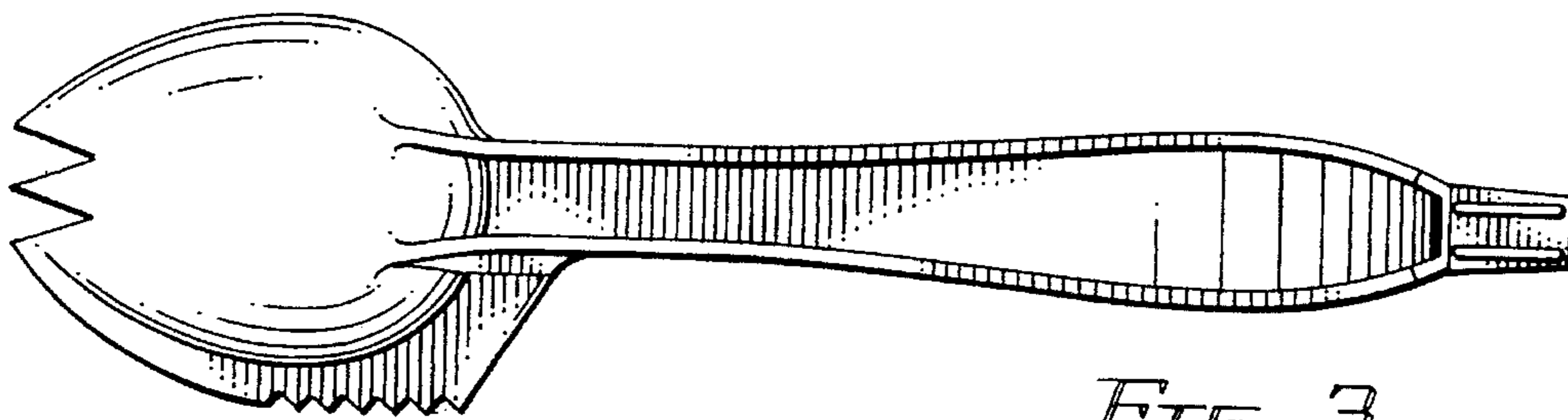


FIG. 3

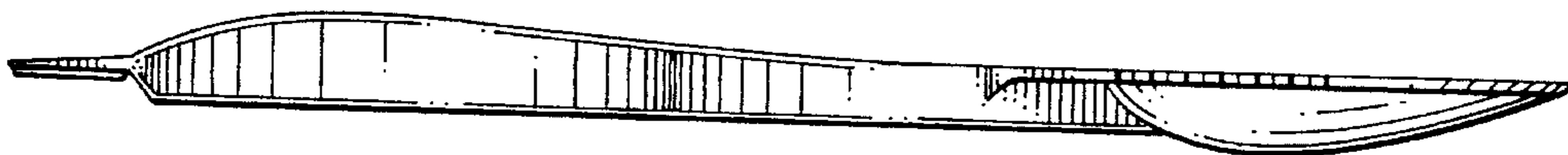


FIG. 4




FIG. 5