



US00D373467S

United States Patent [19]

Chipman

[11] **Patent Number: Des. 373,467**

[45] **Date of Patent: **Sep. 10, 1996**

[54] **UMBRELLA**

[75] **Inventor: Robert G. Chipman, Austin, Tex.**

[73] **Assignee: Landscape Forms, Inc., Kalamazoo, Mich.**

[**] **Term: 14 Years**

[21] **Appl. No.: 42,821**

[22] **Filed: Aug. 18, 1995**

[52] **U.S. Cl. D3/5; 135/33.2**

[58] **Field of Search D3/3, 12, 5, 6, D3/17, 14, 13, 10, 15; 135/25.4, 19.5, 24, 20.3, 23, 31, 33.5, 33.2, 20.1, 21, 30, 48, 16, 33, 44**

[56] **References Cited**

U.S. PATENT DOCUMENTS

- 60,697 12/1866 Walker 135/33.2
- D. 151,655 11/1948 Preaus D3/5
- D. 311,639 10/1990 Ibanez D3/5

- D. 336,982 7/1993 Johnson et al. D3/5
- 1,397,789 11/1921 Stonestreet 135/33.2
- 1,826,063 10/1931 Frenck 135/33.2

FOREIGN PATENT DOCUMENTS

- 093001733 2/1993 WIPO 135/16

Primary Examiner—Louis S. Zarfaz
Assistant Examiner—Frank Martinez
Attorney, Agent, or Firm—Heslin & Rothenberg, P.C.

[57] **CLAIM**

The ornamental design for an umbrella, as shown and described.

DESCRIPTION

FIG. 1 is an isometric view of an umbrella showing my new design;
FIG. 2 is a top plan view thereof;
FIG. 3 is a side elevational view thereof, the front, back and all side elevational views being identical thereto; and,
FIG. 4 is a bottom plan view thereof.

1 Claim, 4 Drawing Sheets

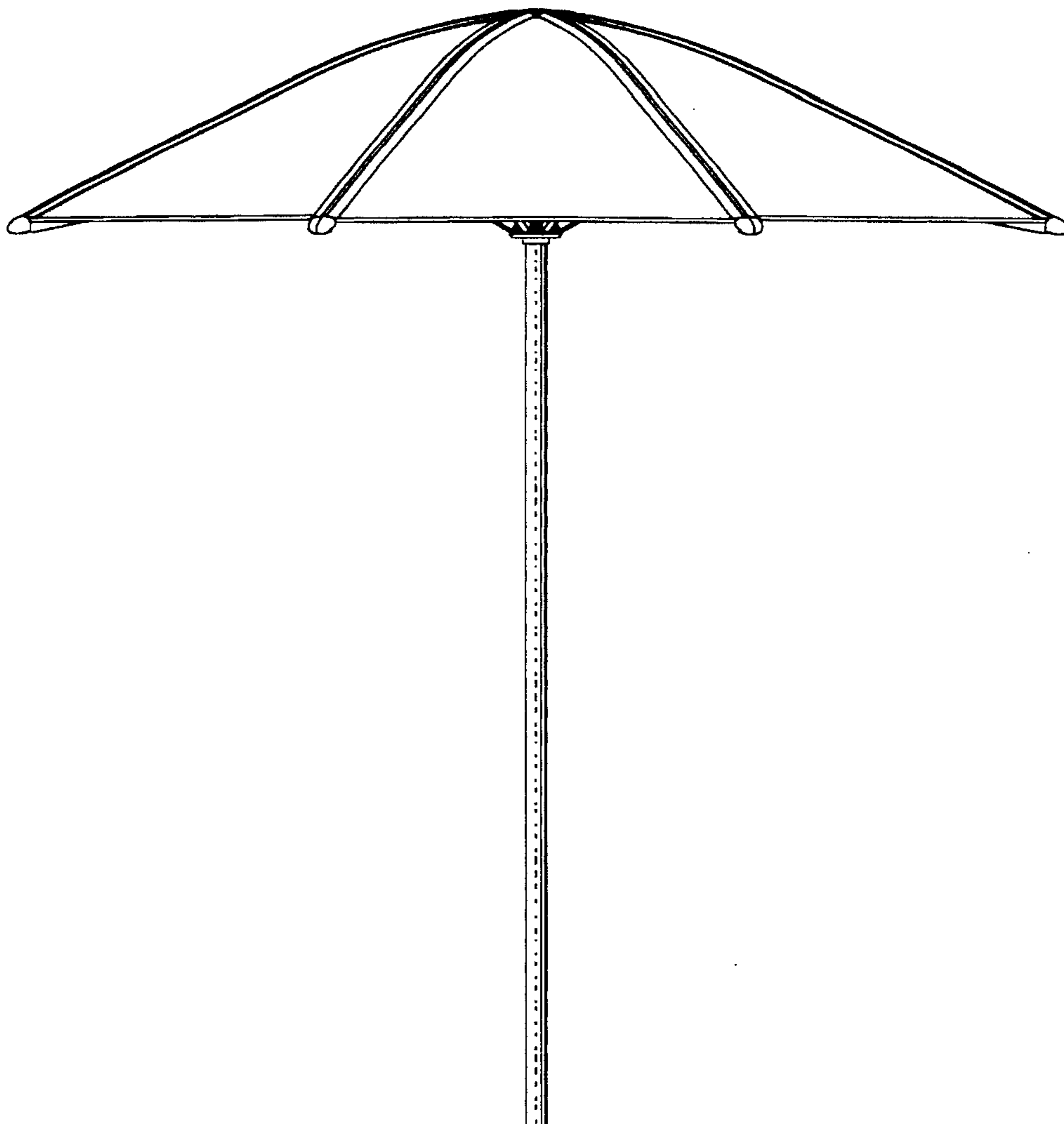




fig. 1

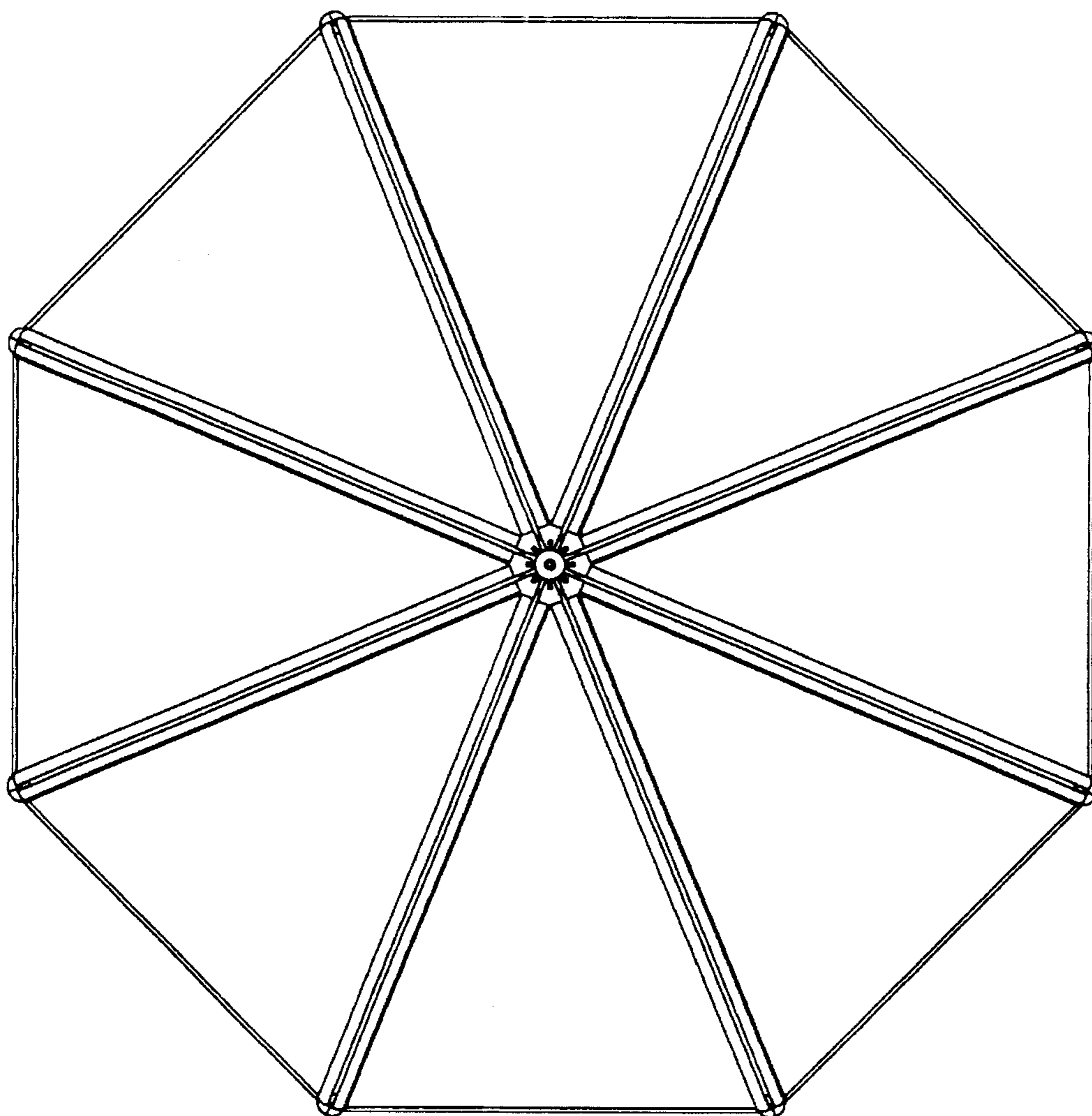


fig. 2



fig. 3

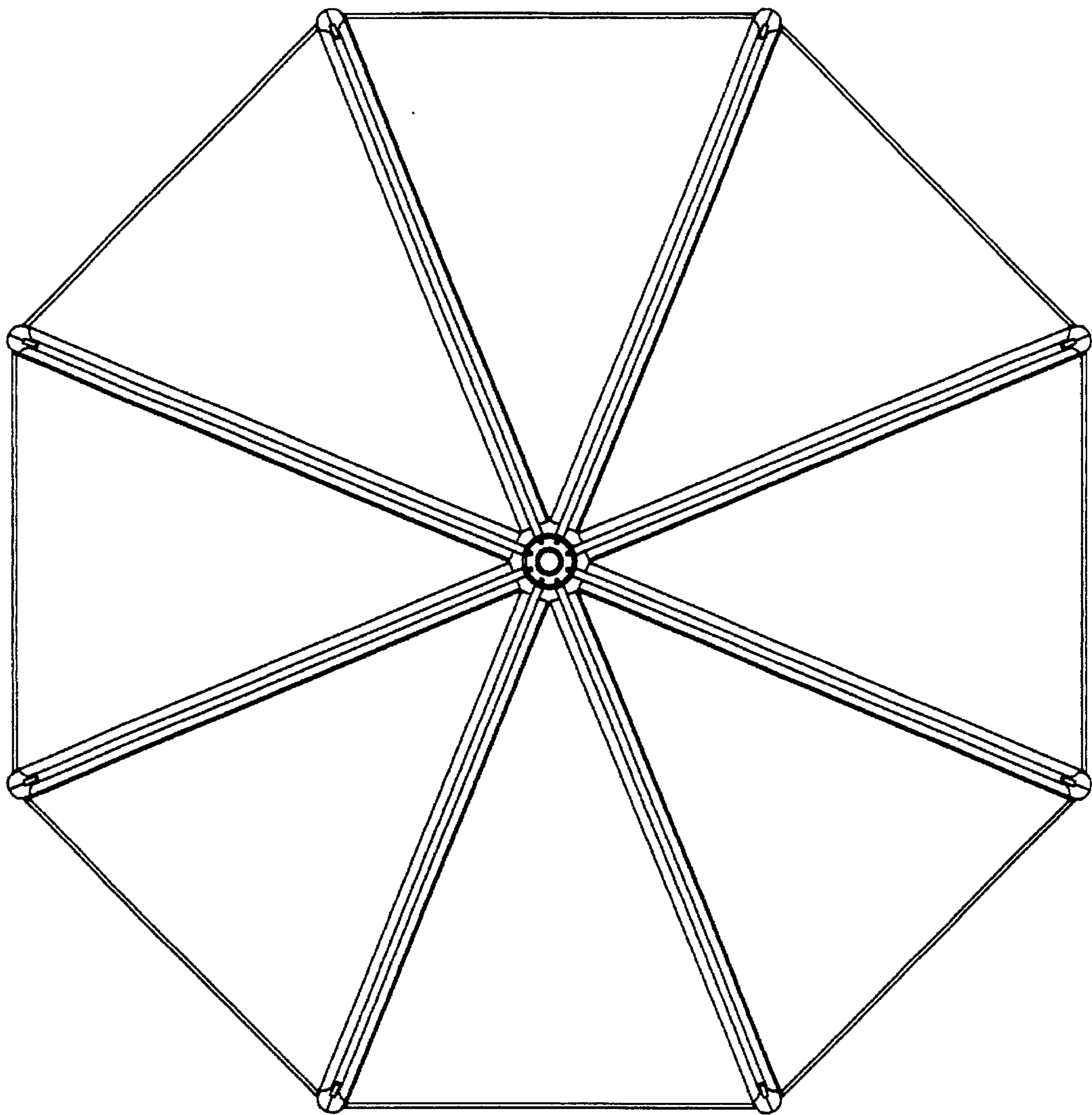


fig. 4