



US00D365493S

United States Patent [19]
Lundberg

[11] **Patent Number: Des. 365,493**

[45] **Date of Patent: **Dec. 26, 1995**

[54] **CAKE PAN**

[75] Inventor: **Daniel C. Lundberg**, Coon Rapids,
Minn.

[73] Assignee: **The Pillsbury Company**, Minneapolis,
Minn.

[**] Term: **14 Years**

[21] Appl. No.: **23,730**

[22] Filed: **May 31, 1994**

D. 32,386	3/1900	Rutherford	D7/354
D. 33,960	1/1901	Hanson et al.	D7/354
D. 167,538	8/1952	Peters	D1/199
D. 186,291	10/1959	Robinson	D9/425

Primary Examiner—Alan P. Douglas
Assistant Examiner—Caron D. Veynar
Attorney, Agent, or Firm—Oppenheimer Wolff & Donnelly

[57] **CLAIM**

An ornamental design for a cake pan, as shown and described.

Related U.S. Application Data

[62] Division of Ser. No. 805,781, Dec. 9, 1991, Pat. No. Des. 347,308.

[52] U.S. Cl. **D7/354; D7/672**

[58] Field of Search **D7/354, 672, 500, D7/357, 359; D1/127, 129, 199; D9/425, 424; 99/426, 425, 324, 325**

DESCRIPTION

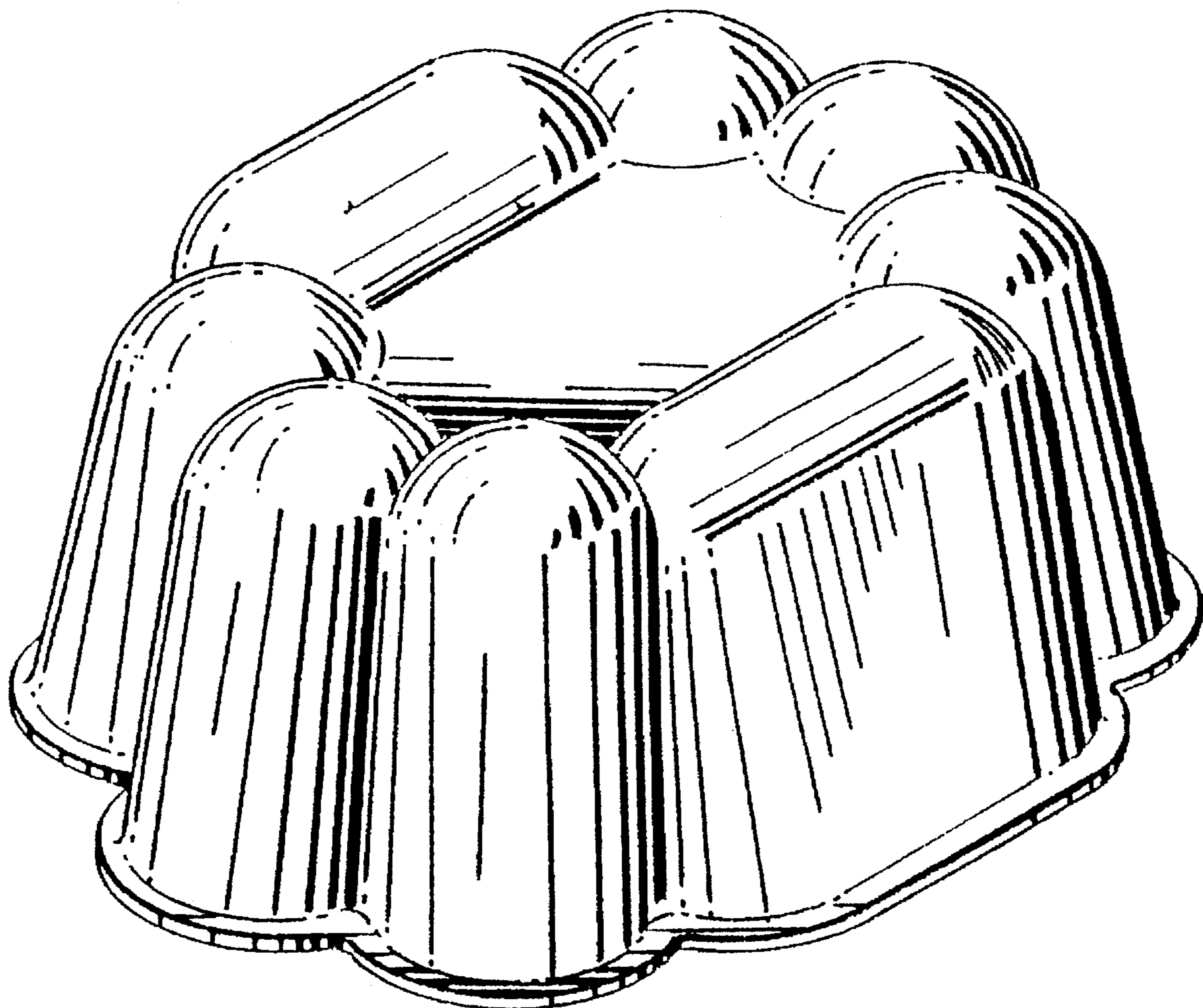
FIG. 1 is a perspective view of the cake pan of my invention; FIG. 2 is a top view thereof; FIG. 3 is a bottom view thereof; FIG. 4 is an elevational view of one side thereof, the opposite side being identical thereto; and, FIG. 5 is an elevational view of an end thereof, the opposite side being identical thereto.

[56] **References Cited**

U.S. PATENT DOCUMENTS

D. 5,030 6/1871 Ketcham D7/359

1 Claim, 2 Drawing Sheets






Fig. 1




Fig. 2

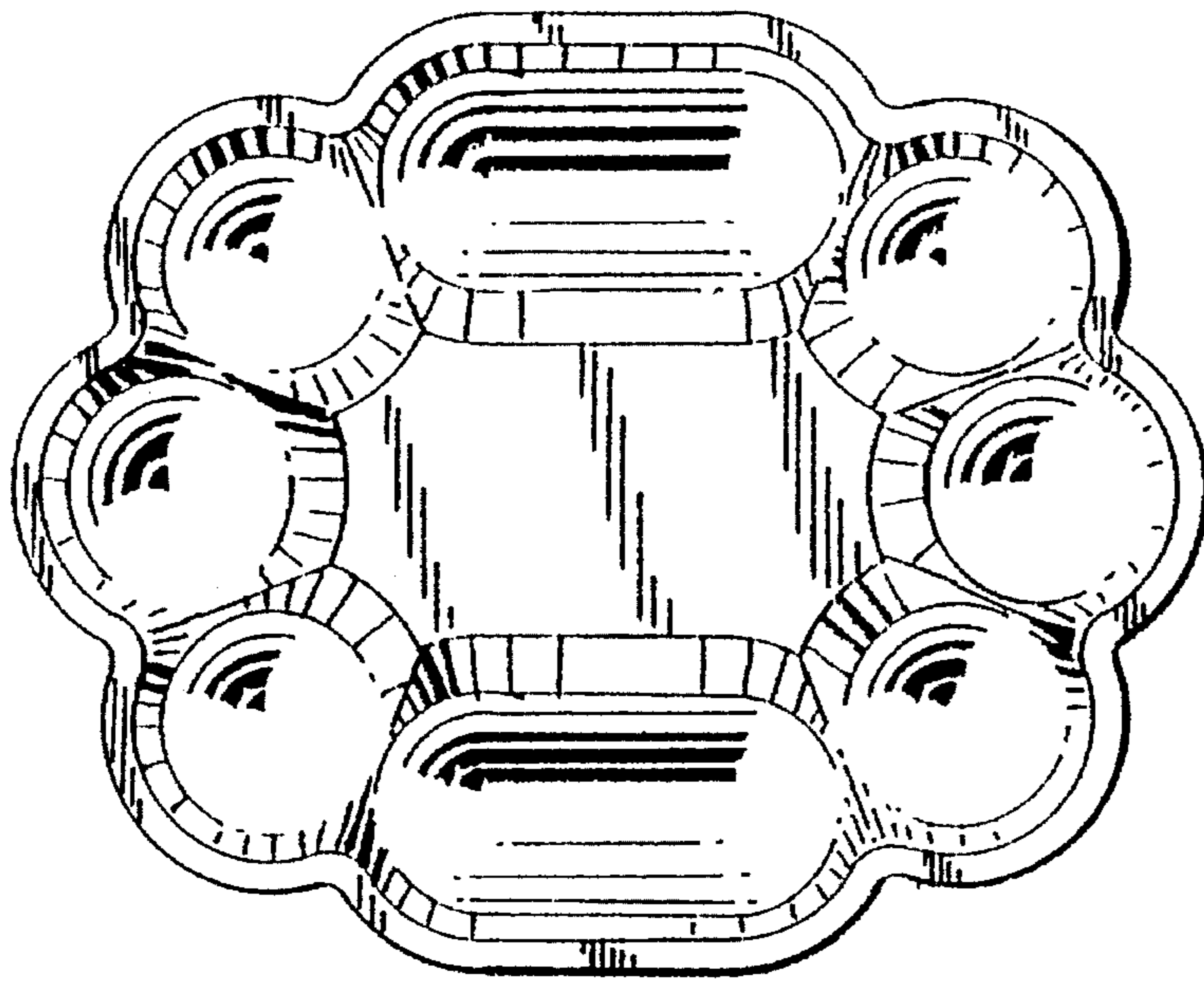


Fig. 3

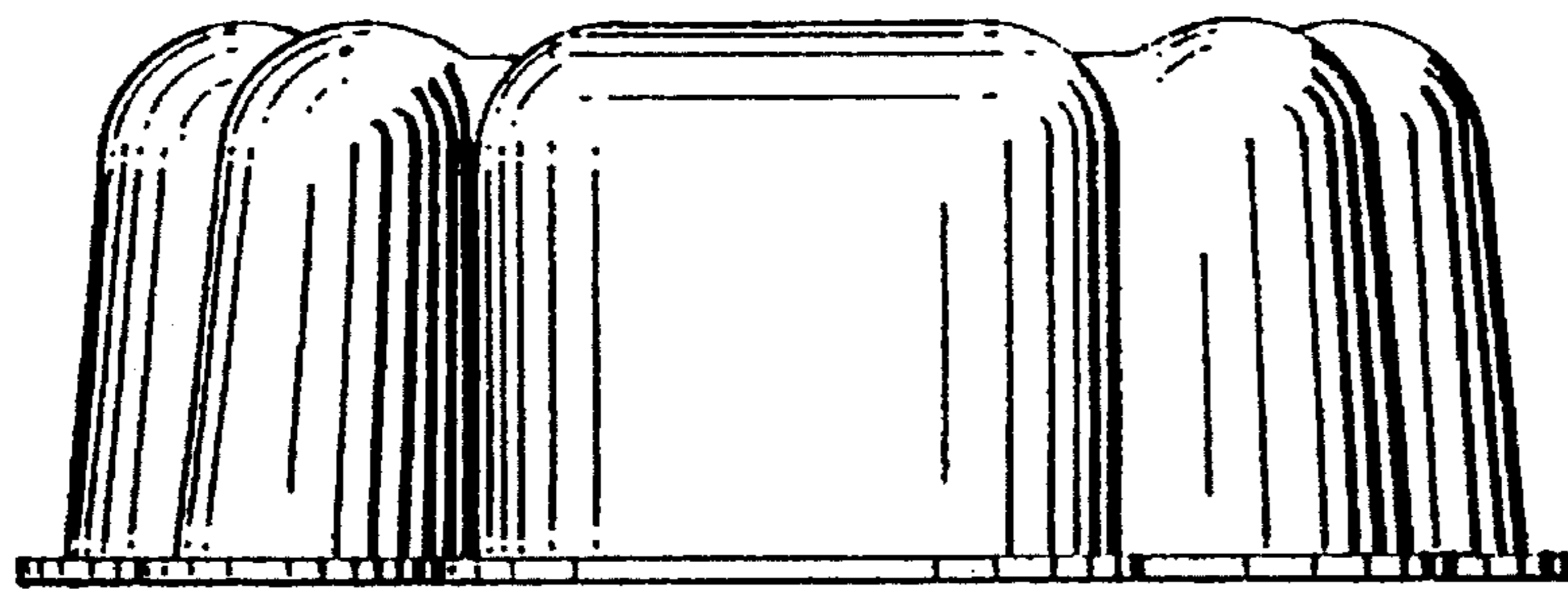


Fig. 4




Fig. 5