



US00D360484S

United States Patent [19]

[11] Patent Number: **Des. 360,484**

Estabaya

[45] Date of Patent: **** Jul. 18, 1995**

[54] **COMBINED LIGHTER AND CIGARETTE CASE**

[56] **References Cited**

U.S. PATENT DOCUMENTS

[76] Inventor: **Romeo B. Estabaya**, 1042 Ehoeho Ave. #224, Wahiawa, Hi. 96786-1241

D. 167,506	8/1952	Eckenboy	D27/175
D. 181,960	1/1958	Donkin	D3/230
D. 207,373	4/1967	Rudnikoff et al.	D27/189
D. 349,645	8/1994	Van Loo	D9/418 X
4,956,895	9/1990	Hayasaka	224/252 X

[**] Term: **14 Years**

Primary Examiner—Louis S. Zarfaz
Assistant Examiner—Monica A. Hannon

[21] Appl. No.: **21,893**

[57] CLAIM

[22] Filed: **Apr. 25, 1994**

The ornamental design for a combined lighter and cigarette case, as shown and described.

[52] U.S. Cl. **D27/187; D27/186; D27/175**

DESCRIPTION

[58] **Field of Search** D27/186, 188, 187, 189, D27/192, 193, 194, 195, 175, 172, 174, 176, 177, 178, 179, 180, 183; 131/173, 194, 270, 329, 336, 360, 361; D3/230, 299; 206/89, 232, 245, 248, 249, 250, 259, 260, 265, 268, 269, 273; 431/125, 129-152, 343; D8/373; D9/415, 418, 434, 436, 499; 224/252, 269

FIG. 1 is a front elevational view of the combined lighter and cigarette case showing my new design; FIG. 2 is a rear elevational view thereof; FIG. 3 is a left side elevational view thereof; FIG. 4 is a right side elevational view thereof; FIG. 5 is a top plan view thereof; and, FIG. 6 is a bottom plan view thereof.

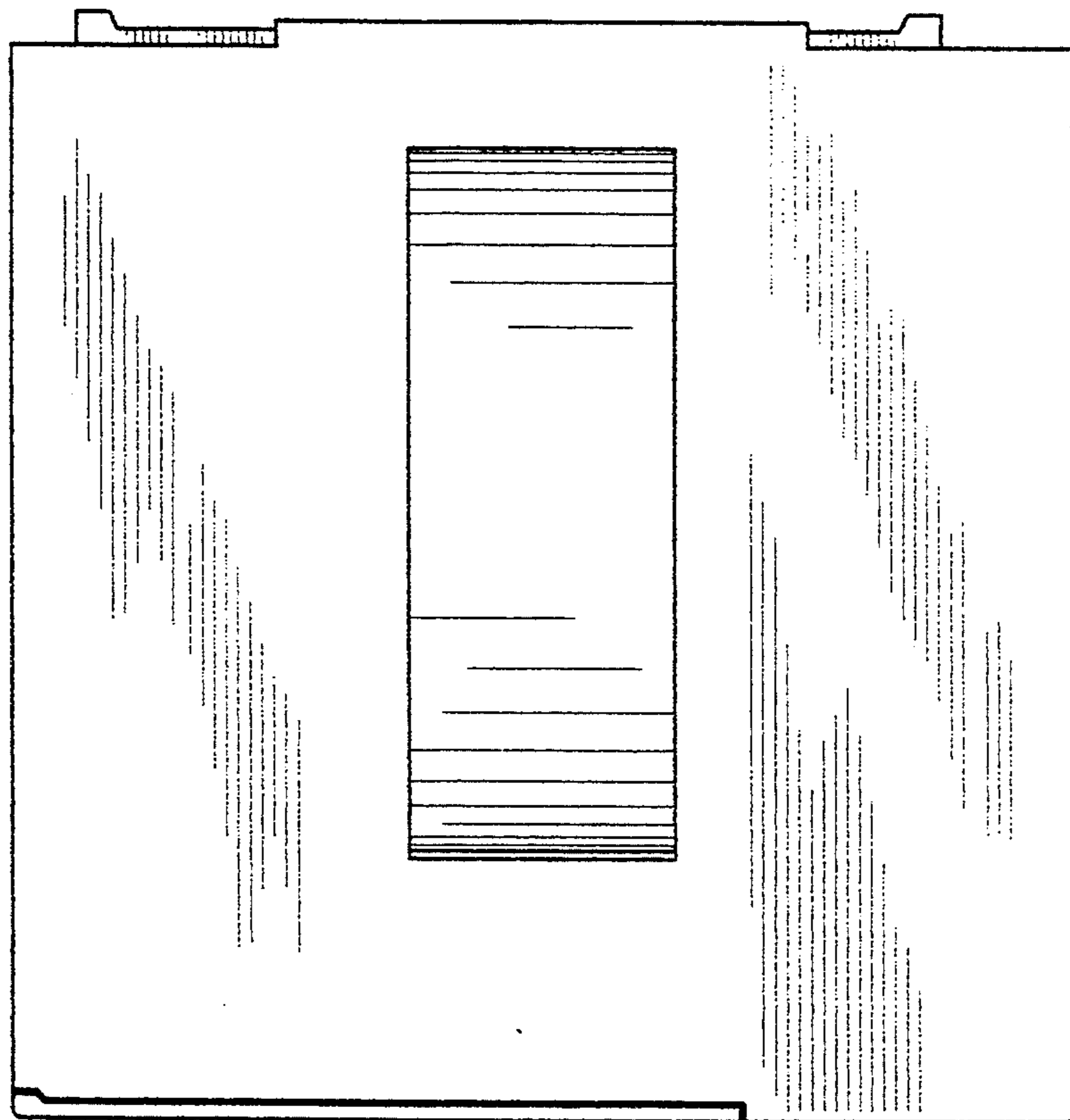


FIG. 1

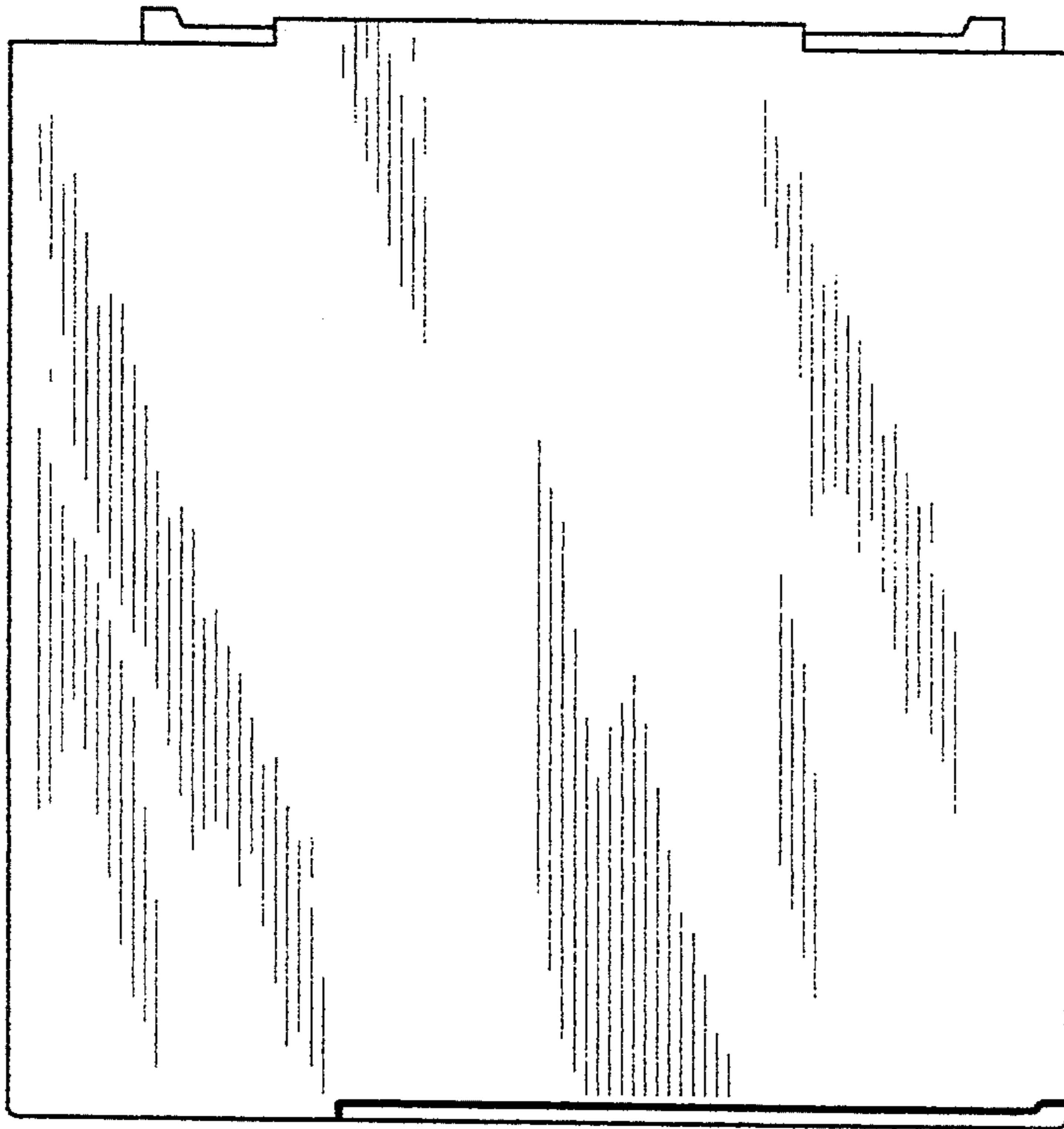


FIG. 2

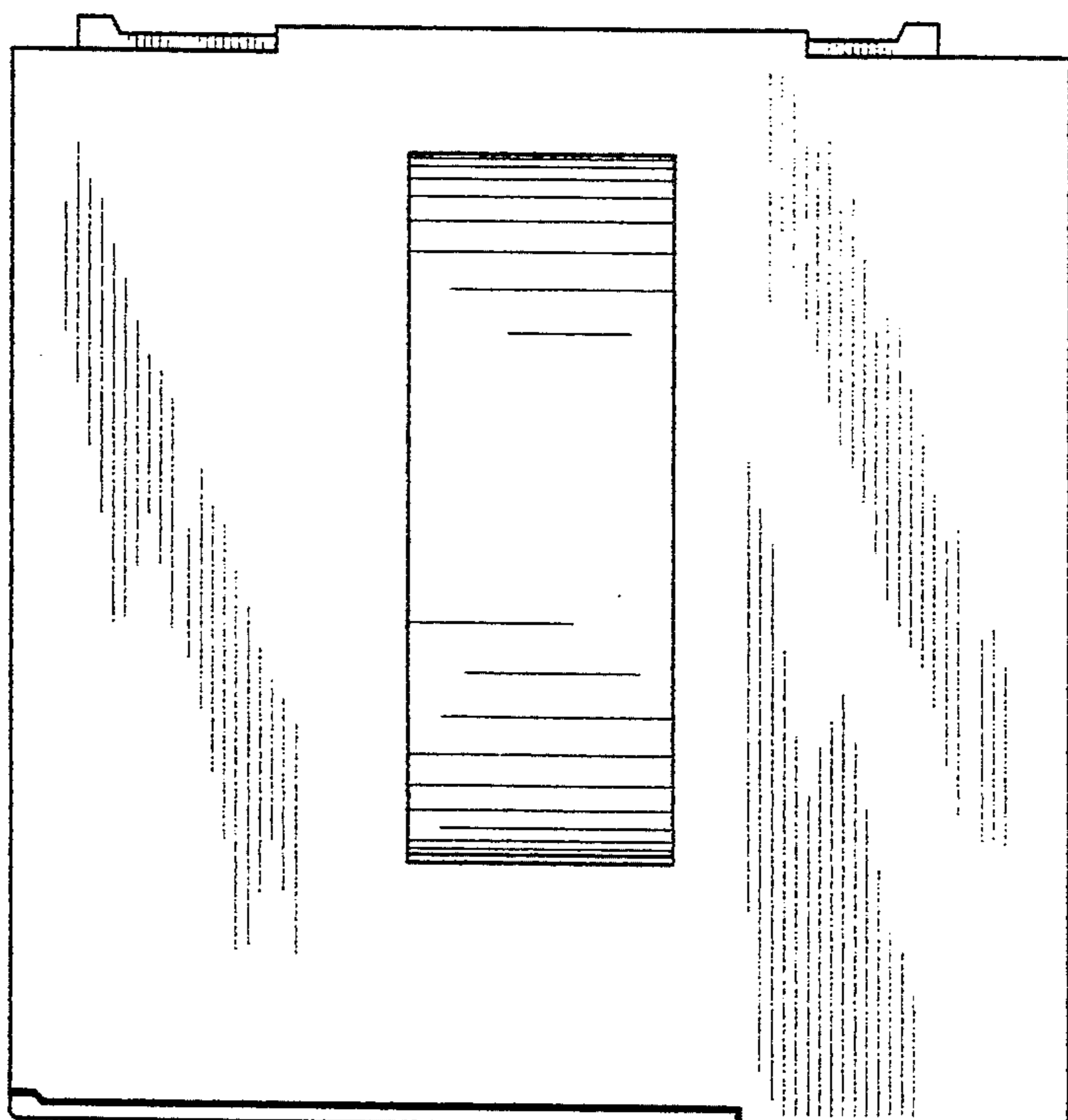


FIG. 3




FIG. 4




FIG. 5




FIG. 6

