



US00D357881S

United States Patent [19]

[11] Patent Number: **Des. 357,881**

Chinn et al.

[45] Date of Patent: **** May 2, 1995**

[54] **PORTABLE RAILROAD CROSSING SIGNAL**

[75] Inventors: **Bruce E. Chinn**, Jefferson City, Mo.;
Garry W. Viebrock, 948 Windsor,
Jefferson City, Mo. 65109

[73] Assignee: **Garry W. Viebrock**, Jefferson City,
Mo.

[**] Term: **14 Years**

[21] Appl. No.: **11,782**

[22] Filed: **Aug. 16, 1993**

[52] U.S. Cl. **D10/114**

[58] Field of Search D10/109, 111, 114, 115,
D10/121; D20/10, 41; 116/63 R, 63 P; 40/1,
584, 606, 607, 608, 610, 611, 612

[56] **References Cited**

U.S. PATENT DOCUMENTS

1,463,217 7/1923 Kristofek 40/607

1,903,482	4/1933	Senseney, Jr.	D10/114
1,952,250	3/1934	Hallowell et al.	40/606
2,167,564	7/1939	Fonda	40/606
2,607,835	8/1952	Bonar	D10/114
3,908,947	9/1975	Bledsoe, Jr.	40/606
4,134,222	1/1979	Orsos	40/606
4,777,750	10/1988	Garfinkle	40/606

Primary Examiner—Susan J. Lucas
Assistant Examiner—Marcus Jackson
Attorney, Agent, or Firm—Richard J. Grundstrom

[57] **CLAIM**

The design for a portable railroad crossing signal, as shown and described.

DESCRIPTION

FIG. 1 is a front view of a portable railroad crossing signal showing my new design; FIG. 2 is a side view thereof, with the opposite side being a mirror image; and, FIG. 3 is a rear view thereof.

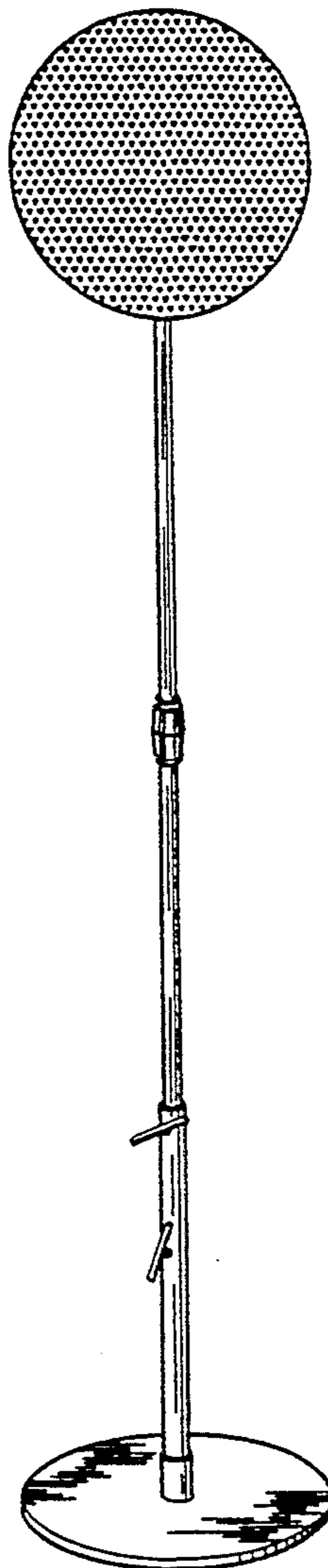


FIG. 1

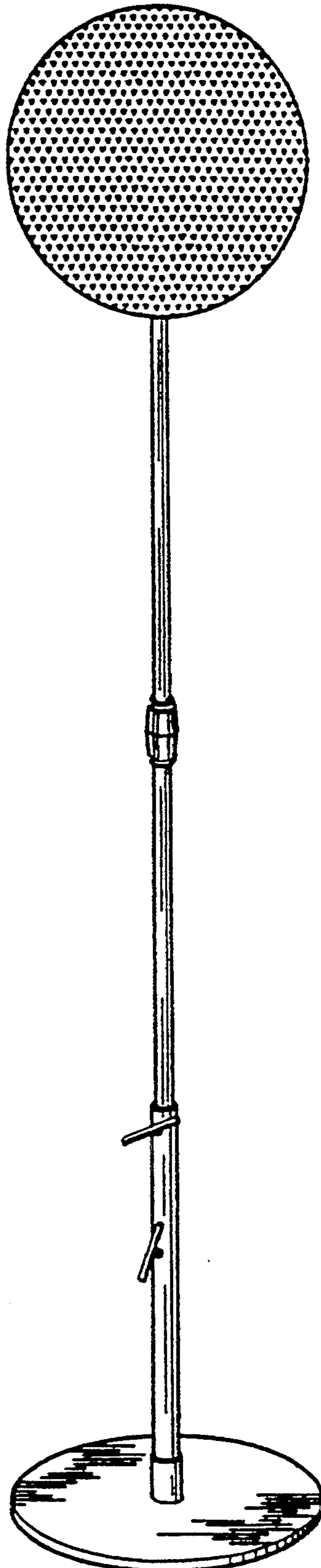


FIG. 2

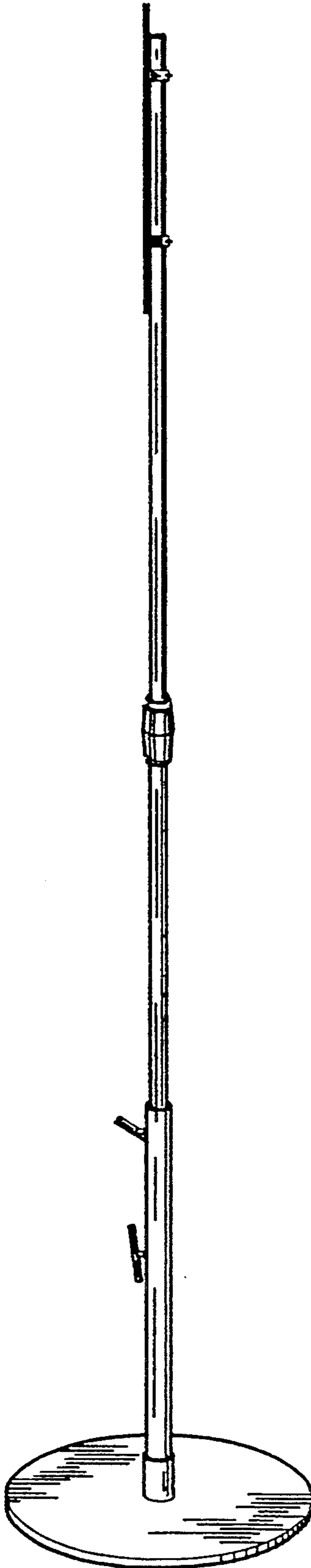


FIG. 3

