



US00D356696S

United States Patent [19]

[11] Patent Number: **Des. 356,696**

Arthur, Jr.

[45] Date of Patent: **** Mar. 28, 1995**

[54] CHAIR

D. 338,346 8/1993 Tihany D6/370
D. 341,262 11/1993 Berlic D6/370

[75] Inventor: **James R. Arthur, Jr.**, Monarch Beach, Calif.

Primary Examiner—Alan P. Douglas
Assistant Examiner—Gary D. Watson
Attorney, Agent, or Firm—Pollock, Vande Sande & Priddy

[73] Assignee: **Del Mar Designs, Inc.**, Anaheim, Calif.

[**] Term: **14 Years**

[57] **CLAIM**

[21] Appl. No.: **10,878**

The ornamental design for a chair, as shown and described.

[22] Filed: **Jul. 21, 1993**

[52] U.S. Cl. **D6/376; D6/380**

DESCRIPTION

[58] Field of Search **D6/334, 370, 374, 376, D6/379, 380, 500, 501, 502; 297/446**

FIG. 1 is a side view of the preferred embodiment of the new design;

[56] **References Cited**

FIG. 2 is a bottom view of the embodiment of FIG. 1;

U.S. PATENT DOCUMENTS


- D. 184,238 1/1959 Nelson et al. D6/380
- D. 195,256 5/1963 Andersen et al. D6/374
- D. 205,658 9/1966 Muller D6/374

FIG. 3 is a back view of the embodiment of FIG. 1;

FIG. 4 is a perspective view of the embodiment of FIG. 1;

FIG. 5 is a front view of the embodiment of FIG. 1; and,

FIG. 6 is a top view of the embodiment of FIG. 1.



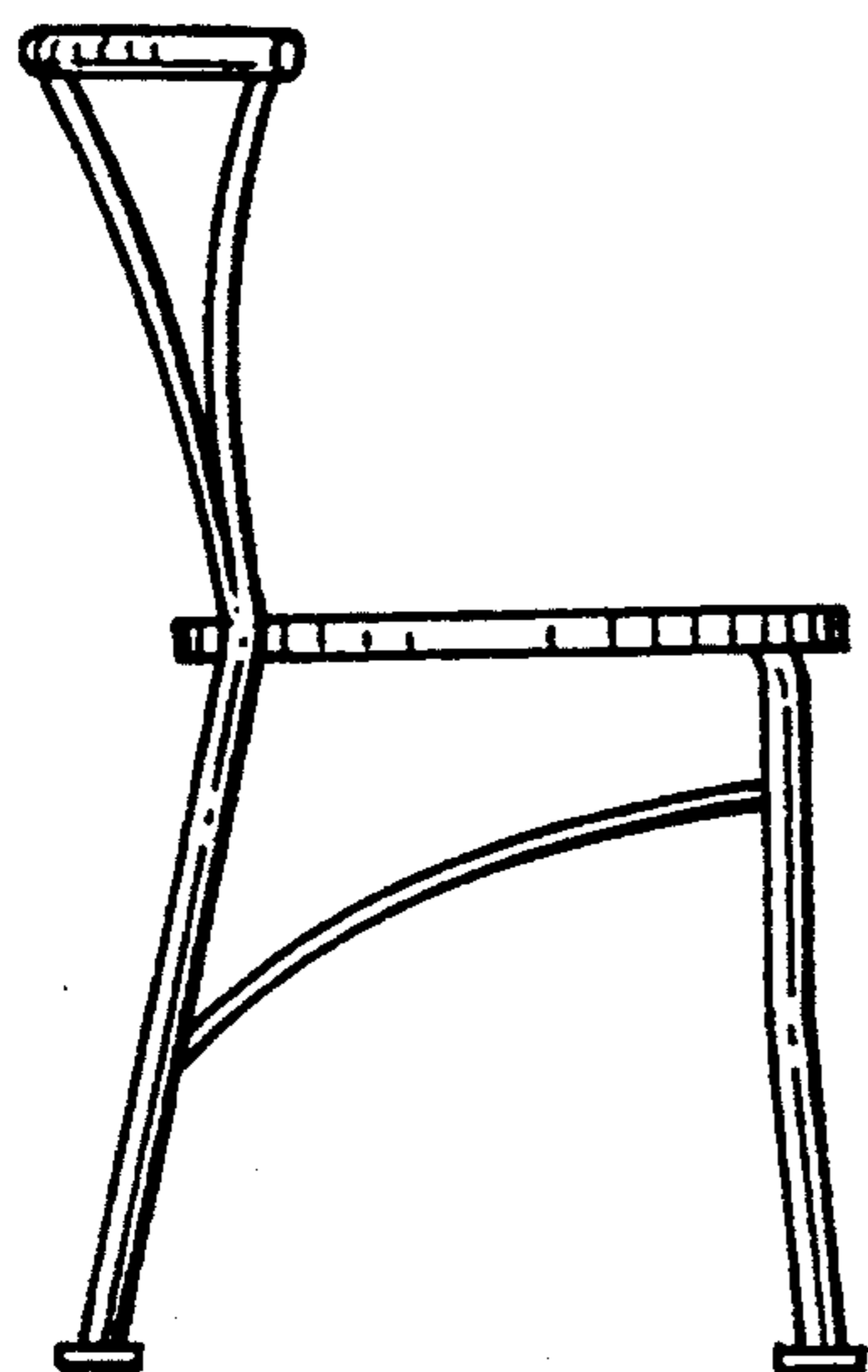


FIG. 1




FIG. 2

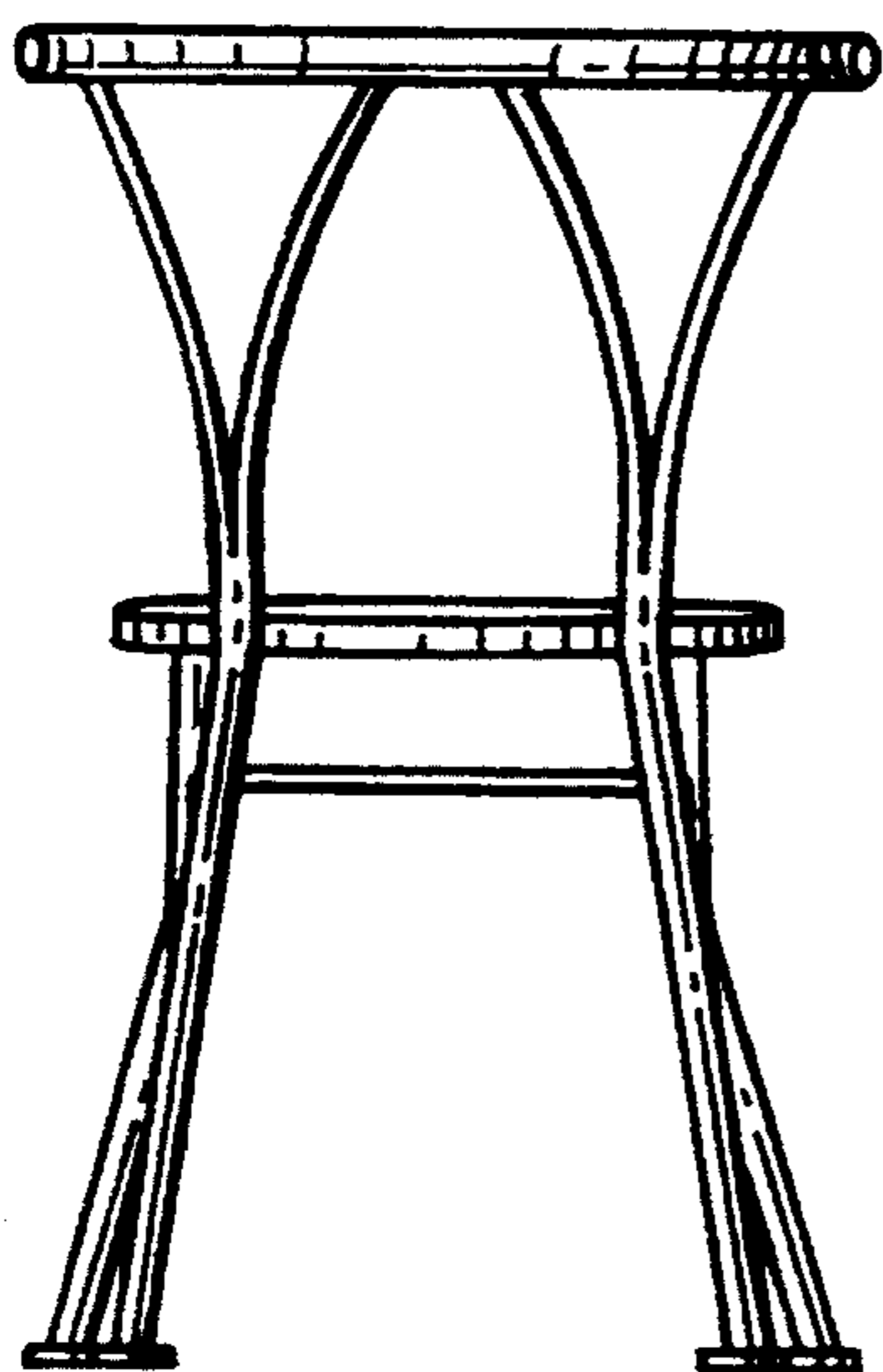


FIG. 3

FIG. 4




FIG. 5

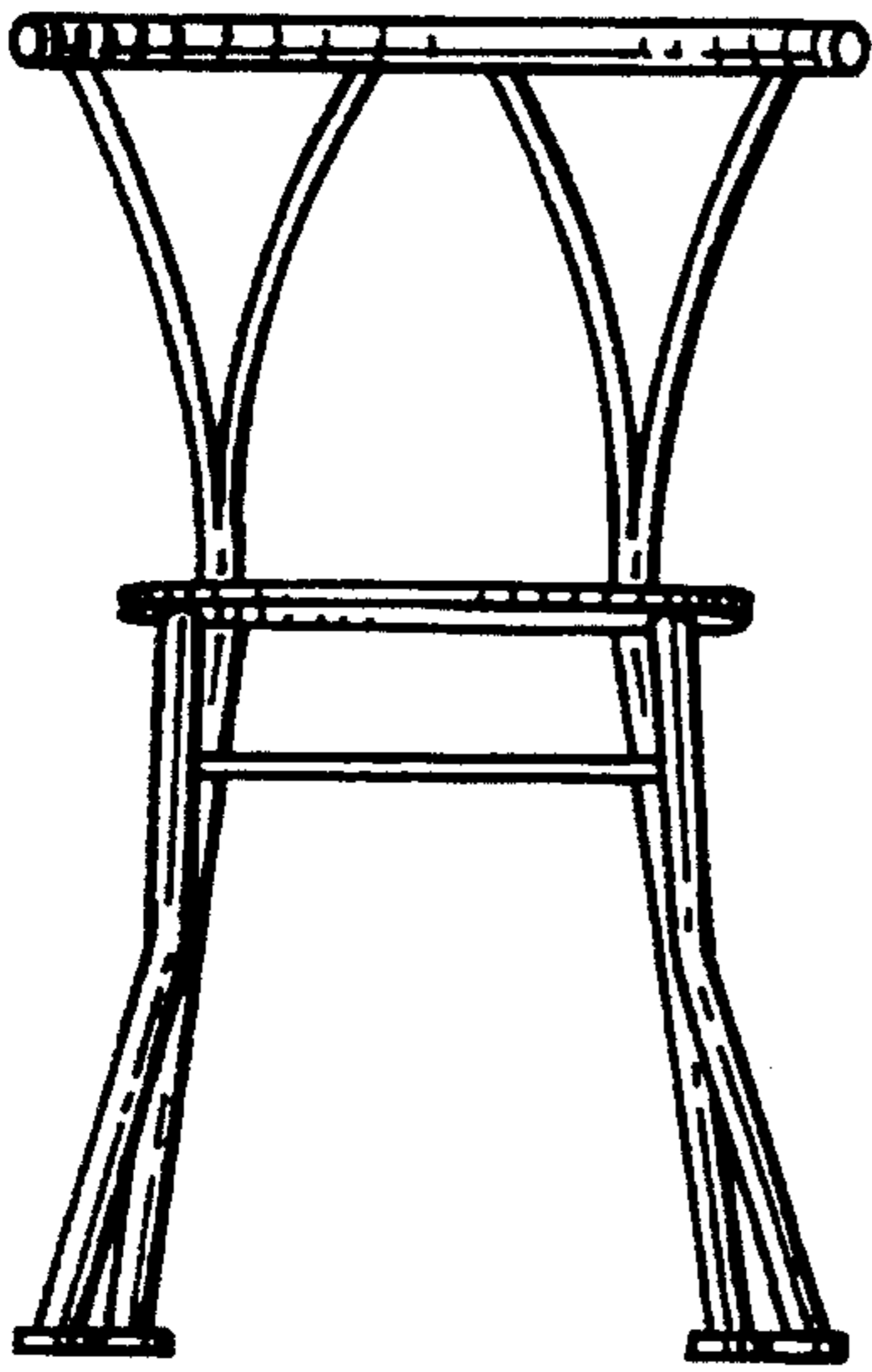


FIG. 6

