



US00D353938S

United States Patent [19]

Lucas, Jr.

[11] Patent Number: **Des. 353,938**

[45] Date of Patent: **** Jan. 3, 1995**

[54] **ATHLETIC SLIDING SOCK**

[76] Inventor: **Michael S. Lucas, Jr.**, 96 Valley View Rd., Milford, Conn. 06460

[**] Term: **14 Years**

[21] Appl. No.: **4,062**

[22] Filed: **Jan. 25, 1993**

[52] U.S. Cl. **D2/994; D2/980; D2/981**

[58] Field of Search **D2/979, 980, 983, 986, D2/902, 905, 981, 993, 994; 2/329, 59, 239-242, 22, 24, 61; 602/62, 63, 65**

[56] **References Cited**

U.S. PATENT DOCUMENTS

D. 76,748	10/1928	Haines, Jr. et al.	D2/985
D. 83,142	1/1931	Anke	D2/985
D. 159,652	8/1950	Lasar	D2/994
D. 173,696	12/1954	Fregeolle	D2/994
D. 277,333	1/1985	Abramowitz	D2/994
D. 283,557	4/1986	Houston	D2/994
D. 290,424	6/1987	Lindecker	D2/994

380,163	3/1988	Beatty	2/239 X
2,244,871	6/1941	Guinzburg	2/59
2,343,477	3/1944	Ross	D2/987 X
4,155,123	5/1979	Popper	2/239
4,228,549	10/1980	Rispoli	2/239

FOREIGN PATENT DOCUMENTS

2014841	9/1979	United Kingdom	2/240
---------	--------	----------------------	-------

Primary Examiner—Bernard Ansher

Assistant Examiner—C. Tuttle

Attorney, Agent, or Firm—Hugh E. Smith

[57] **CLAIM**

The ornamental design for a athletic sliding sock, as shown and described.

DESCRIPTION

FIG. 1 is a front elevational view of the athletic sliding sock showing my new design;
 FIG. 2 is a rear elevational view thereof;
 FIG. 3 is a left side elevational view thereof;
 FIG. 4 is a right side elevational view thereof;
 FIG. 5 is a top plan view thereof; and,
 FIG. 6 is a bottom plan view thereof.

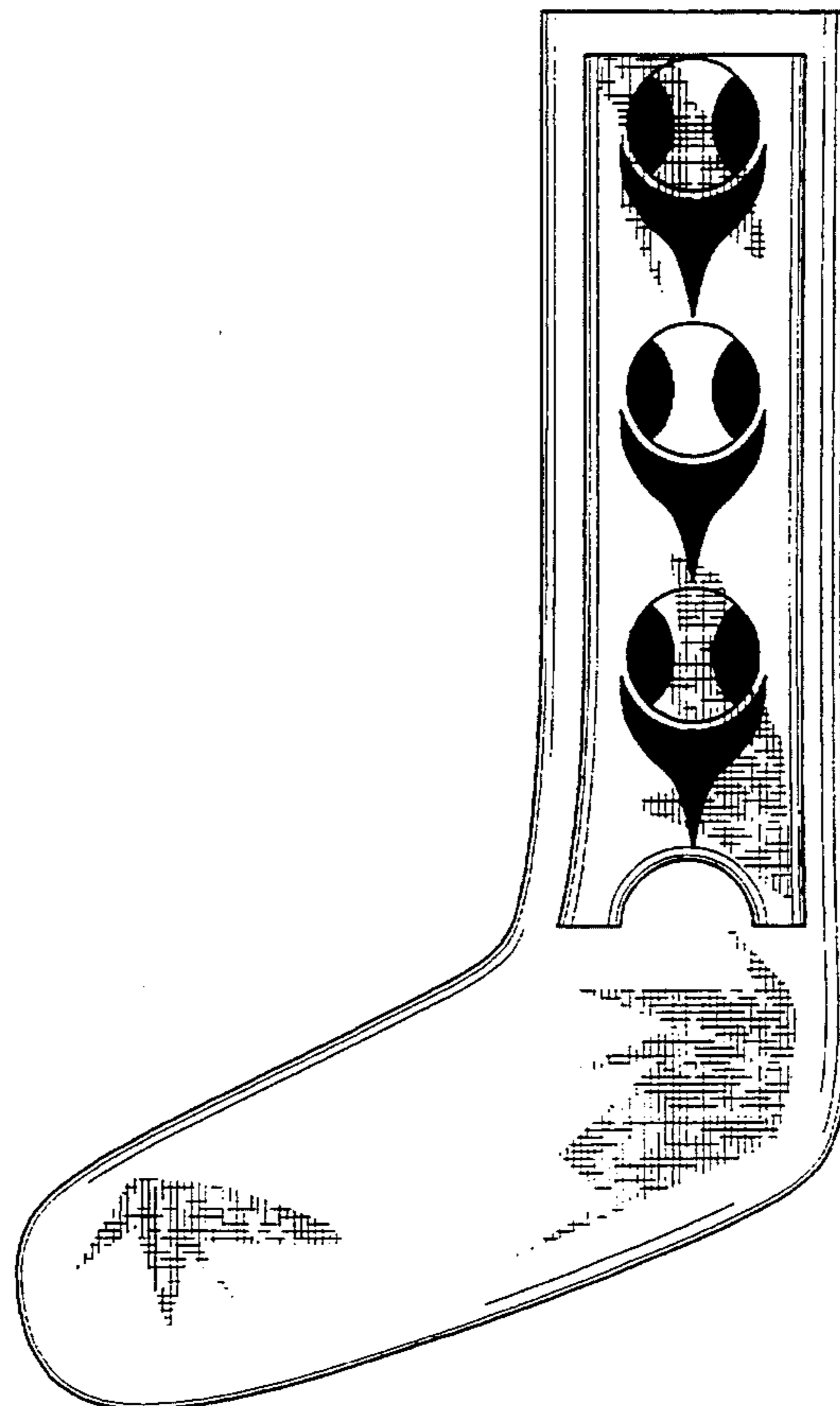


FIG. 1

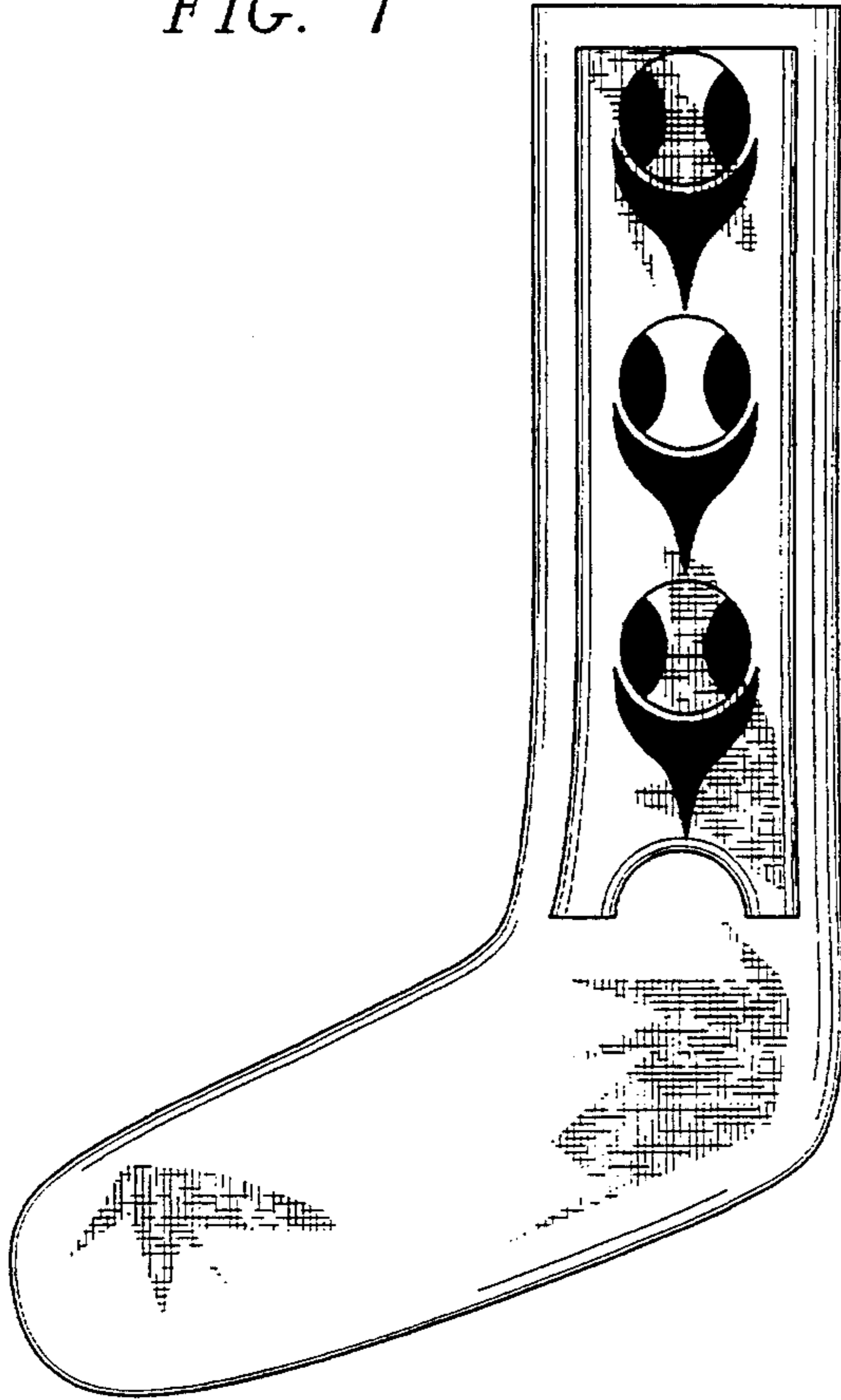


FIG. 2

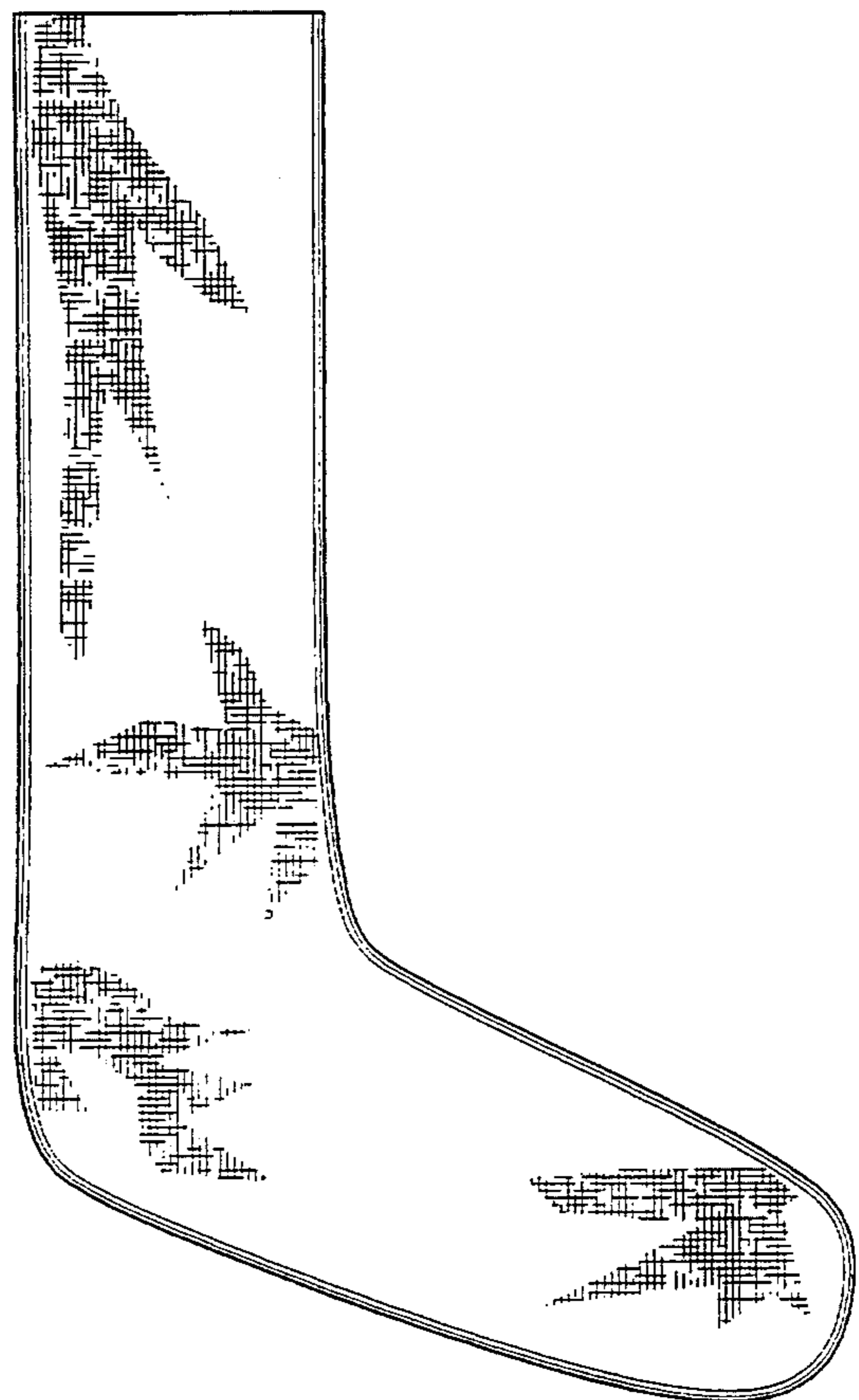


FIG. 3

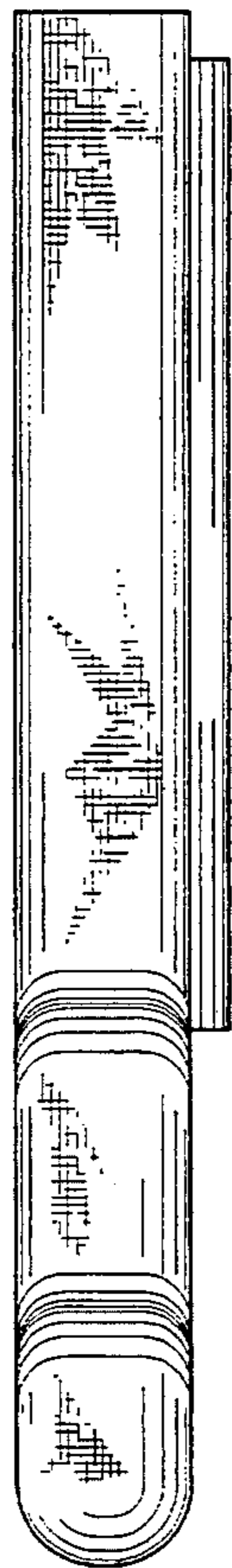


FIG. 4




FIG. 5

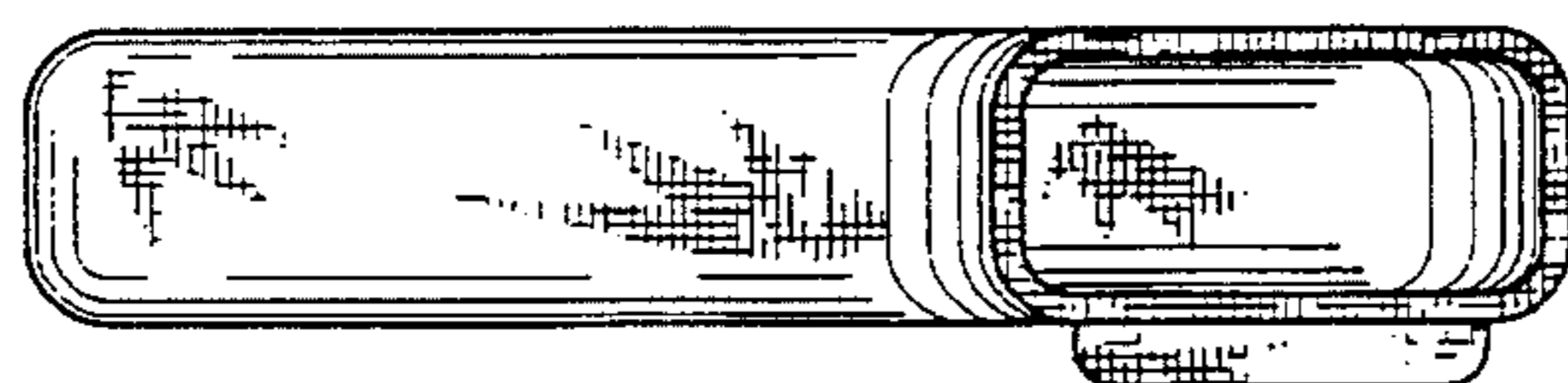


FIG. 6

