



US00D353316S

United States Patent [19]

[11] Patent Number: **Des. 353,316**

Schmidt et al.

[45] Date of Patent: **** Dec. 13, 1994**

[54] **COMBINED RULER AND LETTER OPENER**

3,009,248 11/1961 Tilly 30/DIG. 3
5,285,577 2/1994 Carney et al. 30/294

[75] Inventors: **G. Gerry Schmidt**, Newport Beach;
Robert B. Wenk, Huntington Beach,
both of Calif.

FOREIGN PATENT DOCUMENTS

59068 3/1947 Netherlands 30/294

[73] Assignee: **Pacific Handy Cutter, Inc.**, Costa
Mesa, Calif.

OTHER PUBLICATIONS

Handi-Line 1992 Brochure, p. 25.

[**] Term: **14 Years**

Primary Examiner—Melvin B. Feifer

Assistant Examiner—Adir Aronovich

Attorney, Agent, or Firm—Poms, Smith, Lande & Rose

[21] Appl. No.: **7,938**

[57] CLAIM

[22] Filed: **May 5, 1993**

[52] U.S. Cl. **D8/104**

[58] Field of Search D8/98, 102, 103, 104;
30/294, DIG. 3, 2, 314, 315-317; D10/70, 71,
72, 74

The ornamental design for a combined ruler and letter opener, as shown.

DESCRIPTION

[56] References Cited

U.S. PATENT DOCUMENTS

D. 261,612 11/1981 Henkels D8/104
D. 294,797 3/1988 Itoh D8/98
D. 306,394 3/1990 Koenig D8/102
D. 329,584 9/1992 Shevin et al. D8/102

FIG. 1 is a top plan view of a combined ruler and letter opener showing our new design;

FIG. 2 is a rear elevational view thereof;

FIG. 3 is a front elevational view thereof;

FIG. 4 is a right side elevational view thereof;

FIG. 5 is a left side elevational view thereof; and,

FIG. 6 is a bottom plan view thereof.

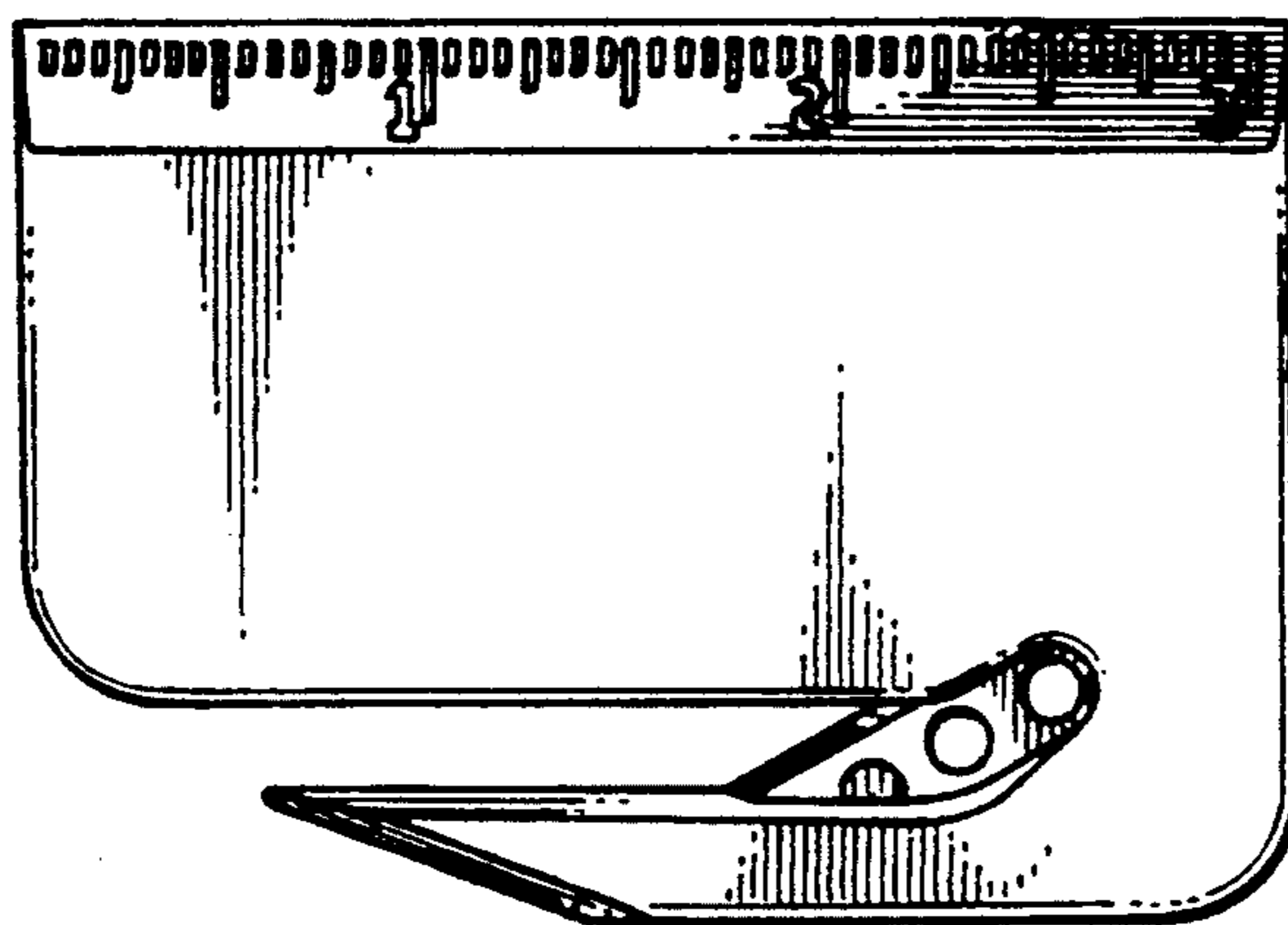


Fig. 2.



Fig. 5.



Fig. 1.

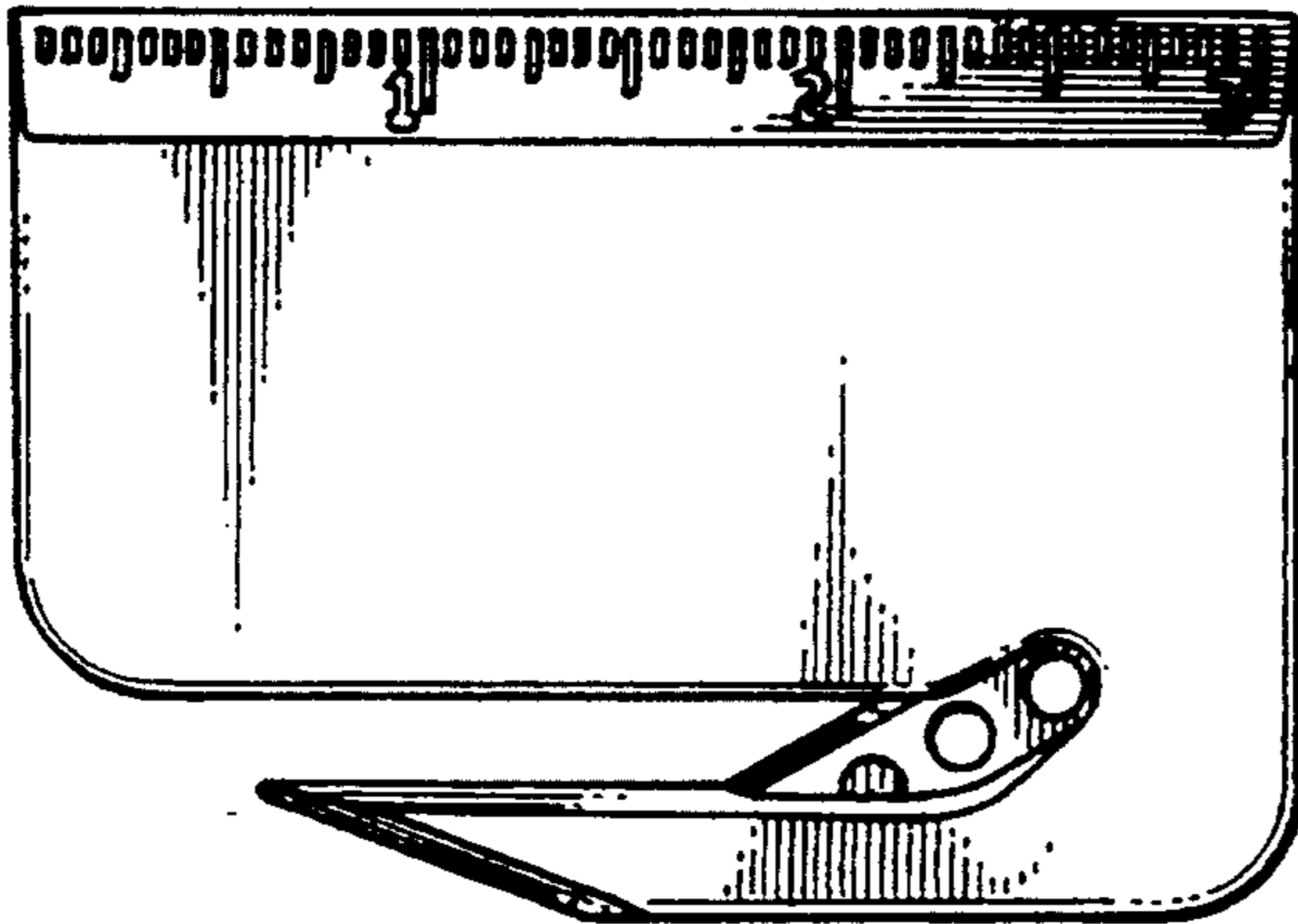


Fig. 4.



Fig. 6.

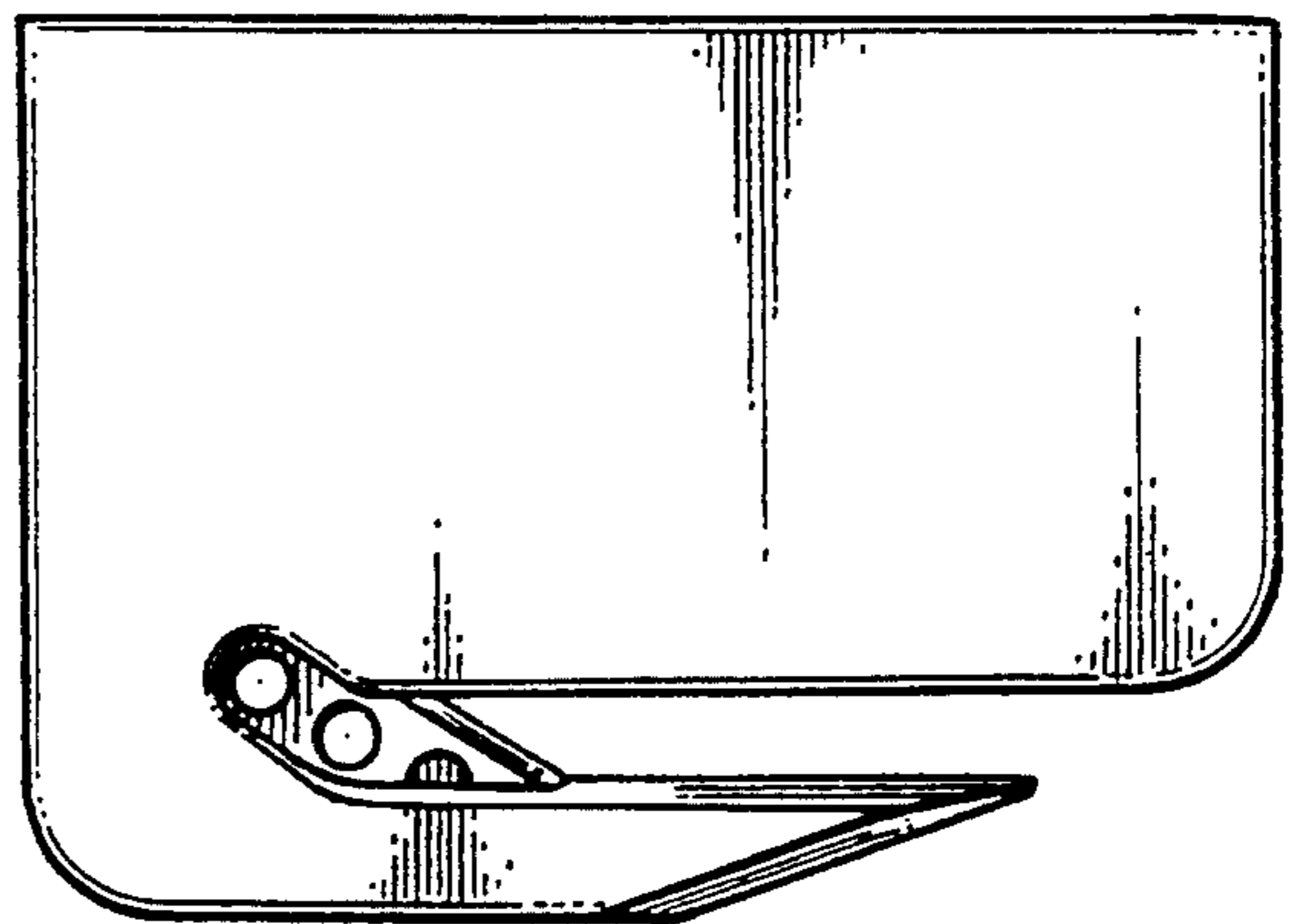


Fig. 3.

